
MINNESOTA HEALTHY HOMES

Strategic Plan









Protecting, maintaining and improving the health of all Minnesotans

November 15, 2012

"A house is a home when it shelters the body and comforts the soul."

I am happy to present the *Minnesota Healthy Homes Strategic Plan* (HH Plan), which represents the culmination of a year of planning, collaborating and assessing with many different partners who are interested in promoting healthy homes for all Minnesotans. The HH Plan outlines goals and objectives that will promote wellness, reduce long-term health care costs, and increase social capital by improving the home environment. Having a healthy home is the foundation on which a citizen of Minnesota can build a healthy, productive life.

To effectively address health and housing issues will require collaboration across a wide range of partners and programs. Therefore the HH Plan was authored by MDH, the Sustainable Resources Center, and the National Center for Healthy Housing. Goals and objectives were developed in close collaboration with the newly formed Alliance for Healthy Homes and Communities (Alliance). The Alliance is a partnership of Minnesota organizations that provide affordable, green, and healthy homes and communities to all. Partnerships formed through the Alliance will help support state and local efforts to create healthier homes and communities into the future.

All Minnesotans should have the opportunity to make choices that allow them to have a safe and secure place to call home and live a long, healthy life, regardless of their income, education, or ethnic background. Everyone wants good health in order to be productive at work and to succeed in school, and to have affordable medical and housing costs. To make this opportunity a choice for all Minnesotans, we all have to do our part in creating and maintaining healthy homes and communities.

As Sir Winton Churchill said, "We shape our dwellings, and afterwards our dwellings shape us." Having a healthy home is a critical aspect of protecting, maintaining and improving the health of all Minnesotans. We look forward to working with public health, housing, advocacy, and many other partners to implement the goals and objectives presented in this HH Plan.

Sincerely,

Edward P. Ehlinger, M.D., M.S.P.H.

Commissioner P.O. Box 64975

St. Paul, MN 55164-0975

Table of Contents

Section	Title	Page
	List of Acronyms	i
	Executive Summary	ii
1	Introduction	1
2	Why Do Healthy Homes Matter?	3
3	Housing and Health in Minnesota: An Overview of Existing Conditions	7
4	Planning Process	11
5	Community Assets for Healthy Homes and Communities	13
6	Mission, Goals, and Strategies	17
7	Evaluation	47
8	Sustainability Plan	49
	References	51
	Appendix A: Minnesota Health Homes Snapshot	55

List of Acronyms

AHS American Housing Survey

AHH&C Alliance for Healthy Homes and Communities

CAP Community Action Programs

CDC Centers for Disease Control and Prevention

CHW Community Health Worker

COPD Chronic obstructive pulmonary disease

DHS Department of Human Services (Minnesota)

DOE Department of Energy (Federal)

DOLI Department of Labor and Industry (Minnesota)

ECFE Early Childhood Family Education

EPA Environmental Protection Agency (Federal)

FHF Family Housing Fund

GMHF Greater Minnesota Housing Fund

HH Healthy Homes

HH&C Healthy Homes and Communities
HH Plan Healthy Homes Strategic Plan

HRA Housing and Redevelopment Agencies

HUD Housing and Urban Development (Federal)

IAQ Indoor Air Quality

LEED Leadership in Energy and Environmental Design

LPH Local public health departments
MCHP Minnesota Council of Health Plans
MDH Minnesota Department of Health
MHFA Minnesota Housing Finance Agency
MHP Minnesota Housing Partnership
MPCA Minnesota Pollution Control Agency

NAHRO National Association of Housing and Redevelopment Officials

NCHH National Center for Healthy Housing NGO Non-governmental organization

PCA Pollution Control Agency (Minnesota)

ROI Return on Investment

SHAPE Survey of the Health of All the Population and the Environment

SHIP State Health Improvement Plan SRC Sustainable Resources Center

USDA US Department of Agriculture (provides homeownership and rental

opportunities to rural Americans)

WIC Women, Infants and Children (nutrition program sponsored by MDH)

Executive Summary

The Minnesota Healthy Homes Strategic Plan (HH Plan) was developed with funding from the Centers for Disease Control and Prevention (CDC) through the Minnesota Department of Health (MDH), and reflects the desire to broaden state level lead poisoning prevention programs into healthy homes programs. Many agencies and organizations engaged in health and housing in Minnesota strongly supported this approach, and participated in the planning efforts.

The Sustainable Resources Center (SRC) and the National Center for Healthy Housing (NCHH) conducted the plan development process with support from MDH and the Alliance for Healthy Homes and Communities (Alliance). The process included two statewide meetings and seven regional gatherings and follow up surveys. Participants represented a diverse range of sectors, including public health agencies, affordable housing developers, housing agencies, community planners, community action programs, universities, building and code officials, contractors, environmental advocacy organizations, early childhood educators, local governments, health insurers, and foundations.

The 2012 Federal Budget cut CDC funds for lead/healthy homes by 94%. Several months into the process CDC officially notified MDH that there would be no funding beyond the first year. As a result, this plan was developed with an assumption that the future MDH role in promoting and implementing the plan may be very limited. However, Minnesota has an extensive base of people, programs, and organizations that can contribute to healthy homes and communities, with over 500 existing community assets and resources identified as part of the HH Plan development process.

Why Do Healthy Homes Matter?

The connection between inadequate housing and ill health is well established. A large body of scientific research has demonstrated that numerous housing-related hazards pose a threat to human health. Unhealthy housing is costly in terms of economics, social capital, and personal health.

The healthy homes approach uses well-documented, evidence-based interventions to address these housing-related health hazards. A "healthy home" is a home designed, constructed, maintained, or rehabilitated in a manner that supports the health of residents. The healthy homes approach focuses on the "Seven Principles of Healthy Homes" established by NCHH: dry, clean, well ventilated, pest-free, contaminant free, safe, and maintained.

A healthy homes approach is more efficient and has a greater public health impact than single issue-focused programs because it promotes interrelated strategies that include: (1) Changes in structural conditions and building practices; (2) Modification of resident and property owners'

behaviors; and (3) Development or revision of policies, legislation, and service systems to enable healthy housing practices.

Housing and Health in Minnesota

Homes that are poorly constructed or maintained can have a significant impact on the health and safety of residents. In addition, low-income populations and communities of color suffer disproportionately from housing quality concerns. Risk factors associated with poor housing quality and increased risk of housing-related illness include age of housing, poverty, geographic location, age of residents, and race and ethnicity. Asthma exacerbation, childhood lead exposure, radon exposure, and unintentional injuries are four examples of significant housing-related health issues associated with unhealthy housing conditions.

Promoting Respiratory Health

Asthma is a chronic disease in which the airways of the lungs become inflamed or narrowed, resulting in disruptions to normal breathing patterns and significant health consequences. Asthma disproportionately impacts low-income families and people of color living in substandard housing. One in fourteen children and one thirteen adults in Minnesota report that they currently have asthma.

Preventing Lead Poisoning

Housing conditions associated with increased risk of lead poisoning in homes built before 1978 include chipping, peeling, and flaking paint on the exterior and interior of a home; paint on friction-impact surfaces such as windows, doors, stairs, and railings; water leaks, moisture problems; and renovation of old houses without proper use of lead-safe work practices and clean-up. In 2011 there were 3,363 children in Minnesota who had a blood lead level above the CDC reference level of 5 micrograms lead per deciliter of whole blood (μ g/dL).

Improving In-Home Safety

Between 1990 and 2008, the unintentional injury mortality rate for children ages 0-14 in Minnesota declined by 38%. However, falls remain the leading cause of emergency department-treated injury for children in Minnesota. The unintentional fall death rate among adults ages 65 and older in Minnesota is substantially higher than the national rate. Residential fire deaths represented 80% of total fire deaths in 2011. Smoke alarms were absent or inoperable in 29% of residential fire deaths in 2011.

Creating Dry, Pest-and Contaminant-Free Homes

Pests and mold can exacerbate asthma and contribute to allergies and other respiratory illnesses. American Housing Survey data for the Minneapolis-St. Paul metro area demonstrate that over 10% of housing units have water leaks from the outside, and nearly 8% have interior leaks.

Gases in indoor air such as carbon monoxide (CO) and radon pose threats to health, including accidental death and increased risk of cancer.

Mission, Goals, and Strategies

To help guide current and future healthy homes efforts the consensus mission statement from the first statewide planning meeting was:

Promote, support and provide healthy homes for all Minnesotans

The mission statement reflects the range of activities and the various roles needed to make healthy homes a reality for Minnesotans. The participants in the first statewide planning meeting also identified seven goals that describe a practical approach for implementing healthy homes in Minnesota. In subsequent meetings around the state attendees created specific strategies and action steps to accomplish the seven goals. Together, the goals, strategies and associated action steps provide a roadmap for healthy homes efforts in Minnesota for the next several years. The seven goals are:

- Connect People, Programs and Information
- Increase Public Awareness and Education
- Adopt Safe, Healthy Housing Policies and Corresponding Regulations
- Implement Widespread and Comprehensive Healthy Housing Inspections
- Develop Capacity in the Medical/Health Care Delivery System
- Provide Increased, Sustainable Funding for Healthy Homes
- Ensure Evaluation Infrastructure and Documented Outcomes

Sustainability

Sustainability for healthy homes means the capacity to support and maintain healthy homes activities over time. This requires long-term strategies such as building on existing partnerships and capacity, leveraging funding, and coordinating existing investments in healthy housing. Strategies to provide increased and sustainable funding for healthy homes in Minnesota include:

- 1. Support and expand funding for housing rehabilitation and new construction for low and moderate income families from existing local, state and federal sources.
- 2. Access new investments to improve health and housing conditions where there is an established return on investment in terms of health status and costs.
- 3. Coordinate investments and activities across sectors so that healthy homes improvements are leveraged.

There is a growing understanding of the impact of unhealthy housing, the critical role housing plays in addressing health and educational disparities, and the importance of addressing home environments in order to improve certain health conditions. The creation of the Alliance reflects this growing interest.

Finally, healthy housing is not a program but a way of doing business so that healthy housing is the expectation. The recommendations in this plan provide all stakeholders with action steps they can take to create the expectation of healthy homes for everyone.



section 1 Introduction

The Minnesota Healthy Homes Strategic Plan (HH Plan) was developed with funding provided by the Centers for Disease Control and Prevention (CDC) through the Minnesota Department of Health (MDH), and reflects the desire to broaden lead poisoning prevention programs into more encompassing healthy homes programs. MDH distributed a request for proposals to solicit assistance in preparing the HH Plan consistent with requirements of the CDC in October 2011. Final proposals were due to MDH in early November 2011.

The Sustainable Resources Center (SRC) was chosen as the best applicant for the proposed creation of the HH Plan due to their wide ranging network within the housing community and their collaboration with the National Center for Healthy Housing (NCHH). SRC is also helping to create an Alliance for Healthy Homes and Communities in Minnesota (funded by the Blue Cross/Blue Shield Foundation) which has similar goals of identifying, prioritizing, and implementing healthy housing strategies. A grant agreement containing a specific work plan, deliverables, timelines, and collaborators became effective in December 2011. Initial meetings were held in January 2012 between MDH, SRC, NCHH, and Alliance developers.

The Alliance for Healthy Homes and Communities

The Alliance was formed in the spring of 2011 by several housing and healthy homes non-profit organizations to advance the cause of healthy homes and communities in Minnesota. With funding provided by the Blue Cross / Blue Shield of Minnesota Foundation the Alliance had already planned to conduct a broad based series



of regional planning meetings and a statewide convening during the first half of 2012. The close connection between the development of the HH Plan and the Alliance project was apparent from the inception of the HH Plan project. For more on the Alliance, see: http://alliancehhc.org/.

The Alliance and the HH Plan project worked together to jointly promote, sponsor, and conduct Regional Gatherings around Minnesota. The gatherings addressed both healthy homes and healthy communities issues and drew participants with interest and experience in one or both areas. As healthy homes efforts are developed across the state the Alliance is anticipated to identify interested collaborators and promote building relationships between people, programs, and sectors. The HH Plan will serve as a source of priorities and projects for Alliance members.

CDC Funding Cut

The HH Plan was funded with support from the CDC Healthy Homes and Lead Poisoning Prevention Program, as part of the first year of an expected three year grant (award 1 UE 1EH000876-01). However, the 2012 Federal Budget eliminated over 90% of the CDC funds for the program area. Several months into the process CDC officially notified MDH that there would be no funding beyond the first year.

As a result, this plan was developed with an assumption that the future MDH role in promoting and implementing the plan may be very limited. The potentially limited role of public health agencies had a significant effect on strategies and action plans because there is currently no public or private agency in a similarly effective position to take the lead on promoting and implementing the recommendations included in the HH Plan.

Distribution

This HH Plan will be posted on the MDH and SRC websites. A limited number of hard copies will be produced, but the primary distribution method will be electronic. Notices of its availability will be included in routine mailings to local public health departments and on Alliance partner websites. A joint press release will also be prepared from MDH, SRC, and NCHH outlining the HH Plan and recommendations for next steps.

Due to the collaborative nature of work in healthy homes, changing funding environment for all public health programs, and changing demographics of high risk populations, the HH Plan is intended to be a "living" document that is reviewed and updated regularly. This initial version is neither exhaustive nor definitive and will be amended in the future to better reflect the evolving public health and housing environments. Links to primary literature sources are provided in the text and reference section to facilitate further study.

2 Why Do Healthy Homes Matter?

The connection between housing and health is well established. Unhealthy housing is costly in terms of economics, social capital, and personal health. The U.S. Department of Housing and Urban Development (HUD) and NCHH have summarized a large body of scientific research demonstrating that numerous housing-related hazards pose a threat to human health (HUD, 2011; NCHH, 2009). Hazards are frequently grouped into three major categories (HUD, 2011):

- **Indoor biological contamination:** Inadequate design and maintenance of housing can result in conditions that facilitate the growth of <u>mold</u> and bacteria as well as infestation of rats, mice, and other pests.
- **Indoor chemical contamination:** A number of indoor chemical contaminants, including <u>lead</u>, environmental tobacco smoke, <u>carbon monoxide (CO)</u>, <u>radon</u>, volatile organic compounds (VOC), <u>asbestos</u>, and <u>pesticides</u>, pose serious threats to human health.
- **Structural and safety deficiencies:** Inadequate and deferred maintenance of homes, inadequate design of new homes, and lack of important safety devices can result in preventable <u>injuries</u>, illness, and death in the home.

In addition to the three major categories, housing conditions such as lighting and noise have been linked to psychological health. Poor lighting has been linked with depression and mood disorders, such as seasonal affective disorder. Adequate lighting is also important in allowing people to see unsanitary conditions and to prevent injury, thus contributing to a healthier and safer environment. Noise can cause hearing impairment, sleep disturbance, negative cardiovascular and psycho-physiologic effects, psychiatric symptoms, and poor fetal development. In addition, noise can reduce attention to tasks, impede speech communication, hamper performance of daily tasks, increase fatigue, and cause irritability.

Hazardous conditions can negatively impact the health and safety of residents and can be highly interrelated (e.g. structural deficiencies often lead to indoor biological contamination). The following section presents an overview of four health-housing connections: <u>asthma</u> and respiratory health; childhood lead exposure and other chemical exposures; radon exposure; and unintentional injuries. Minnesota-specific information is presented in Section 3.

Asthma and Respiratory Health

Asthma is a chronic disease in which the airways of the lungs become inflamed or narrowed, resulting in disruptions to normal breathing patterns and significant health consequences. Asthma disproportionately impacts low-income families and people of color living in substandard housing because of the presence of pests, mold, environmental tobacco smoke, and other asthma triggers. Mold, pests, and other allergens can trigger asthma, which is the leading cause of school and work absences, emergency department visits, and hospitalizations in the United States

(American Lung Association, 2011). Asthma results in annual costs of \$20.7 billion to the nation (American Lung Association, 2011). Exposure to mold and dampness within homes contributes to an estimated 21% of all asthma cases in the United States (Mudarri & Fisk, 2007). In addition, dampness can lead to insomnia, allergies, headache, cough, and other respiratory health issues (Eggleston, et al., 2005; Kercsmar, et al., 2006). Chronic obstructive pulmonary disease (COPD) is the fourth-leading cause of death in the United States (MDH, Undated). COPD may be exacerbated by environmental exposures, including tobacco smoke and air pollutants. The highest COPD hospitalization rates are seen among older adults.

Childhood Lead Exposure and Other Chemical Exposures

Housing conditions associated with increased risk of lead poisoning include chipping, peeling, and flaking paint on the exterior and interior of a home; lead paint on friction-impact surfaces such as windows, doors, stairs, and railings; water leaks, moisture problems; and renovation of old houses without proper use of lead-safe work practices and clean-up. The connections between lead exposure and negative health impacts include neurological damage, decreased IQ, increased blood pressure, anemia, gastrointestinal issues, stunted growth, seizures, coma, and – at very high levels – death (Gould, 2009; Fewtrell, Pruss-Ustan, Landrigan, & Ayuso-Mateos,

2004). Even low levels of lead exposure can have a lasting impact on a child's IQ, likelihood of having a learning disability, and educational attainment (Chandramouli, Steer, Ellis, & Emond, 2009; Miranda, Kim, Galeano, Paul, Hull, & Morgan, 2007; Miranda, Maxson, & Kim, 2010). No safe blood lead level in children has been identified, emphasizing the importance of primary prevention, "a strategy that emphasizes the prevention of lead exposure, rather than a response to exposure after it has taken place (Advisory Committee on Childhood Lead Poisoning Prevention, 2012)." The CDC reference value for childhood lead exposure provides a way to compare an individual child's blood lead level to a population of children the same age (Advisory Committee on Childhood Lead Poisoning Prevention, 2012). The current reference value is 5 micrograms of lead per deciliter of blood (µg/dL) and will shift with population blood lead levels. More than 500,000 U.S. children ages 1-5 have BLLs greater than 5 µg/dL (Portier, 2012).



The U.S. Environmental Protection Agency (EPA) estimates that 74% of U.S. households use pesticides indoors to prevent or exterminate pests (EPA, 2004). Pesticides can cause a wide range of health problems, including acute and persistent injury to the nervous system, injury to reproductive systems, birth defects, and cancer (NCHH, Undated).

Radon Exposure

Radon is a colorless, odorless gas that occurs naturally in rock and soil. It can enter the house through building foundations as well as through water systems when groundwater is the main water supply (EPA, 2003). Radon is the leading cause of lung cancer among nonsmokers and the second leading cause of lung cancer overall (EPA, 2003). Nearly one in fifteen homes in the U.S. has radon levels above the EPA's recommended action level of 4 picocuries per liter (pCi/L) (EPA, Undated). Recent recommendations issued by the World Health Organization recommend taking action to reduce indoor radon levels at 2.0 pCi/L.

Unintentional Injuries

Inadequate and deferred maintenance of homes, inadequate design of new homes, and lack of important safety devices can result in preventable injuries, illness, and death in the home (HUD, 2011). Falls alone account for over half of all unintentional home injury deaths. Very young children and adults over age 70 are the most likely to be hurt at home. Poorly designed homes can also provide an unsafe or unsuitable environment for older adults and people with a disability. Because of falls, many elders experience devastating consequences such as broken bones and head injuries. Each year, approximately 18,000 injury deaths and 12 million nonfatal injuries occur nationally within homes (Runyan, et al., 2005a; Runyan, et al., 2005b). Falls account for over half of all unintentional injury deaths within the home (Runyan, et al., 2005b); fires, drowning, poisoning, suffocation, choking, and guns are other leading causes of death in the home.

Using a Healthy Homes Approach

The healthy homes approach uses well-documented, evidence-based interventions to address these housing-related health hazards (HUD, 2011; NCHH, 2009). A "healthy home" is a home designed, constructed, maintained, or rehabilitated in a manner that supports the health of residents. The healthy homes approach focuses on the "Seven Principles of Healthy Homes," which are:

Keep it:

- 1. Drv
- 2. Clean
- 3. Safe
- 4. Ventilated
- 5. Pest-Free
- 6. Contaminant-Free
- 7. Maintained

A healthy homes approach is more efficient than single issue-focused programs because it promotes cost-efficient housing interventions that address multiple, interrelated health hazards in the home, including: (1) Changes in structural conditions and building practices; (2) Modification of resident and property owners' behaviors; and (3) Development or revision of policies, legislation, and service systems to enable healthy housing practices (HUD, 2011). Extensive evidence (NCHH, 2009) exists to support the implementation of specific healthy homes interventions, including:

- Multi-faceted, tailored asthma interventions
- Integrated pest management
- Moisture intrusion elimination
- Radon air mitigation through active sub-slab depressurization
- · Smoking bans
- · Lead hazard control
- Installation of working smoke alarms
- Pre-set safe temperature hot water heaters

The existing evidence base demonstrating the connections between housing and health and the effectiveness of various healthy homes interventions provide important context for the identified priority action strategies outlined in this plan.

In 2012, MDH funded seven local public health boards to conduct healthy homes implementation activities. The agencies funded were: City of Minneapolis, City of Bloomington, Southwest Health and Human Services, Meeker/McLeod/Sibley Counties, St. Paul/Ramsey County, Horizon Community Health Board, and Rice County. They tested a home assessment tool, formed local coalitions, were trained in basic healthy homes strategies, and helped to identify best practices for implementing a healthy homes program. Minnesota recommendations were consistent with approaches supported by NCHH, HUD, and CDC.

Housing and Health in Minnesota An Overview of Existing Conditions

On average Americans spend approximately 90% of their time indoors with the largest percentage of time spent within their homes. Your home provides your family with comfort and protection; but your home may also have hidden health hazards. Creating a healthier home, whether in new construction or in existing housing, has obvious benefits to your family's health and well-being. The Surgeon General's Call to Action to Promote Healthy Homes (2009) states that a comprehensive, coordinated approach to healthy homes will result in the greatest public health impact.

This section presents an overview of key health, housing, and community indicators for priority areas of MDH, including promoting respiratory health, preventing lead poisoning, preventing injury, and reducing exposure to contaminants, such as radon, in the home. Additional data on demographics, housing quality, neighborhood quality, and built-environment-related health outcomes in Minnesota are provided in Appendix A. The available data provide the foundation for understanding priority health and housing issues in Minnesota and priority action strategies outlined in this plan.

Housing and Other Demographic Information

Homes that are poorly constructed or maintained can have a significant impact on the health and safety of residents. In addition, low-income populations and communities of color suffer disproportionately from housing quality concerns. Risk factors associated with poor housing

quality and increased risk of housing-related illness include age of housing, poverty, geographic location, age of residents, and race and ethnicity. Across the state, 27.1% of Minnesota's housing stock was built prior to 1950, and an additional 6.6% was built between 1950 and 1979 (U.S. Census Bureau, 2010). Many counties in southwestern Minnesota have higher percentages of pre-1950 housing than other parts of the state. Across the state, 7.5% of families and 11.6% of individuals live below the federal poverty level (U.S.



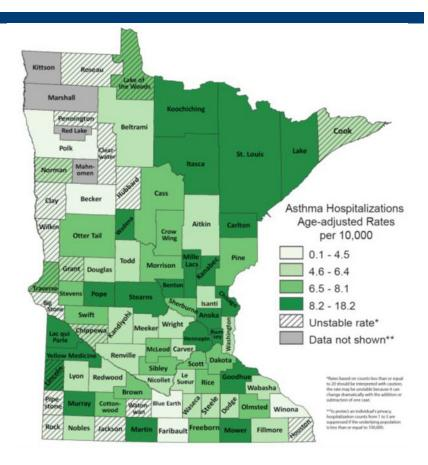
Census Bureau, 2010). The first wave of the Baby Boom Generation began turning 65 in January 2011. The ratio of workers to retirees will fall from five per retiree in 2010, to four per retiree in 2020 to only three in 2030 (MN State Demographer, 2011). In 2005 the population of Minnesota was 86% white, 4% black, 4% Asian, 4% Latino, 1% American Indian, and 1% listed two or more races.

Image from the Metropolitan Design Center Image Bank. Used with permission.

Promoting Respiratory Health

One in 14 children and one in 13 adults in Minnesota report that they currently have asthma. It is estimated that asthma in Minnesota costs \$240 million in hospitalizations, emergency department visits, office visits, and medications, and an additional \$181 million in lost school and work days, for a total estimated economic impact of \$421 million in one year (MDH, 2012). In Minnesota, children less than 5 years old have the highest rate of hospitalizations and emergency department visits (MDH, 2012).

In Minnesota, adults ages 75-84 have the highest COPD hospitalization rates (91.9 per 10,000 people) (MDH, 2009).



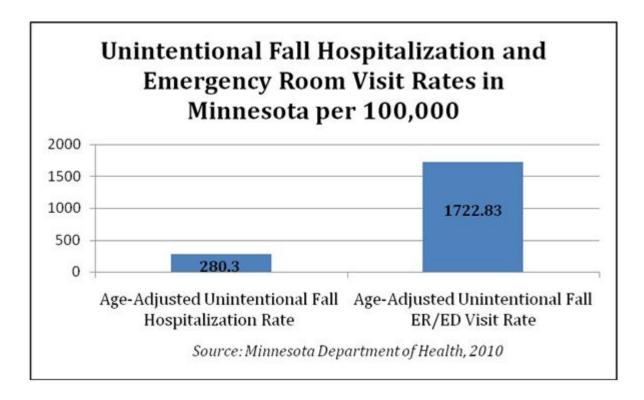
Preventing Lead Poisoning

Of children born between 2000 and 2006 in Minnesota, nearly 300,000 were tested for lead poisoning (Minnesota Department of Health, 2000-2006). Of these children, 2,651 were found to have a blood lead level of 10 micrograms per deciliter (mcg/dL) or greater. Minnesota has made great strides in increasing screening for lead poisoning in recent years. Over 76% of the children born in 2006 were tested for lead poisoning prior to 36 months of age, compared to only 42.2% of children born in 2000 (MDH, 2000-2006).

Among children born in 2006 in Minnesota, 275 had a BLL of 10 µg/dL or greater (MDH, 2012). In 2011 there were 3,363 children less than 72 months old in Minnesota with blood lead test results above 5 µg/dL, which is the new CDC reference value.

Improving In-Home Safety

Between 1990 and 2008, the unintentional injury mortality rate for children ages 0-14 in Minnesota declined by 38% (Kinde, 2011). However, falls remain the leading cause of emergency department-treated injury for children in Minnesota. Over 88,000 falls statewide were reported to the Minnesota Injury Data Access System in 2006. Additionally, the unintentional fall death rate among adults ages 65 and older in Minnesota is substantially higher than the rate in the U.S., 84.19 per 100,000 compared to 48.72 per 100,000 (CDC, 2011).



Between 2010 and 2011, the number of fire deaths in Minnesota increased by 44% (Minnesota Department of Public Safety, 2011). Of the 56 fire fatalities in Minnesota in 2011, 80% occurred in residences (Minnesota Department of Public Safety, 2011). Smoke alarms, which have been required in every dwelling in Minnesota since 1993, were absent or inoperable in 29% of the residential fire deaths in 2011. In another 22%, it was not possible to determine if a smoke detector was present or operating.

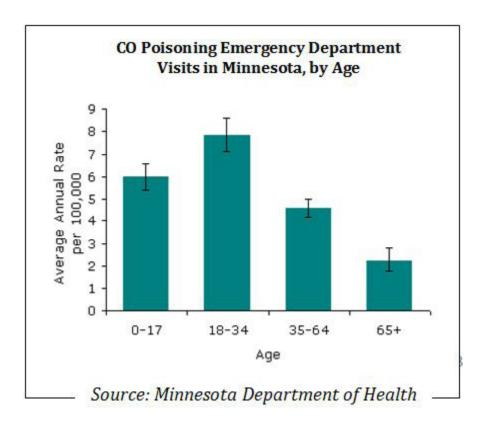
In 2011, there were 56 fire fatalities in Minnesota. This is a 44% increase compared to the 2010 total of 39 fatalities. Residential fire deaths represented 80% of total fire deaths in 2011. Smoke alarms were absent or inoperable in 29% of the residential fire deaths in 2011.

Creating Dry, Pest- and Contaminant-Free Homes

Pests and mold can exacerbate asthma and contribute to allergies and other respiratory illnesses. American Housing Survey (AHS) data provide a snapshot of housing quality nationally; however the survey only focuses on metropolitan statistical areas. AHS data for the Minneapolis-St. Paul metro area demonstrate that over 10% of housing units have water leaks from the outside, and nearly 8% have interior leaks (U.S. Census Bureau, 2009). Minneapolis-St. Paul metro residents report slightly higher rates of signs of mice than the U.S. average (6.1% compared to 5.5%), and lower rates of signs of rats (0.1% compared to 0.7%) (U.S. Census Bureau, 2009).

One in three homes in Minnesota has radon levels above the EPA recommended action level.

Gases in indoor air such as carbon monoxide (CO) and radon pose threats to health, including accidental death and increased risk of cancer. Although unintentional CO poisoning is preventable, approximately 131 Minnesota residents died from unintentional, non-fire related CO poisoning between 2000 and 2008 (Minnesota Department of Health, 2000-2008). During the same time period, there were approximately 35 hospitalizations and 250 emergency department visits each year for unintentional, non-fire related CO poisoning (Minnesota Department of Health, 2000-2008). One in three homes in Minnesota has radon levels above the EPA recommended action level, which is five time higher than the national average.



Building on Successes

Minnesota has demonstrated tremendous success through its existing healthy homes efforts and aims to build upon these successes to address the priority housing and health concerns. For example:

- Minnesota dramatically increased screening for lead poisoning in the last decade.
 Over 76% of the children born in 2006 were tested for lead poisoning prior to 36 months of age, compared to only 42.2% of children born in 2000.
- Minnesota's injury prevention efforts have also resulted in a 38% decline of the unintentional injury mortality rate for children ages 0-14 between 1990 and 2008.
- Minnesota's smoke-free policy adoption resulted in a 10.5% decline between 2003 and 2007 in the number of Minnesotans exposed to secondhand smoke.
- All new homes in Minnesota must be constructed with appropriate mitigation infrastructure to reduce exposure to radon.

SECTION Planning Process

The HH Plan development process included two statewide meetings, seven regional gatherings and follow up surveys. A multitude of stakeholder groups were involved, including public health agencies, affordable housing developers, housing agencies, community planners, community action programs, universities, building and code officials, contractors, environmental advocacy organizations, early childhood educators, local governments, health insurers, and foundations. Over 180 individuals participated in one or more of the planning meetings.

Steering Committee

A steering committee was established by invitation from the MDH Commissioner to help guide creation of the HH Plan. Committee members then helped recruit participants for state and regional level meetings; reviewed the results of the public meetings; helped identify strategies and action steps; and provided other input to the plan. Steering Committee members included MDH staff (Asthma, Indoor Air, Lead Compliance, Injury Prevention, Tobacco Prevention), project team members from SRC and NCHH, and representatives from the Alliance, the Minnesota Housing Finance Agency, the Minnesota Department of Labor and Industry, the State Fire Marshall, the Minnesota Council of Health Plans, and the Minnesota Multi-Housing Association. The Steering Committee summarized information received at regional gatherings and provided information in advance to the participants in the second statewide meeting. The Steering Committee members also reviewed the draft plan.

Data Collection, Analysis and Presentation

SRC, NCHH, MDH, and the Minnesota Housing Partnership collected available data about the state of healthy homes and communities in Minnesota and the United States from existing health and housing data sources. Data summaries for the state and for each region were prepared and shared at state and regional gatherings as well as online.

The Alliance prepared a fact sheet that provided an overview of healthy homes and communities concepts as well as fact sheets targeted to housing developers and managers, health care providers, and employers. Drafts of the fact sheets were distributed at regional gatherings for participant feedback and then finalized using input received.

State Level Meetings

Two statewide meeting were held. In March, 74 attendees were provided background information on the state of healthy homes in Minnesota and then worked in small groups to address the question "What do we want to see in place in the State of Minnesota in 3-5 years as a result of collaboration among health and housing programs?" From this meeting seven goals were defined, which were then the focus of the regional gatherings. The second statewide meeting

was held at the end of July. Fifty three participants used the ideas from the regional gatherings to select key strategies for each of the seven goals and develop action plans for implementation.

Regional Gatherings

Regional gatherings were an essential component of both the HH Plan and Alliance projects. Because the focus of the Alliance is on both healthy homes and healthy communities both topics were addressed at meetings. One hundred people attended the seven regional gatherings held in Eagan, Owatonna, Marshall, Bemidji, Fergus Falls, Duluth and Minnetonka.

SRC and the Alliance presented background information about the state of healthy homes in each region. Participants engaged in exercises identifying local assets and resources pertaining to healthy homes and communities, reviewed the draft vision, identified obstacles, and developed strategies to achieve the vision. Participants discussed the concept of the Alliance, how it might support state and local efforts to foster healthy homes and communities, and how statewide efforts should be organized.



Alliance for Healthy Homes and Communities Statewide Convening

A statewide convening was held in June 2012 to discuss issues and priorities for launching the Alliance. One hundred sixty-five people from across the state participated in the daylong event. The morning included a keynote and breakout groups. The afternoon was devoted to planning the work of the Alliance. The group established priorities for the Alliance using instant polling technology. Information gathered at the Alliance convening was incorporated into the HH Plan.

5 Community Assets for Healthy Homes and Communities

Minnesota has an extensive base of people, programs, and organizations engaged in activities that have been demonstrated to contribute to healthy homes and communities. At the first statewide meeting and the regional gatherings participants identified over 500 existing community assets and resources. Assets were grouped into twelve categories, described below. While this plan is focused on healthy homes, because of the collaboration with the Alliance, people identified assets related to both healthy homes and communities.

The availability of assets is uneven across the state. Some assets, such as the standards set by the state building code, exist everywhere. Enforcement of the code is variable, however, with some counties having no full time building inspectors.

1. Multi-modal Transportation

Most transportation assets were identified in the metro area, particularly bike/walk commuting options; however, they were also mentioned in other regions in regards to safe routes to school and work and bike trails. Other examples include bus and light rail transit options, Nice Ride bike rentals https://www.niceridemn.org/, and Complete Streets policies.

2. Education

Every region had numerous examples of education programs for the public. Examples include Early Childhood Family Education, Adult Basic Education, community resource fairs, and continuing education for professionals such as realtors and contractors.

3. Exercise and Active Living

Every region noted opportunities for exercise and physical activity. Examples include Park and Recreation programs, running/walking paths, health club reimbursements, parks, playgrounds, and the MDH Statewide Health Improvement Program (SHIP).

4. Financial Support

Throughout the state, participants noted financial assistance and funding in the forms of loans and grants, ranging from individual loans to federal grant programs, as assets in their communities. Examples include SHIP http://www.health.state.mn.us/divs/oshii/ship/index.html, HUD grants, Housing and Redevelopment Agencies rehabilitation programs, public housing, Section 8, and energy efficiency financing programs.

5. Healthy Food and Nutrition

Efforts to improve access to healthy foods, often directly from local farmers or community gardens, are widespread in Minnesota. Examples include farmers markets, food co-ops, and community and school gardens.

6. Inspections

There are a number of inspection functions in place, but they vary greatly in availability and frequency. Statewide they include building, fire and housing code inspections and day care licensing. Some municipalities have rental housing inspections. Healthy homes assessments are very limited.

7. Ordinances, Standards and Policies

There are a host of local ordinances that affect the health of homes and communities, including those that support inspections, zoning, well and septic system testing, energy codes, and public health nuisances. Standards being used include MN Green Communities http://mngreencommunities.org/resources/index.htm, EPA radon measurement guidelines, LEED, and HUD requirements. Policies identified include smoke free policies, employer wellness polices, and various requirements of financing institutions that promote healthy homes and communities.

8. Organizations, Programs, and Partnerships

Participants identified almost 70 specific organizations, programs, and partnerships working on healthy homes and communities in Minnesota, including public health, health care, housing developers, community action agencies, advocacy groups, and many others.

9. Safety

Participants identified programs focused on preventing unintentional injuries, such as fires, slips, falls, and poisonings, across Minnesota. Examples of programs include Safe Kids (MN Safety Council), fire department home surveys, hazardous materials collection events, and appliance replacement programs.

10. Social Connectedness

Formal and informal gatherings of neighbors, affinity groups, and the like support the well-being of the community. Examples include block parties, Neighborhood Watch, community clubs (Lions, Rotary, etc.) neighborhood associations, senior centers, faith communities, and schools as community hubs.

11. Weatherization/Energy Conservation

Every community in Minnesota has some low income weatherization services, and most gas and electric utilities support some residential conservation efforts such as energy audits, weather stripping, and water saving devices.

12. Specific Healthy Homes Issues

Some regions have services to address specific issues such as lead poisoning, radon, air quality, smoking cessation, asthma, allergies, bedbugs and other pests.

The following chart shows the types of assets identified in each region. If a category was not mentioned in a region it does not mean that it does not exist, only that it was not identified by those who attended the planning meetings.

COMMUNITY ASSETS	Metro 1	Metro 2	NE	NW	SE	NW	WC
Alternative transportation	X	X		X	X	X	
Education	X	X	X	X	X	X	X
Exercise/Active Living	X	X	X	X	X	X	
Financial asst/funding/grants	X	X	X	X	X	X	X
Healthy Food/Nutrition	X	X	X	X	X	X	
Ordinances/Policy/Standards	X	X	X	X	X	X	X
Inspections	X	X		X	X	X	X
Organizations/Agencies/ Partnerships	X	X	X	X		X	x
Weatherization Services	X	X	X	X		X	X
Safety	X	X	X	X	X		
Social connectedness		X	X	X	X	X	X
Specific Issues:							
Lead Program	X	X			X	X	
Radon	X	X		X	X		
Air Quality		X					
Smoking Cessation		X			X		
Asthma/Allergies		X					
Bedbugs/Pests		X					

One of the biggest benefits of implementing a healthy homes approach will be the improved identification and coordination of community assets across the state. Bringing established community assets together on a specific project represents a more efficient use of resources, is easier on residents, and more effectively mitigates housing based health threats.

6 Mission, Goals, and Strategies

The participants in the first statewide planning meeting identified seven goals that describe a practical vision for healthy homes in Minnesota. In subsequent meetings around the state attendees worked to flesh out strategies and action steps to meet the goals. Together, the goals, strategies and associated action steps provide a roadmap for healthy homes efforts in Minnesota for the next several years.

Mission Statement

Promote, support and provide healthy homes for all Minnesotans

The mission statement reflects the range of activities and the various roles needed to make healthy homes a reality for Minnesotans. Many sectors of society affect the health of our housing and our communities. Almost every organization, public and private, has a role they can play toward meeting this mission.

Goals, Strategies, and Action Steps

The strategies and associated action steps outlined in the following pages reflect refined strategies to address identified obstacles and achieve the collective mission and vision for healthy homes in Minnesota.

For each goal, information will be presented in four categories for specific strategies: the current reality, success indicators, specific action steps, and possible stakeholders. The current reality reflects brainstorming by participants at all planning meetings to identify and characterize current programs, policies, resources, best practices, and collaborations. The success indicators help guide evaluation and program growth by providing clear targets and a vision of the future structure of a successful program. Specific action steps include recommendations for concrete steps that can be taken to support healthy homes in Minnesota. Finally, possible stakeholders identify which of the many diverse organizations may be working on a particular area. The stakeholders will closely align with implementation of the Alliance. A list of obstacles for each goal is presented at the end of the strategies to help align expectations, resources, and reasonable program implementation.

2 Connect People, Programs and Information

Goal #1 seeks to ensure that participants are engaged, aware, proactive, creative, and collaborative; in a word: connected. The ultimate goal of the HH Plan and the Healthy Homes program is to ensure that Minnesota residents are aware of and engaged with healthy activities in their homes and communities and live in healthy places. Sustained healthy activities lead to improved health conditions, lower health care costs, increased social capital, and the creation of homes and communities that support the well-being of residents.

Connecting people, programs and sectors will uncover new opportunities for established programs to find new, cost-effective approaches to ensure all Minnesotans have the opportunity to make choices that allow them to live a long, healthy life, regardless of their income, education or ethnic background.

Goal 1 Strategy 1

Provide a central location for providers, consumers and other key stakeholders to access healthy homes information and services in a user-friendly manner, including both electronic and non-electronic information.

Current Reality	Success Indicators	Action Steps	Possible Stakeholders
 Information is disjointed and not centralized Information may need to be updated HH regulations are dispersed and not standardized No county-level information exists There is an overwhelming amount of HH information available with no way to efficiently search 	 Central HH&C website: Link to county resources Organized with tabs for target stakeholders (e.g., providers, consumers, professionals, etc.) Access to HH&C regulations Evaluation: Track web hits Google (or other search engine) rankings Solicit feedback from public 	 Identify what organization(s) will take on the responsibility for operating a central information source Specify target audiences and desired content Create website Provide non-electronic access via phone Publicize the availability of the central location to all stakeholders and encourage cross-linkages 	 State agencies MDH Minnesota Housing Finance Agency Contractors NGO Elected and non-elected officials (legislation & funding) Providers Health care providers Clinics/hospitals Local Public Health agencies Insurance

Connect People, Programs and Information

Goal 1 Strategy 2

Provide education and training on maintaining a healthy home to specific target audiences including: Property owners and developers, tenants, public health nurses, social workers/community health workers, local police and fire departments, building and code enforcement officials

Current Reality	Success Indicators	Action Steps	Possible Stakeholders
 Sustainable Resources Centers (SRC) has variety of HH training classes Not everyone is aware of these training classes. MDH conducts some HH outreach Counties are funded through MDH healthy homes grants through 2012 Minnesota Housing Partnership (MHP) has classes for federal regulations Weatherization Lead 	 High attendance in training programs Availability of webbased training of HH Identification of a host agency for webbased training. Identification of 1-2 HH contact people in every county and collaborating state/local agency 	 Identify classes and on-line training options currently available and the audiences they are directed to. Create specific curriculum for various audiences as needed. Identify cross-sector training opportunities, and make training available. Secure continuing education credits. Provide healthy homes training to county public health leaders across Minnesota Explore adding healthy homes curriculum into professional educational programs Standard HH training in educational institutions as well as Continuing Education All county PH leaders trained in 2-day HH course 	 SRC and other NGO's MDH Minnesota Housing Partnership (MHP) Habitat for Humanity U of M Extension Early Childhood Family Education (ECFE) Adult Community Education Hardware Stores ("How To" desk) Neighborhood organizations National Night Out Local public health agencies

BOAL

Connect People, Programs and Information

Goal 1 Provide and promote opportunities for cross sector collaboration and coordination

2	Current Reality	Success Indicators	Action Steps	Possible Stakeholders
	 No formal HH collaboration, especially in Greater MN (outside the Metro area) Gap exists between available information/knowledge base and the public's understanding of HH Disconnect between health and housing Alliance being formed 	 Multi-disciplinary meetings to discuss HH issues, mirroring Federal meetings Establish a HH Collaborative that meets regularly MDH to organize regional and statewide in-person meetings accessible via teleconference Health and housing representatives from every county participate. Housing and Redevelopment Authority (HRA's) Public Health MHFA Community Action Program (CAP) CHW provide HH information and resources to underserved populations (e.g., residents of mobile homes, undocumented and limited English proficiency populations.) 	 Create healthy homes presentations for various audiences and make them available. Have stakeholders meet and identify specific and overlapping areas of expertise for coordination and collaboration purposes Create a speakers bureau of knowledgeable people able to present on healthy homes topics. Organize a statewide healthy homes conference with representation from multiple sectors such as public health, builders, housing developers, medical providers, medical insurers, etc. Encourage both large (state, regional) and small (City, individual program) scale collaborations 	 MDH MPCA State Housing Agencies MN DHS Educators Health providers Community leaders and local staff County Commissioners Alliance members

Connect People, Programs and Information

Obstacles

Participants identified the following obstacles to achieving this goal.

- Lack of electronic access and knowledge of web-based technologies by some citizens
- Maintenance needed to keep information current
 - Determining qualifications for persons and organizations listed as resources
 - Creating and maintaining regionally specific resources
- Access concerns related to reading level, languages available, and culturally appropriate information
- Multiple audiences with different needs
- Vastly different resources in different areas of the state
- Lack of standard assessment tools (see Policies strategy)
- Lack of standards in some areas, such as mold levels (see Policies strategy)
- Funding

27 Increase Public Awareness and Education

Goal #2 addresses education for the public and public officials, which is a vital component of creating and maintaining healthy homes and communities. In many cases, people are simply unaware that their housing or neighborhood may be making them sick. Many communities face cultural or language barriers, or lack the knowledge of how to best create a healthy home in Minnesota. Additionally, there are misperceptions about healthy housing and communities by both the public and public officials, including the perception that "healthy" is very costly or that only poor quality housing can be unhealthy. There is a lack of a unified and simple message that cuts across sectors and no recognized central place for information sharing. The health and housing sectors often work in silos and miss opportunities for knowledge and resource sharing. Public education can help reach across sectors to reshape the narrative on the critical importance of healthy homes and communities in Minnesota.

Goal 2 Develop unified and simple health homes messaging Strategy 1

	Current Reality		Success Indicators		Action Steps		Possible Stakeholders
an Th de of Th co for un is a	te HH issue is complicated d unrefined tere is not a common finition or understanding "what is a healthy home?" tere are inherent mmunication challenges or risk and hazard reduction: diffied is not simple, simple not comprehensive, mprehensive is not rigeted	•	HH messaging is consistent and recognizable Survey reveals increased awareness and understanding of HH Demand for information, resources and materials	•	Conduct baseline survey of current public awareness Conduct communications audit Develop test messages and refine by audience Analyze receptive targets & develop list dentify partners and champions	•	Seniors Low income youth Home buyers Renters Home owners Rental property owners Policy makers Realtors Bankers

Increase Public Awareness and Education

Goal 2 Involve the communities most affected and address the issues of equity and environmental justice

Current Reality	Success Indicators	Action Steps	Possible Stakeholders
 There is inequality and environmental injustice in our state Unhealthy and unsafe homes are less expensive, making them attractive to unaware low income buyers An increasing number of people are burdened by the high costs of housing Builders are driven by marketability and cost 	Code changes Access to policy makers	 Identify communities most affected by unhealthy housing across the state Create GIS overlays to illustrate the impact and the context of unhealthy housing Engage existing in-home service providers to assess the status of the homes they visit and provide education to residents Organize grassroots efforts to ensure all people have access to healthy homes 	 Community leaders Residents Organizations that serve underserved populations and children Landlords Property owners

GOAL GOAL

Increase Public Awareness and Education

Goal 2 Strategy 3 Implement a comprehensive healthy homes public education campaign

 Current Reality	Success Indicators	Action Steps	Possible Stakeholders
 No such program (or funding) exists HH&C educational efforts are fragmented and siloed This is an opportunity to work across sectors 	 Increased HH awareness and visibility HH stories are shared Demand for public education campaign Standardized HH checklist Visual comparison of a health vs. an unhealthy home. 	 Identify and understand target audiences Adopt a universal checklist for residents to use Identify success stories to include in the campaign Develop metrics to determine impact Develop campaign materials 	 News media Homeowners Household product businesses and industry Home buyers Real Estate professionals Renters Policy makers Day care providers Local public health agencies

Increase Public Awareness and Education

Obstacles

Participants identified the following obstacles to achieving this goal.

- Language, cultural and geographical differences need to be accommodated, the message needs to fit the community it is directed toward.
- · Lack of unified and simple message
- · Perception that only poor quality housing can be unhealthy
- Perception that healthy is very costly
- Difficulty of changing public perception
- Lack of visible leaders/champions
- Insufficient funding

3 Adopt Safe, Healthy Housing Policies and Corresponding Regulations

Goal #3 addresses the need to have policies and regulations to ensure that healthy housing work is being done consistently, completely and correctly. Having accepted standards, methods, and policies will help professionals and the public better understand what is involved in having a healthy home, and what is not involved. Creativity will always be required to address individual housing situations, but a thoughtful, comprehensive set of guidelines and best practices will be important to successfully implementing healthy homes in Minnesota.

Goal 3 Strategy 1 Develop a Healthy Housing Standard

Current Reality	Success Indicators	Action Steps	Possible Stakeholders
 Different organizations and government agencies use different housing standards Lack of a statewide standard Lack of funding Multiple agencies and stakeholders Housing standards tend to address structures; health standards tend to address individual behavior/conditions 	 Consumers/residents are knowledgeable of HH standard and use this knowledge Clear messaging and awareness of HH standards Existence of a Healthy Homes Star Rating System 	 Form a work group representative of stakeholder groups and organizations Examine existing standards in use elsewhere Determine whether standards should vary by housing type Develop or adopt standards Disseminate to key partners 	(technical professionals)

3 Adopt Safe, Healthy Housing Policies and Corresponding Regulations

Goal 3 Strategy 2 Develop standard assessment, inspection criteria, protocols and training

Current Reality	Success Indicators	Action Steps	Possible Stakeholders
 Multiple assessment models exist Various training programs exist and access to training varies Multiple HH-related certifications/licensures are present Significant resistance to broad in-home enforcement programs: "Nanny state" 	 Professionals utilize a standard HH assessment statewide Adequate numbers of HH inspection professionals available Key "intake" questions incorporated into HH checklists across multiple organizations 	 Form a work group representative of stakeholder groups and organizations Review existing inspection tools and protocols. Establish standards for Minnesota that include the elements of the inspection, certification/licensure requirements for persons who conduct assessments and inspections, and training standards. Disseminate and promote standards 	 Funders Technical professionals Builders Property owners (multifamily) Building code inspectors Public health Training providers Real estate professionals

GOAL GOAL

Adopt Safe, Healthy Housing Policies and Corresponding Regulations

Goal 3 Broaden the application of healthy homes standards, focusing on programs and Strategy 3 projects that use public funding

Current Reality	Success Indicators	Action Steps	Possible Stakeholders
Different standards exists for different programs	 Multiple funding agencies require use of HH standard Coordinated and leveraged funds (existing and new) Key HH education standards incorporated into other community services and programs 	 Identify programs and funding sources that impact housing design, construction and maintenance that do not currently include comprehensive healthy homes standards Identify and address potential unintended consequences of applying standards (e.g. Disparate impact on low income households) Provide training on standards Enact standards for state funded or operated programs Promote voluntary participation by other public and private programs 	 Funders Participants in public funding programs Grantees of public funding programs (such as WIC, Head Start, HUD, USDA Housing)

\S^3 Adopt Safe, Healthy Housing Policies and Corresponding Regulations

Obstacles

Participants identified the following obstacles to achieving this goal.

- Lack of political will
- Lack of public acceptance of the need for healthy homes
- Opposition to government regulation of private property and behavior
- Difficulty with conducting and paying for enforcement actions
- Demonstrating return on investment
- Poorly defined standards on some aspects of healthy homes
- Shortage of trained people
- Liability
- Funding

Implement Widespread and Comprehensive Healthy Housing Inspections

Goal #4 is consistent with the core public health functions of assessment and assurance, both of which require timely, accurate and complete data to assess housing conditions and assure delivery of appropriate, available services. Limited resources require that interventions be based on reliable data and address known housing-based health threats. Housing inspections already occur for a number of reasons, making the incorporation of healthy housing variables easier because trained capacity already exists. A number of diverse professions will be engaged and encouraged to collaborate. Please note that the current reality descriptions for this goal use a strengths and weaknesses approach. This is how the work group for this goal arranged their report.

Goal 4 Define standards and protocols for healthy homes assessments to be performed by Strategy 1 both building professionals and by others

both building professionals and by others.						
Current Reality	Success Indicators	Action Steps	Possible Stakeholders			
Strengths: Multiple assessment tools exist Different priorities Different groups targeted Weaknesses: Not everyone is being served So many directions can be confusing Misconceptions exist "Inspections" used as a selling technique Opportunities: Increased interest and awareness Assessments and checklists exist (no need to reinvent the wheel) Infrastructure of HH practitioners exist	 Identification of a common assessment tool and standard Achieving progress on action steps 	 Form a work group representative of stakeholder groups and organizations Identify and evaluate existing assessment tools Identify existing assessment programs, evaluate protocols and processes Conduct trial assessments Adopt specific tools for Minnesota Disseminate and promote use 	 Local government inspectors Code enforcement Fire and safety Building Inspectors Public Health Nurses Service providers Weatherization Housing Rehabilitation Non-profit organizations For profit organizations Anyone entering house Realtors Energy auditors Trainers Multi-housing Association Insurance Companies Landlords Home inspectors Appraisers 			

4. Implement Widespread and Comprehensive Healthy Housing Inspections

Goal 4 Provide training and certification for healthy homes assessments for building strategy 2 professionals and others

Current Reality	Success Indicators	Action Steps	Possible Stakeholders
 Strengths: HH training programs exist (e.g. SRC) Environmental training programs exist There is currently a demand for training Weaknesses: Training lacks depth Training is costly and time consuming Difficult to gather stakeholders Specialization HH is a diverse issue HH programs and professionals are not coordinated 	 Increase in the number of training courses available Funding identified for training accreditation 	 Create training standards, including continuing education requirements Determine a process for accreditation of training programs Determine a process for certification of assessors Create an easily accessible registry of accredited programs and certified assessors 	 MDH Alliance for HH&C Training agencies Home inspectors Builders, realty and landlord associations Other industry associations

GOAL COAL

Implement Widespread and Comprehensive Healthy Housing Inspections

Goal 4 Strategy 3 Incorporate healthy homes assessments into all home visiting programs

Current Reality	Success Indicators	Action Steps	Possible Stakeholders
the home environment affects health Weaknesses: Lack of funding and competing time demands	 Standardized checklist to be used by home visiting programs Identification of participating agencies Identify an expert group to create the checklist that can be used across sectors HH information integrated into school curriculum Promotional plan for dissemination including social media 	 Investigate whether other states have made similar efforts and what their experience was Identify home visiting programs across sectors, including social service, education, health care and public safety. Examine how healthy housing could support the outcome of these programs Create referral protocols and identify resources for correcting unhealthy conditions identified in home visits. Promote inclusion of assessments within existing programs Support training and technical assistance for organizations willing to incorporate healthy housing assessments 	Non-profit organizations

34 Implement Widespread and Comprehensive Healthy Housing Inspections

Obstacles

Participants identified the following obstacles to achieving this goal.

- Lack of standardized tools
- · Concerns about liability
- Lack of a mandate or broad public support
- Need to demonstrate the return on investment
- Poorly defined inspection standards for some conditions (e.g. how wet is too wet, how much mold is too much)
- Lack of training and certification standards
- Limited access to the equipment needed for inspections (e.g. moisture meters, combustion gas analyzers, blower doors, etc)
- Shortage of building code inspectors overall
- Insufficient funding

Develop capacity in the Medical System

(Note: Medical system is defined as Public Health, Payers of Health Care (Insurance Companies and HMOs), and Health Care Delivery Systems)

Goal #5 addresses the necessary interaction with the medical community to effectively address health issues created by housing-based hazards. A primary long-term benefit of implementing healthy homes projects will be reduced medical costs and improved health status. Some conditions, such as asthma, require both medical and environmental controls to be effectively addressed. Because of the cost savings and improved health of patients, medical providers have an interest in promoting healthy homes.

Goal 5 Create a referral system to healthy homes services for health care providers Strategy 1

			<u> </u>	
	Current Reality	Success Indicators	Action Steps Possible Stakehold	ers
•	Lack of awareness of HH services and what is reimbursable by Medicaid Lack of a coordinating agency (state or federal) for all referral sources Varying capacity among local public health departments	 Statewide hub of centralized and updated resources Organized by county Similar to 2-1-1 through United Way Health plans compensate for HH services and assure that all stakeholders are aware of reimbursable activities 	Incorporate this function into the central location described in Goal 1, or another pre-existing information and referral service Identify and maintain information on local resources across the state Pilot test environmental referrals in a target area with a specific condition MDH LPH Clinic systems Community resources at American Lung Association CAP Agencies	

Develop capacity in the Medical System

Goal 5 Strategy 2 Identify and inform stakeholders on current reimbursement practices

Current Reality	Success Indicators	Action Steps	Possible Stakeholders
Lack of understanding what is (and what is not) currently eligible for reimbursement	 Providers of HH assessment and medical providers know what is reimbursable from multiple sources Health plans Grant funding from CDC, HUD, MDH, etc 	 Work with insurers to collect information about what healthy homes related services are reimbursable, under what circumstances. Disseminate this information 	 MCHP CDC MDH Local Public Health Clinic Systems

Goal 5 Strategy 3 Make clinic visits to educate medical provider staff

Current Reality	Success Indicators	Action Steps	Possible Stakeholders
 Not all public health agencies are on board Clinics are busy and have time demands making visits difficult 	Clinics are aware of resources for referrals and reimbursement and systems are in place	 Develop clinic visit curriculum and materials Make materials available to local agencies in printed and electronic formats Create a webinar to provide outreach and education to clinic staff 	 MDH Health Plans LPH Clinic Systems

B5 Develop Capacity in the Medical System

Obstacles

Participants identified the following obstacles to achieving this goal.

- Lack of reimbursement for healthy homes related activities
- The brief time medical providers get to spend with patients
- Clinic visits focus on the individual patient and not the family or community
- Lack of recognition of public health measures
- High staff turnover

600 AIC

Provide Increased and Sustainable Funding for Healthy Homes

Goal #6 addresses the need to integrate health into affordable housing efforts, to capture future savings to finance current work and to coordinate across sectors and funding types. Sustainability for healthy homes means the capacity to support and maintain healthy homes activities over time. This requires long-term strategies such as building on existing partnerships and capacity, leveraging funding, and coordinating existing investments in healthy housing.

Goal 6 Strategy 1

Support and expand funding for housing rehabilitation and new construction for low and moderate income families from existing sources of local, state and federal sources

 Success Indicators \$35 million for housing in 2012 bonding bill Through the Consolidated State RFP and regional partnerships funders establish common requirements MN has long track record of secure federal housing funds and state dollars dedicated to housing Lack of strong connections between housing providers and public health providers (policy, funding, service delivery) Reduction in federal funding for housing and healthy homes. Challenging housing and finance markets More healthy homes produced through womes produced through housing rehabilitation, new construction and specific mitigation programs Identify network of housing funders, providers and advocates Identify network of housing funders, providers and advocates Develop joint legislative agenda and strategy and work it Celebrate success! MN Hausional Association of Housing and Redevelopment officials (NAHRO) Family Housing Fund (FHF)/ Greater Minnesota Housing Fund (GMHF) Develop joint legislative agenda and strategy and work it Celebrate success! MR Housing Finance Agency Faith based organizations CDC Non profits Alliance for HH&C Media Policy makers Low/moderate income families with identified housing/public health needs Health care organizations and foundations Local and state public health improvements made 				
 2012 bonding bill Through the Consolidated State RFP and regional partnerships funders establish common requirements MN has long track record of secure federal housing funds and state dollars dedicated to housing Lack of strong connections between housing providers and public health providers (policy, funding, service delivery) Reduction in federal funding for housing and healthy homes. Challenging housing and through housing rehabilitation, new construction and specific mitigation programs through housing rehabilitation, new construction and specific mitigation programs through housing rehabilitation, new construction and specific mitigation programs HH issues are integrated into existing funders, providers and advocates ldentify network of public health funders, providers and advocates Develop joint legislative agenda and strategy and work it Celebrate success! MN Housing Fund (FHF)/ Greater Minnesota Housing Fund (GMHF) Mreater Minnesota Housing Fund (GMHF) Mreater Minnesota Housing Fund (FHF)/ Greater Minnesota Housing Fund (GMHF) Mreater Minnesota Housing Fund (FHF)/ Greater Minnesota Housing Fund (GMHF) Mreater Minnesota Housing Fund (FHF)/ Greater Minnesota Housing Fund (FMF)/ Greater Minnesota Housing Fund (FMF) Mreater Minnesota Ho	Current Reality	Success Indicators	Action Steps	Possible Stakeholders
	 2012 bonding bill Through the Consolidated State RFP and regional partnerships funders establish common requirements MN has long track record of secure federal housing funds and state dollars dedicated to housing Lack of strong connections between housing providers and public health providers (policy, funding, service delivery) Reduction in federal funding for housing and healthy homes. Challenging housing and 	through housing rehabilitation, new construction and specific mitigation programs HH issues are integrated into existing funding sources for housing as evidenced through work specifications and scopes of work Number of housing units that meet MN Green Communities or other healthy housing standards as a result of housing rehabilitation or new construction Number of smoke free units Population health indicators show signs of improvement Elevated Blood Lead Level Asthma rates Trips/falls/slips Verify specific healthy homes	of housing funders, providers and advocates Identify network of public health funders, providers and advocates Develop joint legislative agenda and strategy and work it	 MN National Association of Housing and Redevelopment Officials (NAHRO) Family Housing Fund (FHF)/ Greater Minnesota Housing Fund (GMHF) MN Housing Finance Agency Faith based organizations CDC Non profits Alliance for HH&C Media Policy makers Low/moderate income families with identified housing/public health needs Health care organizations and foundations Local and state public health

Províde Increased and Sustaínable Funding for Healthy Homes

Goal 6 Strategy 2

Access new investments to improve health and housing conditions where there is an established return on investment (ROI) in terms health status and costs by changing health insurance reimbursement practices to allow for addressing healthy homes issues when medically appropriate.

Current Reality	Success Indicators	Action Steps	Possible Stakeholders
 HH interventions are not currently reimbursed such as: Mattress covers HEPA vacuums Remediation of housing hazards Assessments (note: this is technically possible but not approved in some public state plans) Home visits are reimbursed but they do not fully cover the real costs St Paul Health Partners can be used as a pilot project Some recognition by providers that reimbursement for HH activities is needed Incentive exists To prevent patient recidivism Affordable Health Care Act may be supportive of this strategy 	 Most providers allow for reimbursements Decreased hospitalizations and emergency department visits Population's health indicators improve over time Decrease in health care costs 	 Convene stakeholders with knowledge and experience to make the case Develop compelling case with pilot and other data Present case to health care purchasers, insurers, Council of Health Plans and DHS/MDH Incorporate into public awareness campaign 	 State and local public health associations –Council of Health Plans MDH DHS American Lung Association

900 AC

Províde Increased, Sustainable Funding for Healthy Homes

Goal 6 Coordinate investments and activities across sectors so that healthy homes improvements are leveraged

Current Reality	Success Indicators	Action Steps	Possible Stakeholders
 Some incentives are in place from HUD re: DOE/CDC Asthma & lead grants Coordinated across siloed funding programs Preferred sustainability status Public health and housing not well coordinated overall but some relationships are being established Lead poisoning prevention has a well established network that could be used as a platform Funding targets vary (e.g., funding for place/structures, funding for residents) 	documented ROI Documented ROI for people (health status) Documented ROI for structures (housing	 Collaborative partners convene to identify coordination opportunities, priorities Examine policies and practices for existing sources/programs Determine who is doing what in this area Identify and inventory practices which can be replicated or adapted in other communities Identify gaps and opportunities Research models in other states if they exist 	 Public health associations Housing providers Public and private housing associations Health insurance foundations MDH/DHS

Províde Increased and Sustainable Funding for Healthy Homes

Obstacles

Participants identified the following obstacles to achieving this goal.

- Funding sources are fragmented with different requirements and scopes of work
- Split between funders of structures and of services (dwellings or people)
- Health payers do not pay for environmental assessments and interventions even when they benefit from reduced medical expenses
- Variations in program criteria, eligibility standards, and allowable activities
- · Federal limits on what can be used for matching funds
- · Lack of knowledge about what is funding resources are available
- Concerns about waste and abuse of funds
- Misinformation about how to address unhealthy conditions in homes

Zoal Zoal

Ensure Evaluation Infrastructure and Documented Outcomes

According to CDC, effective program evaluation is a systematic way to improve and account for public health actions and involves procedures that are useful, feasible, ethical, and accurate. Goal #7 ensures that interventions are being effective at improving the home environment and decreasing adverse health events. Additional information on Evaluation is in Section 7 of this HH Plan.

Goal 7 Define Healthy Homes Goals and Metrics Strategy 1

Ť						
0 () (Current Reality	Success Indicators	Action Steps Possible Stakeholders			
	 Goals and metrics are now program-specific defined Many programs have good outcome measures Evaluations are not linked to each other "Population" based outcomes must be extrapolated Evaluation processes exist but they are scattered 	 Evaluation plans in place for all elements of the strategic plan Health (population) and housing (structural) impacts and data sources are integrated Minimum number of common outcomes/data elements Clear definition of HH and indicators, based on NCHH 7 principles and Healthy Environment Note: this is related to a "One stop shop" as data should be available from a centralized location.	 Describe the healthy homes initiative so that the overall impact on multiple sectors is clearly portrayed Review goals and metrics in use by other programs and other states Define HH indicators and metrics for Minnesota Create reporting systems for these MDH U of M Minnesota Department of Commerce Department of Labor and Industry (DOLI) Real Estate industry Housing Minnesota Housing Finance Agency (MHFA) Pollution Control Agency (PCA) Local public health departments (LPH) 			
٠ ـ						

Ensure Evaluation Infrastructure and Documented Outcomes

Goal 7 Strategy 2 Draw from Lead, Asthma, and Safety/Unintentional Injury Data

Current Reality	Success Indicators	Action Steps	Possible Stakeholders
 Lead, Asthma and Unintentional Injury programs have "mature and proven" indicators, metrics and patterns Other HH conditions do not necessarily have mature evaluation structures/ indicators 	 Each housing condition has a established definition of success Document and communicate what we know about these priority health issues to make the case for HH Development of a cohesive evaluation plan 	 Show what we know about HH successes in these three areas, in Minnesota and elsewhere, in one place Create an evaluation template for healthy homes based on these established metrics Ensure that each housing condition has defined success indicators 	SRCU of MBuilding Professionals

30AL

Ensure Evaluation Infrastructure and Documented Outcomes

Goal 7 Strategy 3 Ensure that each goal has an evaluation plan

Current Realit	y S	uccess Indicators	Action Steps	Possible Stakeholders
 Evaluation plans exist that can be used for a evaluation plan A lot of information erelated to HH but it is connected 	HH HH • Ider eval	luation plans built in to all activities ntify and integrate "core" uation elements	Establish evaluation plans for each goal that connects to the overall mission Ensure that these plans are implemented	Identify lead agencies and individuals to be responsible for specific elements of the evaluation plan

Obstacles

Participants identified the following obstacles to achieving this goal.

- Lack of clear definitions of healthy homes activities and expected outcomes
- Lack of consensus on what is important to evaluate
- The difficulty of measuring and comparing impacts in multiple sectors
- The difficulty of measuring non-financial benefits
- Lack of baselines

7 Evaluation

Minnesota has strong data and evaluation capacity across the state that can help support the ongoing evaluation of strategies outlined in this plan. Resources include, but are not limited to:

- **Minnesota's Public Health Data Access System**, which includes query and mapping functions for data on air quality, asthma, birth defects, cancer, carbon monoxide poisoning, bio-monitoring, childhood immunizations, childhood lead poisoning, chronic obstructive pulmonary disease, drinking water quality, environmental tobacco smoke, heart attaches, and reproductive and birth outcomes. At: https://apps.health.state.mn.us/mndata/
- **Minnesota's Fire Reporting System**, which tracks detailed data on the incidents to which Minnesota's fire departments respond to each year. At: http://www.mnfirereport.net/
- Minnesota Housing Partnership, which compiles data on housing affordability trends and presents housing profiles by county and region. At: http://www.mhponline.org/
- **Minnesota Compass**, a social indicators project that tracks trends in education, economy and workforce, health, housing, and public safety across the state, by region, and by county, city, and neighborhood where possible. At: http://www.mncompass.org/
- Survey of the Health of All the Population and the Environment (SHAPE), a series of nationally recognized surveys collecting information on the health of Hennepin County residents and the factors that affect their health.

Evaluation efforts will focus specifically on ensuring evaluation infrastructure and documenting outcomes. Obstacles to achieving that goal include:

- Lack of clear definitions of healthy homes activities and expected outcomes
- Lack of consensus on what is important to evaluate
- The difficulty of measuring and comparing impacts in multiple sectors
- The difficulty of measuring non-financial benefits
- Lack of baselines

The strategies recommended to implement the evaluation infrastructure are:

- Define Healthy Homes Goals and Metrics
- Draw from Lead, Asthma and Safety/Unintentional Injury Data
- Ensure that each goal has a detailed evaluation plan

Action steps to implement evaluation strategies and success indicators for each strategy are in Section 6: Mission, Vision and Strategies. In addition, the detailed action plans developed for each of the seven Goals included in Section 6 outline. For the most part, success indicators describe expected outputs. These are clearly important to measure, but not sufficient. It will also be critical to measure outcomes. Three ways of defining outcomes were identified in the strategic planning process. They are:

- 1. Population health indicators, for example:
 - Elevated blood lead levels
 - Asthma rates
 - Trips/falls/slips
- 2. Documenting impacts of healthy homes interventions on health care costs
- 3. Documenting Return on Investment (ROI), including returns on health status and housing impacts.

There have been numerous research and evaluation projects that have conducted some type of outcome measurement. However; goals and metrics are typically defined by specific programs or organizations. Minnesota will need to work to connect existing information, data, and evaluation resources in order to move from evaluating program outcomes to examining population outcomes and ROI. There will need to be specific investment in epidemiology focused on healthy homes.

Success indicators outlined for each goal, accompanied with strategies identified in Goal 7, build the foundation of an evaluation plan for Minnesota's healthy homes efforts. Across all goals, the following steps will be critical to ensuring effective evaluation:

- Building on established, "mature and proven" indicators, metrics, and patterns, such as those already established for the Lead, Asthma, and Unintentional Injury programs in Minnesota;
- Using existing data and evaluation outcomes to help build the case for investments in healthy homes. Existing data on lead poisoning prevention, asthma treatment, injury prevention, and radon mitigation demonstrate benefits that exceed costs and can be used to advocate for healthy homes investments across Minnesota.
- Building upon and leveraging existing data and evaluation capacity across state agencies, local agencies, academic institutions, and community-based organizations;
- Establishing agencies or coalitions responsible for monitoring progress on the strategic plan;
- Developing detailed evaluation plans at the outset of any new healthy homes strategies to ensure comprehensive evaluation;
- Documenting a wide range of outcomes, including partnerships, integration of healthy homes efforts into other programs and services, knowledge changes, policy changes, health outcomes, and ROI;
- Making data and evaluation efforts accessible for use by the public to provide residents, community-based originations, and other agencies with the data necessary to support healthy homes efforts in Minnesota.

SECTION Sustainability

A diverse set of resources and programs exist that will help sustain healthy homes in Minnesota. The HH Plan establishes a collective vision and collaborative strategies to achieve healthy homes for all Minnesotans, and lays the groundwork for maintaining and expanding healthy homes efforts across the state.

Sustainability for healthy homes means the capacity to support and maintain healthy homes activities over time. This requires long-term strategies such as building on existing partnerships and capacity, leveraging funding, and coordinating existing investments in healthy housing. The top strategies for sustaining healthy homes efforts are:

- 1. Support and expand funding for housing rehabilitation and new construction for low and moderate income families from existing local, state and federal sources. Application of healthy homes standards to investments in rehabilitation and new construction is a core sustainability strategy. For example, the adoption of Minnesota Green Communities standards by the Minnesota Housing Finance Agency (MHFA) means that healthy homes principles are met in every unit that receives MHFA funds.
- **2.** Access new investments to improve health and housing conditions. Where there is an established ROI in terms of health status and costs, changing health insurance reimbursement practices to allow for addressing healthy homes issues when medically appropriate will be effective. There also must be mechanisms in place to capture some of the savings to pay for the cost of healthy homes interventions.
- 3. Coordinate investments and activities across sectors so that healthy homes improvements are leveraged. For example, if the people doing home visits for public health agencies have the training to screen for unhealthy conditions and knowledge about resources to address the problems they identify then health and housing agencies can complement each other's efforts.

In addition to these three priority strategies, Minnesota will also need to focus on the four healthy homes issues for which cost effective interventions are well established: lead poisoning prevention, asthma trigger reductions, radon mitigation, and injury prevention. Even when cost effectiveness and ROI are established, however, it still may be difficult to capture future savings to finance currently needed services. For example, radon mitigation reduces lung cancer several decades into the future. In addition, some of the benefits of healthy homes are not monetary. Fully monetizing what a symptom free day for a person with severe asthma is worth is difficult.

The CDC Healthy Homes and Lead Poisoning Prevention Program, which funded this planning effort, was severely reduced in 2012. Lost federal funding will significantly impact resources available to MDH to promote healthy homes. Even though the healthy homes program is expected to operate in coordination with established programs and funding streams, resources are still needed to organize meetings, award and manage grants, develop guidelines, and respond to

inquiries. Resources are also needed for staff to perform evaluation, estimates of ROI, data collection/assessment, and facilitation of connections to available services.

Fortunately there is a growing understanding of the impact of unhealthy housing, the critical role housing plays in addressing health and educational disparities, and the importance of addressing home environments to improve certain health conditions. The creation of the Alliance and active response to creating the HH Plan reflects this growing interest.

Finally, healthy housing is not a program but a way of doing business so that healthy housing is the expectation. The recommendations in this plan provide all stakeholders with action steps they can take to create the expectation of healthy homes for everyone.



References

Advisory Committee on Childhood Lead Poisoning Prevention. (2012). Low Level Lead Exposure Harms Children: A Renewed Call for Primary Prevention. Available at: http://www.cdc.gov/nceh/lead/ACCLPP/Final_Document_030712.pdf.

American Lung Association. (2011). *Charles D. Connor Appropriations Testimony (Department of Health and Human Services - Summary of Programs) to the U.S. House of Representatives, Subcommittee on Labor, Health and Human Services and Education*. Retrieved August 14, 2012, from http://www.lung.org/get-involved/advocate/advocacy-documents/connor-appropriations-testimony.pdf

Centers for Disease Control and Prevention. (2011, December 19). *Web-Based Injury Statistics Query and Reporting System*. Retrieved February 24, 2012, from http://www.cdc.gov/injury/wisqars/index.html

Chandramouli, K., Steer, C., Ellis, M., & Emond, A. (2009). Effects of early childhood lead exposure on academic performance and behaviour of school age children. *Archives of Disease in Childhood*, 94 (11), 844-848.

Eggleston, P., Butz, A., Rand, C., Curtin-Brosnan, J., Kanchanaraksa, S., Swartz, L., et al. (2005). Home environmental intervention in inner-city asthma: A randomized controlled trial. *Annals of Allergy, Asthma, and Immunology*, 95 (6), 496-497.

Fewtrell, L., Pruss-Ustan, A., Landrigan, P., & Ayuso-Mateos, J. (2004). Estimating the global burden of disease of mild mental retardation and cardiovascular diseases from environmental lead exposure. *Environmental Research*, 94, 120-133.

Gould, E. (2009). Childhood lead poisoning: conservative estimates of the social and economic benefits of lead hazard control. *Environmental Health Perspectives*, 117 (7), 1162-1167.

Kercsmar, C. M., Dearborn, D. G., Schluchter, M., Xue, L., Kirchner, H. L., Sobolewski, J., et al. (2006). Reduction in asthma morbidity in children as a result of home remediation aimed at moisture sources. *Environmental Health Perspectives*, 114 (10), 1574-1580.

Kinde, M. (2011). Injury Trends, MN. *3rd Annual Childhood Injury Summit*. Saint Paul, MN: Available at: http://www.minnesotasafetycouncil.org/safekids/summit/2011/MinnesotaChildhoodInjuryDataBehindtheNumbers.pdf.

Minnesota Department of Health. (2012). *Asthma in Minnesota: 2012 Epidemiology Report*. St. Paul, MN: Minnesota Department of Health.

Minnesota Department of Health. (2000-2008). *Carbon Monoxide (CO) Poisoning*. Retrieved February 24, 2012, from https://apps.health.state.mn.us/mndata/co

Minnesota Department of Health. (Undated). *Chronic Obstructive Pulmonary Disease*. St. Paul, MN: Minnesota Department of Health.

References

Minnesota Department of Health. (2009). *Minnesota Public Health Data Access: COPD Query*. Retrieved February 24, 2012, from https://apps.health.state.mn.us/mndata/copd_query

Minnesota Department of Health. (2000-2006). *Minnesota Public Health Data Acess: Childhood Lead Poisoning Query*. Retrieved February 24, 2012, from https://apps.health.state.mn.us/mndata/lead_query

Minnesota Department of Public Safety. (2009). *Fire in Minnesota: Fire Reporting System*. Available at: https://dps.mn.gov/divisions/sfm/mfirs/Documents/Fire%20in%20Minnesota/Fire_in_MN_2009.pdf: Minnesota Department of Public Safety.

Miranda, M., Kim, D., Galeano, M., Paul, C., Hull, A., & Morgan, S. (2007). The relationship between early childhood blood lead levels and performance on end-of-grade tests. *Environmental Health Perspectives*, 115 (8), 1242-1247.

Miranda, M., Maxson, P., & Kim, D. (2010). Early childhood lead exposure and exceptionality designations for students. *International Journal of Child Health and Human Development*, 3 (1), 77-84.

Mudarri, D., & Fisk, W. (2007). Public health and economic impact of dampness and mold. *Indoor Air*, 17, 226-35.

National Center for Healthy Housing. (2009). *Housing Interventions and Health: A Review of the Evidence*. Columbia, MD: National Center for Healthy Housing.

National Center for Healthy Housing. (Undated). *Pesticides*. Retrieved August 13, 2012, from National Center for Healthy Housing: http://www.nchh.org/What-We-Do/Health-Hazards--Prevention--and-Solutions/Pesticides.aspx

Portier, C. (2012). The Latest Science on Lead's Impacts on Children's Development and Public Health. *Testimony before the Committee on Environment and Public Works*, United States Senate . Available at: http://epw.senate.gov/public/index.cfm?FuseAction=Files.View&FileStore_id=c7b84ff9-468a-4d92-8adc-c84aee2e6ff1.

Runyan, C., Casteel, C., Perkis, D., Black, C., Marshall, S., Johnson, R., et al. (2005a). Unintentional injuries in the home in the United States Park I: Mortality. *American Journal of Preventive Medicine*, 28, 73-79.

Runyan, C., Perkis, D., Marshall, S., Johnson, R., Coyne-Beasley, T., Waller, A., et al. (2005b). Unintentional injuries in the home in the United States Part II: Morbidity. *American Journal of Preventive Medicine*, 28, 80-87.

U.S. Census Bureau. (2010). *American Community Survey*. Retrieved February 24, 2012, from http://www.census.gov/acs/www/

U.S. Census Bureau. (2010). *American Fact Finder*. Retrieved February 24, 2012, from http://factfinder2.census.gov/

References

- U.S. Census Bureau. (2009). *American Housing Survey for the Minneapolis-St. Paul Metropolitan Area: 2007.* Washington, DC: U.S. Census Bureau.
- U.S. Department of Housing and Urban Development. (2011). *The Healthy Homes Program Guidance Manual*. Washington, DC: U.S. Department of Housing and Urban Development.
- U.S. Environmental Protection Agency. (2003). *EPA Assessment of Risks from Radon in Homes*. Washington, DC: U.S. Environmental Protection Agency.
- U.S. Environmental Protection Agency. (2004). *Pesticides industry sales and usage: 2000 and 2001 market estimates*. Washington, DC: U.S. Environmental Protection Agency.
- U.S. Environmental Protection Agency. (Undated). *Radon Health Risks*. Retrieved August 14, 2012, from http://www.epa.gov/radon/healthrisks.html

APPENDIX A: MINNESOTA HEALTHY HOMES SNAPSHOT

Summary of demographics, housing quality, and housing related health outcomes

	Minnesota	United States
Population ¹	2010	2010
Total population	5,303,925	308,745,538
% of households with 1 or more child	31.6%	33.1%
% of households with 1 or more elderly resident	22.8%	24.8%
Socioeconomic Characteristics ¹		
Per capita income	\$28.563	\$26,059
% completed high school or higher	91.8%	85.6%
% of families below poverty level	7.5%	11.3%
% of individuals below poverty level	11.6%	15.3%
Race/Ethnicity ¹		
% Hispanic or Latino	4.7%	16.3%
% Black or African American	5.2%	12.6%
% White	85.3%	72.4%
% American Indian and Alaska Native	1.1%	0.9%
% Asian	4.0%	4.8%
% Other or two or more races	4.3%	9.3%
Other Social Characteristics ¹		
% foreign born	7.1%	12.9%
% speak language other than English at home	10.5%	20.6%
Housing Characteristics ²		
# of total housing units	2,347,201	131,704,730
# of occupied housing units	2,087,227	116,716,292
% of homes built prior to 1950	23%	19%
% renter occupied	27%	35%
Pests (occupied units) ³	Minneapolis-St. Paul Metro Only	
# and % of homes with signs of rats	1,300 (0.1%)	760,000 (0.7%)
# and % of homes with signs of mice	75,200 (6.1%)	6,052,000
Structural Deficiencies (occupied units) ⁴	Minnoanalia Ct Daul	(5.5%)
structural benciencies (occupied units)*	Minneapolis-St. Paul Metro Only	
Water leaks from outside structure	124,500 (10.1%)	11,347,000 (10.3%)
Interior leaks	97,000 (7.9%)	8,785,000 (7.9%)
Broken plaster/peeling paint	24,500 (2.0%)	2,186,000 (2.0%)
Housing-Related Health Outcomes	2006	
% of children with elevated blood lead levels	0.49%	0.36%
Asthma hospitalization rate among children ages 0-4 per 10,000	18.0	
Age-adjusted unintentional injury hospitalization rate per 100,000	479.82	
Age-adjusted carbon monoxide death rate per 100,000	0.28	0.15

MINNESOTA HEALTHY COMMUNITIES SNAPSHOT

Summary of neighborhood quality and built environment related health outcomes

	Minnesota	United States
Percent of Residents Paying ≥ 30% of Income for Housing ⁵	2010	2010
Among owners	28%	30%
Among renters	50%	53%
Foreclosures ³⁷	2011	2010
Number of foreclosures	21,298	2,900,000
Homelessness ^{37,6}	2009	2006
Estimated number of homeless individuals on a single night	13,100	744,313
Safety ⁷	2009	
% of adults rating walking on their street as "unsafe" after dark	11.7%	
Commute Mode and Time ⁸	2010	2010
% drive alone	78.2%	76.6%
% carpool	8.5%	9.7%
% use public transportation	3.5%	4.9%
% walk or bicycle	3.5%	3.3%
Mean travel time to work	22.9 minutes	25.3 minutes
% of workers with no vehicle available	2.4%	4.4%
Obesity ^{9,10}	2006	2010
% of adults that are obese	25%	33.8%
% of children and adolescents that are obese		17%
Air Quality ¹¹	2010	
$\%$ of days exceeding the 24-hour PM $_{2.5}$ National Ambient Air Quality Standard	3.5%	

BUILDING ON ASSETS AND SUCCESSES

This document presents an overview of key health, housing, and community indicators related to healthy homes and communities and is intended to provide a snapshot of successes and opportunities as Minnesota develops its Healthy Homes Strategic Plan. This plan is a tool for creating a common agenda, shared measurement systems and mutually reinforcing activities that will tie together the activities of scores of local entities across the state.

The state of Minnesota has a wide array of assets to support healthy homes and communities, including housing, health, and community programs that help residents identify and address home health and safety hazards. Minnesota has strong leadership at the state level, strong capacity at the local level, and existing statewide collaborative networks such as the Alliance for Healthy Homes and Communities project. The combination of available expertise, willingness to collaborate and try new approaches, and commitment to using valid scientific data to target and evaluate hazard reduction efforts gives Minnesota a strong team to promote healthy housing across the state. By working together, much can be accomplished.

Minnesota has also demonstrated tremendous success through its existing healthy homes and communities efforts. The state dramatically increased screening for lead poisoning in the last decade. Over 76% of the children born in 2006 were tested for lead poisoning prior to 36 months of age, compared to only 42.2% of children born in 2000. Minnesota's injury prevention efforts have also resulted in a 38% decline of the unintentional injury mortality rate for children ages 0-14 between 1990 and 2008. Minnesota's smoke-free policy adoption resulted in a 10.5% decline between 2003 and 2007 in the number of Minnesotans exposed to secondhand smoke at any location. All new homes must be constructed with appropriate mitigation infrastructure to reduce exposure to radon.

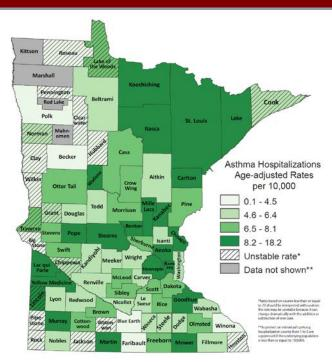
Minnesota is the sixth healthiest state in the country, and was among the top 10 states on 13 of the 22 measures in the *2011 America's Health Ranking*. According to the health rankings, Minnesota has "a high rate of high school graduation with 86.5 percent of incoming ninth graders who graduate within four years, a low occupational fatalities rate at 2.8 deaths per 100,000 workers, a low rate of uninsured population at 8.7%, a low premature death rate with 5,382 years of potential life lost before age 75 per 100,000 population, a low rate of deaths from cardiovascular disease at 206.3 deaths per 100,000 population and few poor physical health days per month at 2.9 days in the previous 30 days." Minnesota is seeing increases in physical activity and non-motorized transportation. For example, bicycling in the Twin Cities has increased by 52% since 2007, and walking by 18%.

As Minnesota implements its Healthy Homes Strategic Plan, it can build on these existing assets and public health successes. The challenges are great, but the rewards are even greater. Identifying the state's strengths and implementing best practices will ensure that Minnesota is able to create and maintain safe and healthy homes and communities for all Minnesotans.

PROMOTING RESPIRATORY HEALTH

Asthma is a chronic disease in which the airways of the lungs become inflamed or narrowed, resulting in disruptions to normal breathing patterns and significant health consequences. Rates of asthma have nearly doubled in the United States over the last few decades. One in fourteen children and one thirteen adults in Minnesota report that they currently have asthma. It is estimated that asthma in Minnesota costs \$240 million in hospitalizations, emergency department visits, office visits, and medications, and an additional \$181 million in lost school and work days, for a total economic impact of \$421 million in one year. In Minnesota, children less than 5 years old have the highest rate of hospitalizations and emergency department visits.

Chronic obstructive pulmonary disease (COPD) is the fourth-leading cause of death in the United States. COPD may be exacerbated by environmental exposures, including tobacco smoke and air pollutants. The highest COPD hospitalization rates are seen among older adults. In Minnesota, adults ages 75-84 have the highest COPD hospitalization rates (91.9 per



Source: Minnesota Department of Health, 2006-2008

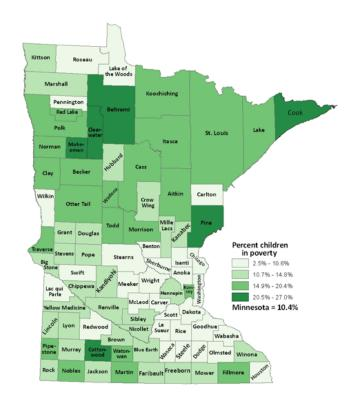
	Minnesota	United States
	2010 (Adult)	2010
Lifetime asthma among children ages 0-17	8.7%	13.5%
Current asthma among children ages 0-17	7.0%	8.4%
Lifetime asthma among adults	10.9%	13.8%
Current asthma among adults	7.6%	8.6%
Asthma Hospitalizations ¹⁴	2009	2007-2008
Age-adjusted asthma hospitalization rates per 10,000	7.5	15.2
Asthma hospitalization rate among children ages 0-4 per 10,000	18.0	
Chronic Obstructive Pulmonary Disease (COPD) ¹⁵	2009	2007
Age-adjusted COPD hospitalizations per 10,000 residents aged 25 and older	31.5	
Age-specific rate of COPD hospitalizations per 10,000 people (65-75, 75-84, 85+)	56.0/91.9/80.4	

PREVENTING LEAD POISONING

Housing conditions associated with increased risk of lead poisoning include chipping, peeling, and flaking paint on the exterior and interior of a home; paint on friction-impact surfaces such as windows, doors, stairs, and railings; water leaks, moisture problems; and renovation of old houses without proper use of lead-safe work practices and clean-up. Young children living at or below the poverty line who reside in older housing are at greatest risk for lead poisoning.

Of children born between 2000 and 2006 in Minnesota, nearly 300,000 were tested for lead poisoning. Of these children, 2,651 were found to have a blood lead level of 10 micrograms per deciliter (μ g/dL) or greater. Minnesota has a slightly higher rate of lead poisoning compared with the national average. In Minnesota, 0.49% of children born in 2006 had an elevated blood lead level (EBLL), compared to 0.36% of children in the U.S. in 2009-2010.

Minnesota has made great strides in increasing screening for lead poisoning in recent years. Over 76% of the children born in 2006 were tested for lead poisoning prior to 36 months of age, compared to only 42.2% of children born in 2000.



Young children living at or below the poverty line who reside in older housing are at greatest risk for lead poisoning.

Data Source: United States Census, 2000

	Minnesota	United States
Screening ¹⁶	2000-2006	
Children tested for lead poisoning by 36 months	61.4%	
Childhood Lead Poisoning ^{17,18}	2006	2009-2010
% of children under age 6 with EBLL (≥10 µg/dL)	0.49%	0.36%
% of children under age 6 with BLL ≥ 15 µg/dL	0.22%	
Housing Risk Factors ¹⁹	2010	2010
Percent of housing built before 1950	22.9%	19.2%
Child Risk Factors ²⁰	2010	2010
% of children under five years of age living in poverty	17.2%	25%

IMPROVING IN-HOME SAFETY

An estimated one-third of all injuries in the U.S. occur in the home. Between 1990 and 2008, the unintentional injury mortality rate for children ages 0-14 in Minnesota declined by 38%. Falls remain the leading cause of emergency department-treated injury for children in Minnesota. Additionally, the unintentional fall death rate among adults ages 65 and older in Minnesota is substantially higher than the rate in the U.S., 84.19 compared to 48.72.

Fire Deaths in Residential Dwellings in Minnesota, 2011

No smoke alarms present	4	9%	7%
Inoperable smoke alarms present	9	20%	16%
Working smoke alarms present	12	27%	21%
Unknown if alarms present/working	10	22%	18%
Not a factor/suicides, explosions, etc.	10	22%	18%
Total fire deaths in dwellings	45	100%	80%

Source: Minnesota Department of Public Safety, Fire Reporting System

Between 2010 and 2011, the number of fire deaths in Minnesota increased by 44%. Of the 56 fire fatalities in Minnesota in 2011, 80% occurred in residences. Smoke alarms, which have been required in every dwelling in Minnesota since 1993, were absent or inoperable in 29% of the residential fire deaths in 2011. In another 22%, it was not possible to determine if a smoke detector was present or operating.

	Minnesota	United States
Unintentional Injury ^{21,22}	2010	2009
Age-adjusted unintentional injury death rate per 100,000	36.06	37.17
Unintentional injury death rate, children 0-19 per 100,000	8.38	10.73
Age-adjusted unintentional injury hospitalization rate per 100,000	479.82	
Falls ^{23,24}	2010	2009
Age-adjusted unintentional fall death rate per 100,000	12.32	7.44
Unintentional fall death rate, adults ≥65 per 100,000	84.19	48.72
Age-adjusted unintentional fall hospitalization rate per 100,000	280.3	
Age-adjusted unintentional fall ER/ED visit rate per 100,000	1722.83	
Fires ^{25,26}	2011	2009
Unintentional residential fire deaths per 100,000	0.35	0.76
% of fire deaths where smoke detector was absent or not working	29%	
Number of fire deaths	56	
Poisoning ²⁷	2009	2009
Unintentional poisoning deaths per 100,000	7.07	10.29

CREATING DRY, PEST- AND CONTAMINANT-FREE HOMES

Pests and mold can exacerbate asthma and contribute to allergies and other respiratory illnesses. Exposure to mold and dampness within homes contributes to an estimated 21% of all asthma cases in the United States.44 American Housing Survey (AHS) data provide a snapshot of housing quality nationally; however the survey only focuses on metropolitan statistical areas. AHS data for the Minneapolis-St. Paul metro area demonstrate that over 10% of housing units have water leaks from the outside, and nearly 8% have interior leaks. Minneapolis-St. Paul metro residents report slightly higher rates of signs of mice than the U.S. average, and lower rates of signs of rats. Gases in indoor air such as carbon monoxide (CO) and radon pose threats to health, including accidental death and increased risk of cancer. Unintentional CO poisoning is preventable. However, approximately 131 Minnesota

CO Poisoning Emergency Department Visits in Minnesota, by Age

Source: Minnesota Department of Health

residents died from unintentional, non-fire related CO poisoning between 2000 and 2008. During the same time period, there were approximately 35 hospitalizations and 250 emergency department visits each year for unintentional, non-fire related CO poisoning.

In 2011, a little over a third (39%) of all nonsmoking youth reported being exposed to environmental tobacco smoke (ETS) in the same room or car as a smoker in the past week.

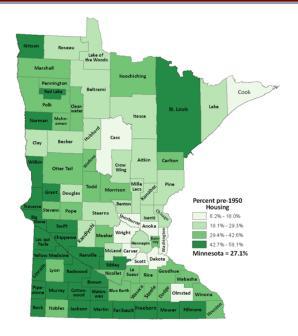
	Minnesota	United States
Pests ²⁸	Minneapolis- St. Paul Metro	
Signs of rats	1,300 (0.1%)	760,000 (0.7%)
Signs of mice	75,200 (6.1%)	6,052,000 (5.5%)
Mold and Moisture ²⁹	Minneapolis-St. Paul Metro only	
Water leaks from outside structure	124,500 (10.1%)	11,347,000 (10.3%)
Interior leaks	97,000 (7.9%)	8,785,000 (7.9%)
Carbon Monoxide ^{30,31}	2008	1999-2004
Age-adjusted carbon monoxide death rate per 100,000	0.28	0.15
Age-adjusted carbon monoxide hospitalization rate per 100,000	0.8	
Age-adjusted carbon monoxide ER/ED visit rate per 100,000	6.5	
Environmental Tobacco Smoke ³²	2011	
Nonsmoking youth exposed to ETS (same room or car)	39%	

IMPROVING HOUSING QUALITY

Homes that are poorly constructed or maintained can have a significant impact on the health and safety of residents. Risk factors associated with poor housing quality and increased risk of housing-related illness include age of housing, poverty, geographical location, age of residents, and race and ethnicity.

Across the state, 27.1% of Minnesota's housing stock was built prior to 1950, and an additional 6.6% was built between 1950 and 1979. Many counties in southwestern Minnesota have higher percentages of pre-1950 housing than other parts of the state.

Low-income populations and communities of color suffer disproportionately from housing quality concerns. For example, Minnesotans enrolled in Medicaid and non-white Minnesotans are significantly more likely to experience household crowding.



Age of housing is a risk factor associated with increased risk of housing-related illness.

Data Source: United States Census, 2000

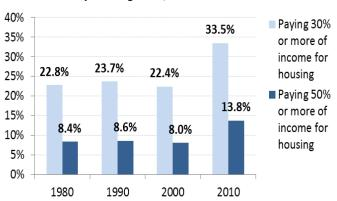
	Minnesota	United States
Housing Characteristics ³³	2010	2010
# total housing units/# of occupied housing units	2,348,242/ 2,091,548	131,791,065/ 114,567,419
	27%	35%
Structural Deficiencies ³⁴	2007	
Broken plaster/peeling paint	24,500 (2.0%)	2,186,000 (2.0%)
Open cracks and holes in walls	48,400 (3.9%)	5,310,000 (4.8%)
Heating equipment breakdown	27,000 (2.2%)	2,655,000 (2.4%)
Moderate physical problems	17,800 (1.4%)	3,965,000 (3.6%)
Severe physical problems	19,100 (1.6%)	1,806,000 (1.6%)
Household Crowding ³⁵	2003	
Ratio of number of people living together to the number of rooms in a housing unit, percent with >1 person per room	8.1%	
Medicaid	16.9%	
White, non-Hispanic	2.8%	
Black, non-Hispanic	23.4%	
Hispanic	33.1%	
• Other	33.5%	

PROMOTING HOUSING CHOICE

The shortage of affordable housing across the United States has substantial implications for health and well-being. It limits families' and individuals' choices about where they live. As a consequence, lower-income families are frequently forced to live in unhealthy housing located within unsafe neighborhoods with higher poverty rates and fewer resources such as education and employment.⁴¹

Unaffordable housing can also prevent families from meeting their basic needs such as nutrition and health care, and can result in housing instability and homelessness. Fifty percent (50%) of renters and 28% of homeowners in Minnesota are burdened by housing costs. paving 30% or more of their

Proportion of Households Burdened by Housing Costs, Minnesota



Sources: 1980 & 1990: National Historical Geographic Information System (NHGIS); 2000 Decennial Census: 2010 American Community Survey.

income for housing. The proportion of households burdened by housing costs has risen across the state over the last three decades. Between 1980 and 2010, the proportion of households in Minnesota paying 30% or more of their income for housing rose from 22.8% to 33.5%, and the proportion of households paying 50% or more of their income for housing rose from 8.4% to 13.8%. The national foreclosure crisis has had a significant impact in Minnesota, with over 21,000 homes going into foreclosure in 2011. Across the state, over 13,000 individuals were estimated to be homeless on a single night in 2009.

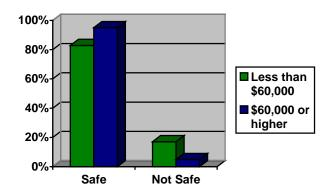
	Minnesota	United States
Percent of Residents Paying ≥ 30% of Income for	2010	2010
Housing ³⁶		1
Among owners	28%	30%
Among renters	50%	53%
Foreclosures ³⁷	2011	2010
Number of foreclosures	21,298	2,900,000
Homelessness ³⁷	2009	2006
Estimated number of homeless individuals on a single night	13,100	744,313

BUILDING HEALTHY COMMUNITIES

The physical design and quality of neighborhoods can influence resident health by affecting access to employment opportunities, public resources such as transportation, healthy foods, and recreational opportunities. Residence in high poverty neighborhoods is linked to increased mortality, poor child and adult physical and mental health, negative health behaviors, and limited access to resources such as education and employment.

Adults who consider their neighborhoods to be unsafe because of crime are less likely to be physically active than adults who consider their neighborhoods to be safe. In addition, safety is ranked as the most important factor in whether children are allowed to play outdoors.^{42, 43} In Minnesota, over 11% of adults consider their street to be unsafe after dark.

Adults' Sense of Safety While Walking on Their Street after Dark, By Income, Minnesota, 2009



Source: Minnesota Compass

	Minnesota	United States	
	2009		
% of adults rating walking on their street as "unsafe" after dark	11.7%		
Commute Mode and Time ³⁹	2010	2010	
% drive alone	78.2%	76.6%	
% carpool	8.5%	9.7%	
% use public transportation	3.5%	4.9%	
% walk or bicycle	3.5%	3.3%	
Mean travel time to work	22.9 minutes	25.3 minutes	
% of workers with no vehicle available	2.4%	4.4%	
Obesity ^{9,10}	2006	2010	
% of adults that are obese	25%	33.8%	
% of children and adolescents that are obese		17%	
Air Quality ⁴⁰	2010		
$\%$ of days exceeding the 24-hour $PM_{2.5}$ National Ambient Air Quality Standard	3.5%		

ENDNOTES

```
<sup>1</sup> U.S. Census Bureau. American Fact Finder: http://factfinder2.census.gov/
```

http://www.cdc.gov/obesity/data/trends.html

- 11 Minnesota Public Health Data Access, Air Quality: https://apps.health.state.mn.us/mndata/air
- ¹² Minnesota Department of Health Fact Sheet: Asthma in Minnesota. April 2011.
- ¹³ Centers for Disease Control and Prevention. Vital Signs: Asthma Prevalence, Disease Characteristics, and Self-Management Education - United States, 2001-2009. May 6, 2011. Morbidity and Mortality Weekly Report. 60 (17): 547-552.
- ¹⁴ Minnesota Public Health Data Access, Asthma Query:

https://apps.health.state.mn.us/mndata/asthma query

- 15 Minnesota Public Health Data Access, COPD Query: https://apps.health.state.mn.us/mndata/copd_query
- ¹⁶ Minnesota Public Health Data Access. Lead Poisoning Ouerv:

https://apps.health.state.mn.us/mndata/lead_query

¹⁷ Minnesota Public Health Data Access. Lead Poisoning Ouery:

https://apps.health.state.mn.us/mndata/lead_query

- ¹⁸ National Health Examination and Nutrition Survey, 2009-2010.
- ¹⁹ American Community Survey. 2010
- ²⁰ U.S. Census Bureau. American Fact Finder: http://factfinder2.census.gov/
- ²¹ CDC's Web-based Injury Statistics Ouerv and Reporting System:

http://www.cdc.gov/injury/wisgars/index.html

- ²² Minnesota Injury Data Access System: http://www.health.state.mn.us/injury/midas/index.cfm
- ²³ CDC's Web-based Injury Statistics Query and Reporting System:

http://www.cdc.gov/injury/wisgars/index.html

- ²⁴ Minnesota Injury Data Access System: http://www.health.state.mn.us/injury/midas/index.cfm
- ²⁵ CDC's Web-based Injury Statistics Query and Reporting System:

http://www.cdc.gov/injury/wisgars/index.html

- ²⁶ Fire in Minnesota: Fire Reporting System (2011), Minnesota Department of Public Safety:
- https://dps.mn.gov/divisions/sfm/mfirs/Documents/Fire%20in%20Minnesota/Fire In Minnesota 2011.pd
- f. CDC's Web-based Injury Statistics Query and Reporting System:

http://www.cdc.gov/injury/wisgars/index.html

- ²⁸ American Housing Survey, 2007, Table 2.7
- ²⁹ American Housing Survey, 2007, Table 2.7
- ³⁰ Minnesota Public Health Data Access, Carbon Monoxide Poisoning:

https://apps.health.state.mn.us/mndata/co

- ³¹ Centers for Disease Control and Prevention. Morbidity and Mortality Weekly Report. December 21, 2007; 56 (50); 1309-1312, http://www.cdc.gov/mmwr/preview/mmwrhtml/mm5650a1.htm.
- ³² Minnesota Public Health Data Access, Environmental Tobacco Smoke:

https://apps.health.state.mn.us/mndata/ets_vouth

- 33 American Communities Survey
- ³⁴ American Housing Survey (MSP). Tables 2.4, 2.6, and 2.7

² American Community Survey, 2010

³ American Housing Survey, 2007, Table 2.7

⁴ American Housing Survey, 2007, Table 2.7

⁵ Wilder Research: http://www.wilder.org/download.0.html?report=2293

⁶ National Coalition for the Homeless: http://www.nationalhomeless.org/factsheets/How_Many.html

⁷ Minnesota Compass – Fear of Crimes: http://www.mncompass.org/publicsafety/kev- measures.php?km=Fearofcrime#7-242-g

⁸ U.S. Census Bureau. American Fact Finder: http://factfinder2.census.gov/

⁹ Minnesota Department of Health. Minnesota Obesity Plan, 2008-2013.

¹⁰ Centers for Disease Control and Prevention. Overweight and Obesity Trends:

³⁶ Wilder Research: http://www.wilder.org/download.0.html?report=2293

http://www.mhponline.org/images/stories/docs/research/countyprofiles/2011/minnesota.pdf

³⁸ Minnesota Compass – Fear of Crimes: http://www.mncompass.org/publicsafety/key- measures.php?km=Fearofcrime#7-242-g

39 U.S. Census Bureau. American Fact Finder: http://factfinder2.census.gov/

- ⁴⁰ Minnesota Public Health Data Access, Air Quality: https://apps.health.state.mn.us/mndata/air-pm
- ⁴¹ Robert Wood Johnson Foundation. Issue Brief Series: Exploring the Social Determinants of Health. Housing and Health -May 2011. http://www.rwjf.org/files/research/sdohseries2011housing.pdf.
- ⁴² Centers for Disease Control and Prevention. Neighborhood safety and prevalence of physical inactivityselected states. MMWR Morb Mortal Wkly Rep. 1996; 48:143-146.
- ⁴³ Sallis JF, McKenzie TL, Elder JP, Broyles SL, Nader PR. Factors parents use in selecting play spaces for young children. Arch Pediatr Adolesc Med. 1997; 151(4):414-417.
- ⁴⁴ Mudarri, D., & Fisk, W. (2007). Public health and economic impact of dampness and mold. Indoor Air, 17, 226-35.

³⁵ CDC's Pregnancy Risk Assessment Monitoring System (PRAMS) Online Data: http://apps.nccd.cdc.gov/cPONDER/

³⁷ Minnesota Housing Partnership. Housing Affordability in Minnesota, 2011:

MINNESOTA HEALTHY HOMES

Strategic Plan



Sustainable Resources, Inc. 1081 Tenth Avenue Southeast Minneapolis, MN 55414 612-870-4255

Fax: 612-870-0729



Division of Environmental Health Environmental Surveillance and Assessment Environmental Impact Analysis Unit 625 Robert Street North PO Box 64975 St. Paul, MN 55164-0975 651-201-4928

TTY: 651-201-5797

If you require this document in another format, such as large print, Braille, or audio recording, call 651-201-4928.