

The Health of LGBQ Youth: A Two-Year Analysis

Daniel Fernandez-Baca | Director | Center for Health Statistics

March 26, 2018



Minnesota Student Survey (MSS)

- One of the longest running youth surveys in the nation
- A triennial survey that began in 1989
- An anonymous statewide school-based survey
- Asks students about their activities, opinions, behaviors and experiences on school climate, bullying, out-of-school activities, health and nutrition, emotional and mental health, relationships, substance use and more.



Minnesota Student Survey (MSS)

Purpose

- Provide data for program planning, evaluation, and to meet state and federal reporting requirements
- Address relevant issues confronting students
- Involve schools/other educational settings statewide and provide data for local use
- Monitor trends over time



7/26/2019

Minnesota Student Survey (MSS)

- Partnership of 4 Minnesota state agencies:
 - Department of Education
 - Department of Health
 - Department of Human Services
 - Department of Public Safety



Survey Coordination and Administration

- Population-based survey for students in grades 5, 8, 9, 11 and in non-traditional learning settings
- Grades surveyed changed from the past, which had been grades 6, 9 and 12
 - Concerns about 12th grade data quality
- Maintains 3 year interval between grades
- Retains 9th grade for trending purposes



Survey Coordination and Administration

- Building level choice of two modes of administration offered in 2016
 - Pencil-paper bubble survey scanned
 - Online electronic survey
- Uniform instructions, checklist provided
- Schools/facilities administer the survey
- January-May administration
- Takes one class period to administer



District Participation in the 2016 MSS

- District participation rate:
 - In 2016, 282 out of 330 public school districts participated statewide (85%)
 - District participation over time:

1992	1995	1998	2001	2004	2007	2010	2013	2016
99%	92%	92%	91%	88%	91%	88%	84%	85%

Student Participation in the 2016 MSS

• Regular public schools:

Statewide numbers of MSS participants and participation rates

<u># students (% of enrolled)</u>

5 th grade:	41,865 (66%)
8 th grade:	44,983 (73%)
9 th grade:	45,309 (71%)
11 th grade:	36,576 (61%)

7/26/2019


Non-Participation in the 2016 MSS

- Reasons for non-participation of districts in 2016
 - Staff turnover: No specific person to take the lead, or new staff unfamiliar with the survey and its value
 - Districts conducting their own surveys
- Reasons for student non-participation within participating districts
 - Voluntary survey: Student chose not to participate
 - Parents didn't allow
 - Student was out of school on that day or at that time
 - Drop out

Rainbow Health Institute: Invisible Youth (2015)

• Numbers

- Socio/Economic Home Indicators
- Home Environment
- School Climate
- Education
- Community Engagement/Out of School Activities
- Mental Health
- Physical Health
- Behaviors



Analysis for this Presentation

- 9th and 11th graders were asked the following question:
 - "What is your biological sex?"
- 2016 MSS was the first year students were asked:
 - "Do you consider yourself transgender, genderqueer, genderfluid, or unsure about your gender identity?"
- For the purposes of replication, these results only rely on biological sex





Numbers

Sexual Orientation

	2013	2016
Straight	72,798	72,305
Straight	93.6%	89.7%
Bisexual	2,223	4,014
DISEXUAI	2.9%	5.0%
Cov/Lochion	655	1,027
Gay/Lesbian	.8%	1.3%
Questioning	2,082	3,272
Questioning	2.7%	4.1%

7/26/2019

Sexual Orientation by Sex and Grade

	2013				2016					
	Grad	e 9	Grade 11		Grac	le 9	Grade 11			
	Male Female		Male Female		Male Female		Male Female			
Straight	19,620	18,945	17,424	16,809	21,058	18,596	17,093	15,441		
Straight	95.1%	91.5%	95.1%	92.9%	94.0%	84.7%	94.0%	86.3%		
Diagonal	262	955	245	761	417	1,769	424	1,393		
Bisexual	1.3%	4.6%	1.3%	4.2%	1.9%	8.1%	2.3%	7.8%		
Could askiss	179	149	209	118	205	294	255	260		
Gay/Lesbian	.9%	.7%	1.1%	.7%	.9%	1.3%	1.4%	1.5%		
O section in	573	667	443	399	730	1,290	420	806		
Questioning	2.8%	3.2%	2.4%	2.2%	3.3%	5.9%	2.3%	4.5%		

7/26/2019

Sexual Orientation by Ethnicity

		2013		2016				
	Hispanic/Latino	Somali	Hmong	Hispanic/Latino	Somali	Hmong		
Chucicht	4,804	624	2,039	6,153	1,170	2,084		
Straight	91.8%	83.8%	90.4%	87.3%	87.2%	87.5%		
Discoursel	224	28	60	446	24	88		
Bisexual	4.3%	3.8%	2.7%	6.3%	1.8%	3.7%		
	67	27	29	104	19	36		
Gay/Lesbian	1.3%	3.6%	1.3%	1.5%	1.4%	1.5%		
Questioning	136	66	127	346	129	173		
Questioning	2.6%	8.9%	5.6%	4.9%	9.6%	7.3%		

Sexual Orientation by Ethnicity

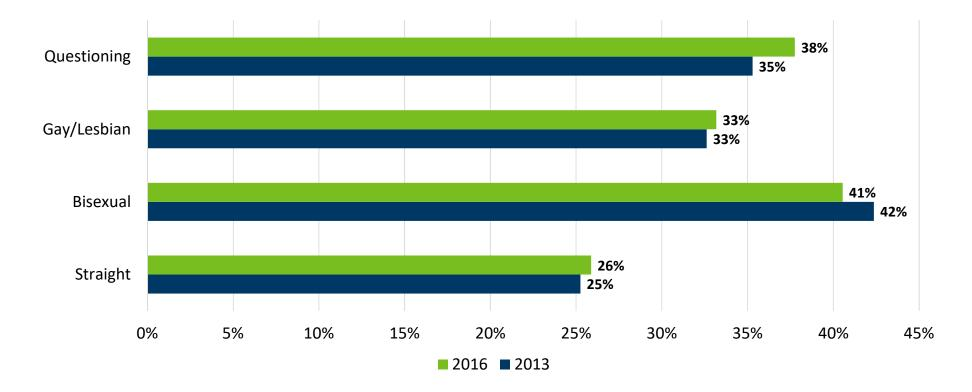
	2013					2016					
	American Indian or Alaskan Native	Asian	Black, African or African American	Native Hawaiian or Other Pacific Islander	White	American Indian or Alaskan Native	Asian	Black, African or African American	Native Hawaiian or Other Pacific Islander	White	
Straight	3,426	4,925	5,698	667	60,868	3,645	5,536	6,381	710	59,515	
Straight	87.6%	90.5%	89.3%	84.1%	94.2%	83.2%	86.4%	86.3%	82.3%	90.3%	
Bisexual	287	146	328	50	1,746	450	312	475	78	3,268	
DISEXUAI	7.3%	2.7%	5.1%	6.3%	2.7%	10.3%	4.9%	6.4%	9.0%	5.0%	
	56	73	113	24	474	72	99	133	24	806	
Gay/Lesbian	1.4%	1.3%	1.8%	3.0%	.7%	1.6%	1.5%	1.8%	2.8%	1.2%	
Questioning	140	300	239	52	1,518	213	460	401	51	2,329	
Questioning	3.6%	5.5%	3.7%	6.6%	2.3%	4.9%	7.2%	5.4%	5.9%	3.5%	





Socio/Economic Home Indicators

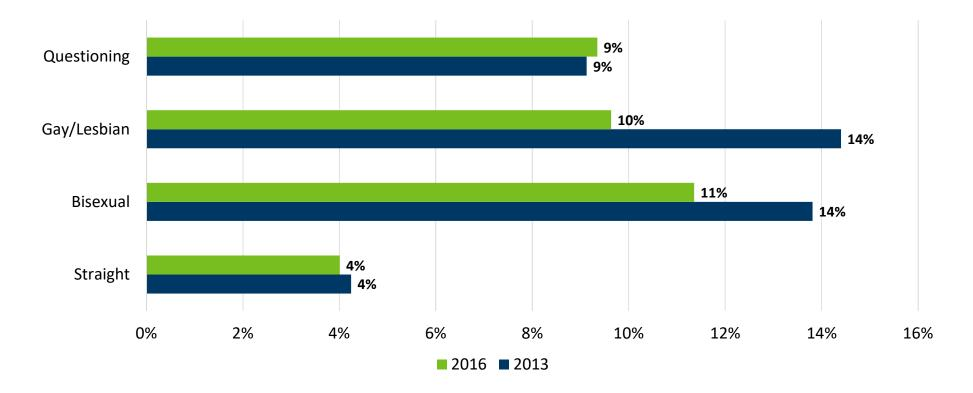
Free or Reduced Price Lunch (Yes)



7/26/2019

Opportunity Conference 2018 | health.state.mn.us/divs/chs

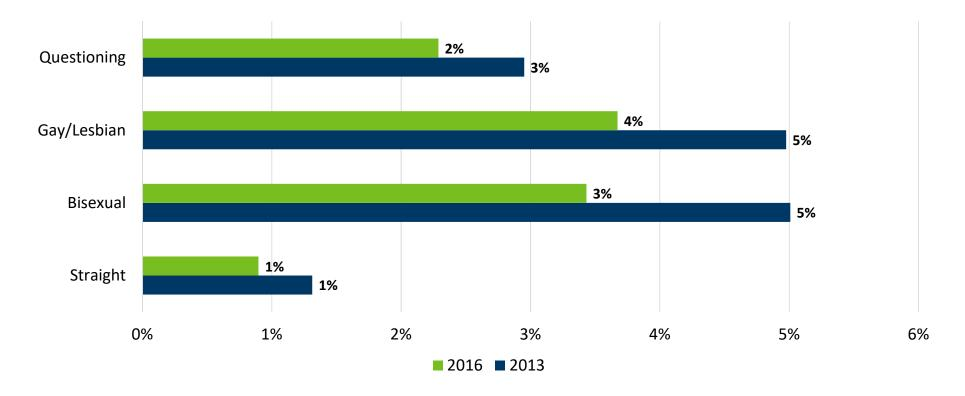
During the last 30 days, have you had to skip meals because your family did not have enough money to buy food? (Yes)



7/26/2019

Opportunity Conference 2018 | health.state.mn.us/divs/chs

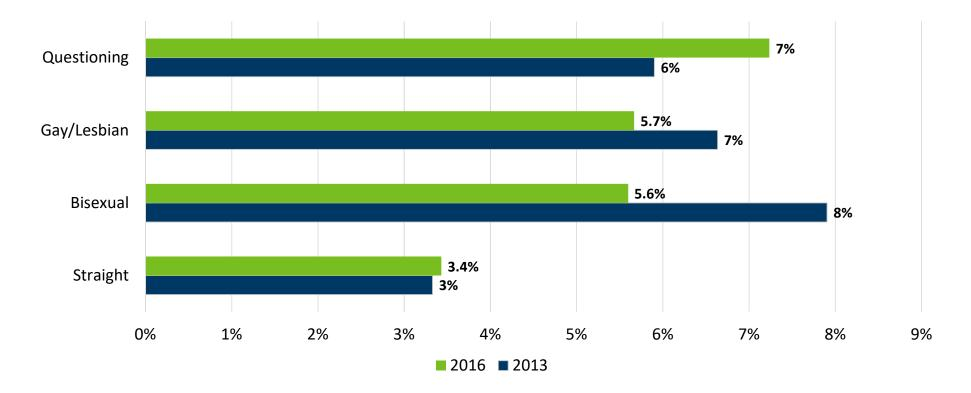
During the past 12 months, have you stayed in a shelter, somewhere not intended as a place to live, or someone else's home because you had no other place to stay: On my own without any adult family members? (Yes)



7/26/2019

Opportunity Conference 2018 | health.state.mn.us/divs/chs

During the past 12 months, have you stayed in a shelter, somewhere not intended as a place to live, or someone else's home because you had no other place to stay: With my parents or an adult family member? (Yes)



7/26/2019

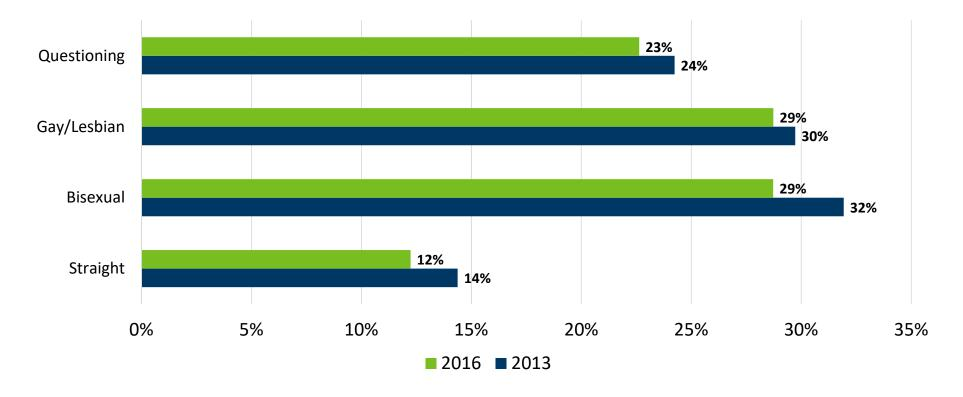
Opportunity Conference 2018 | health.state.mn.us/divs/chs





Home Environment

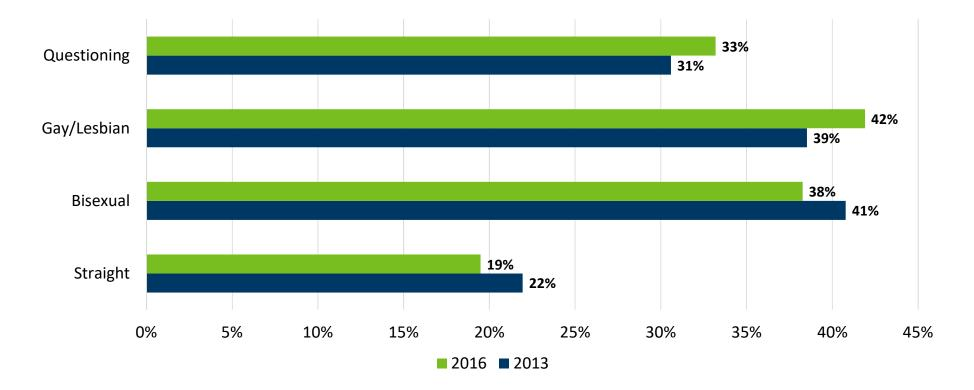
Can you talk to your mother about problems you are having? (No, not at all/No, not very often)



7/26/2019

Opportunity Conference 2018 | health.state.mn.us/divs/chs

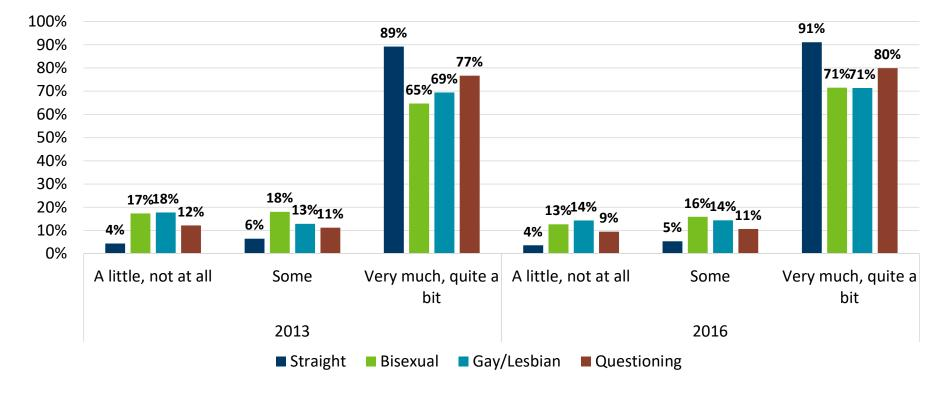
Can you talk to your father about problems you are having? (No, not at all/No, not very often)



7/26/2019

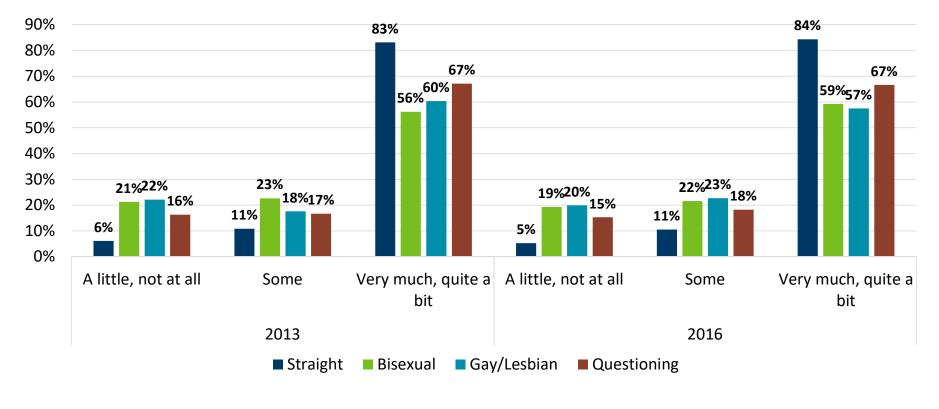
Opportunity Conference 2018 | health.state.mn.us/divs/chs

How much do you feel your parents care about you?



7/26/2019

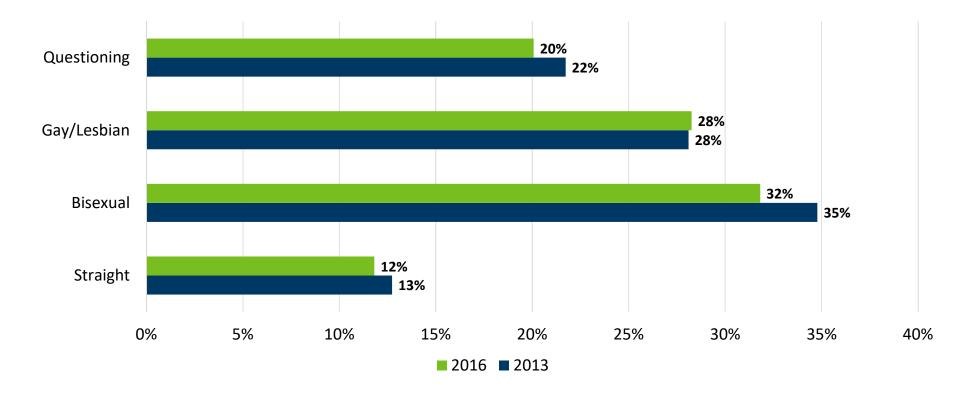
How much do you feel other adult relatives care about you?



7/26/2019

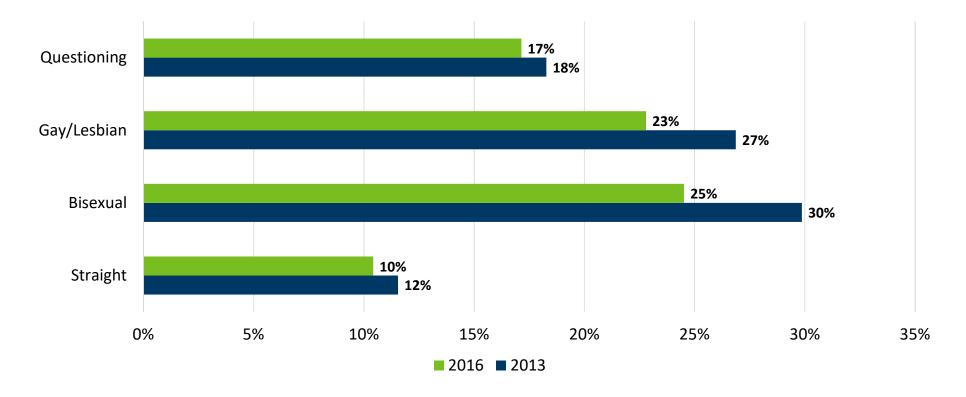
Opportunity Conference 2018 | health.state.mn.us/divs/chs

Does a parent or other adult in your home regularly swear at you, insult you or put you down? (Yes)



Opportunity Conference 2018 | health.state.mn.us/divs/chs

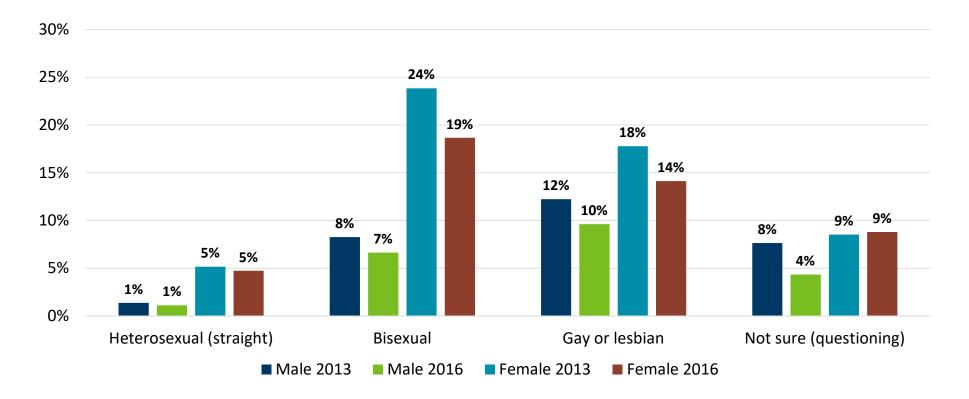
Has a parent or other adult in your household ever hit, beat, kicked or physically hurt you in any way? (Yes)



7/26/2019

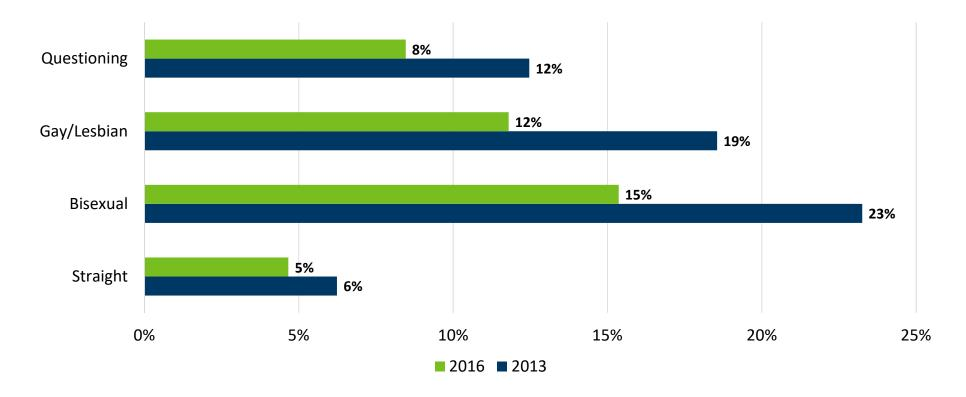
Opportunity Conference 2018 | health.state.mn.us/divs/chs

Has any adult or other person outside of the family ever touched you sexually against your wishes or forced you to touch them sexually? (Yes)



7/26/2019

During the last 12 months, how often have you run away from home? (Yes, One or more times)



7/26/2019

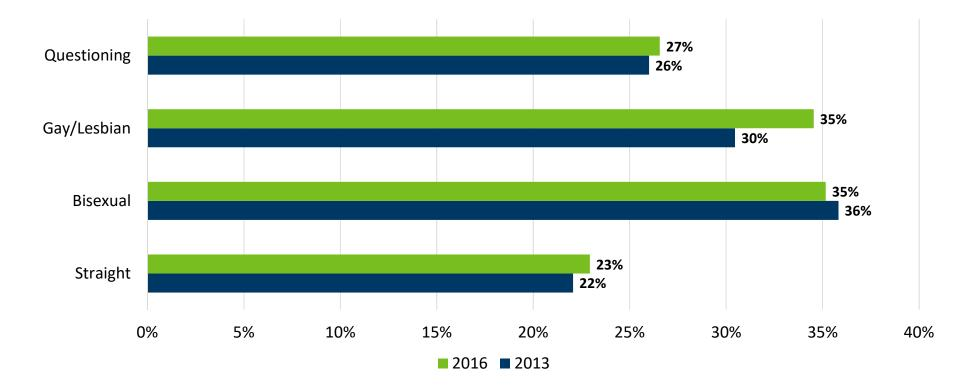
Opportunity Conference 2018 | health.state.mn.us/divs/chs





School Climate

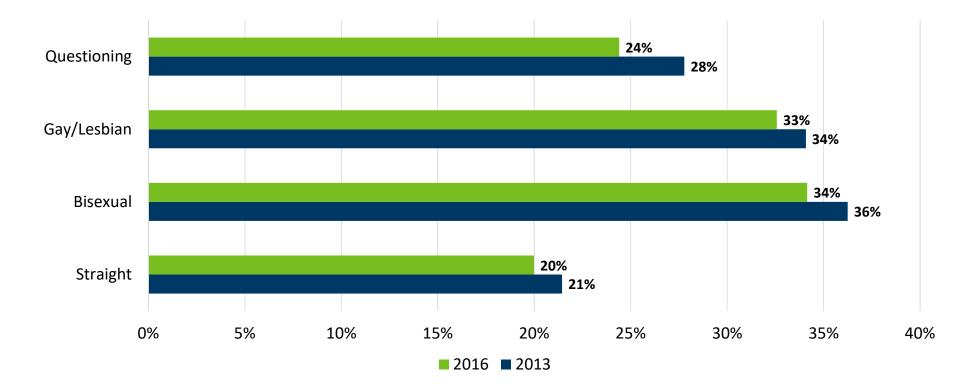
The school rules are fair. (Disagree/Strongly Disagree)



7/26/2019

Opportunity Conference 2018 | health.state.mn.us/divs/chs

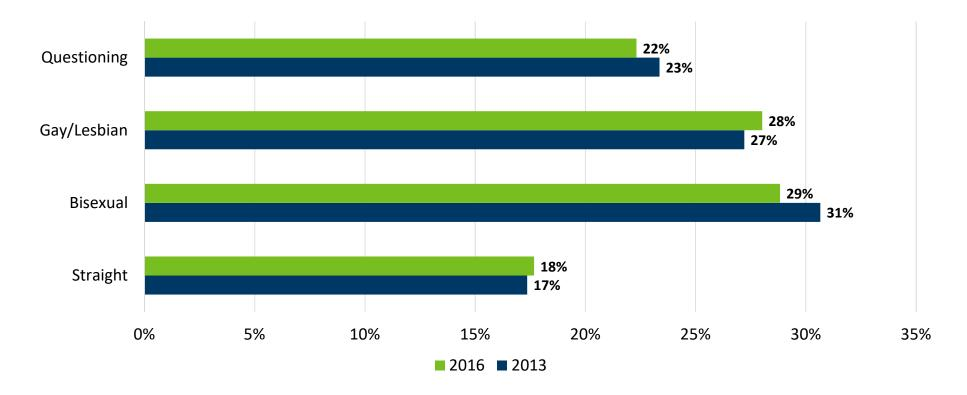
Adults at my school listen to the students. (Disagree/Strongly Disagree)



7/26/2019

Opportunity Conference 2018 | health.state.mn.us/divs/chs

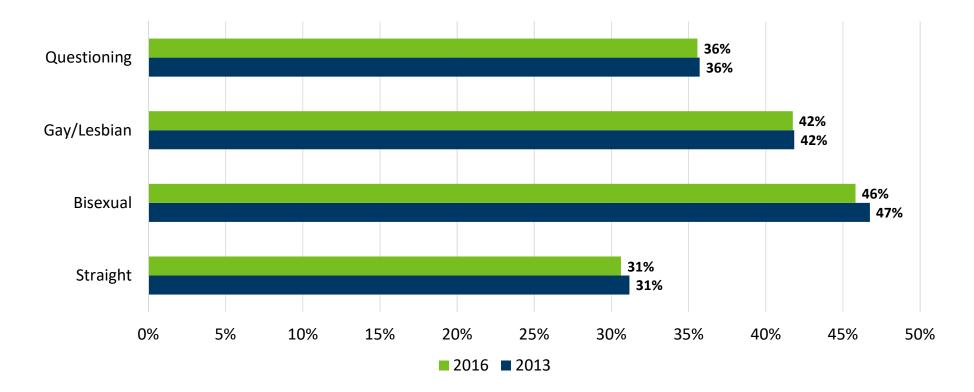
Overall, adults at my school treat students fairly. (Disagree/Strongly Disagree)



7/26/2019

Opportunity Conference 2018 | health.state.mn.us/divs/chs

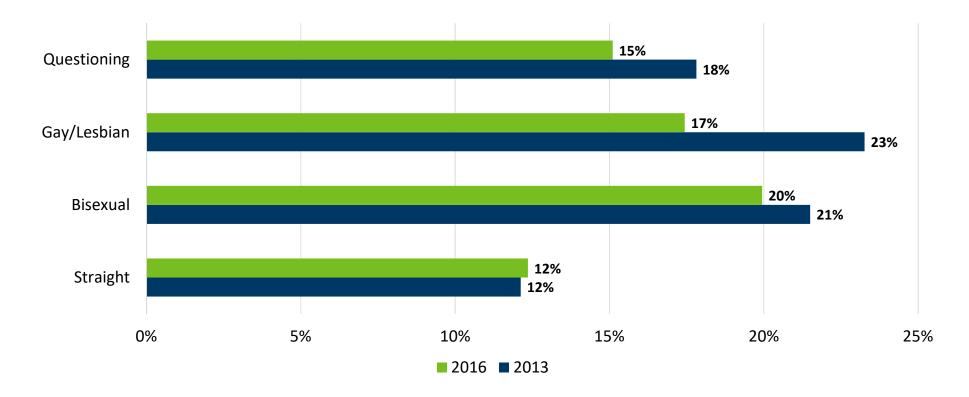
Most teachers at my school are interested in me as a person. (Disagree/Strongly Disagree)



7/26/2019

Opportunity Conference 2018 | health.state.mn.us/divs/chs

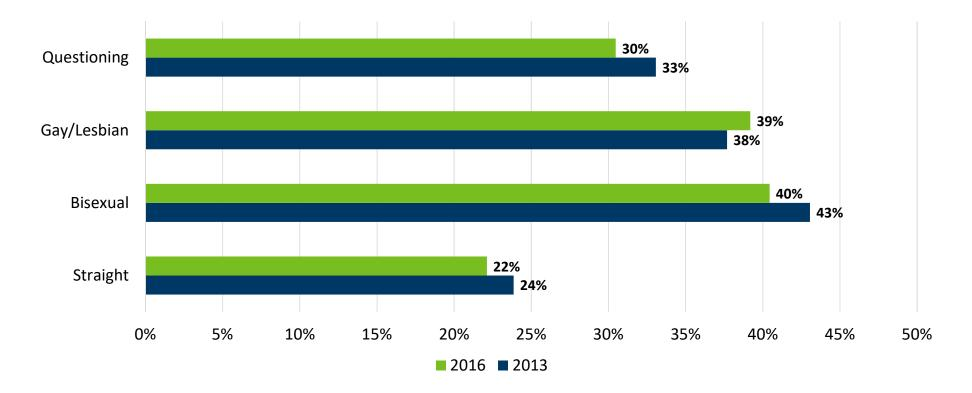
At my school, teachers care about students. (Disagree/Strongly Disagree)



7/26/2019

Opportunity Conference 2018 | health.state.mn.us/divs/chs

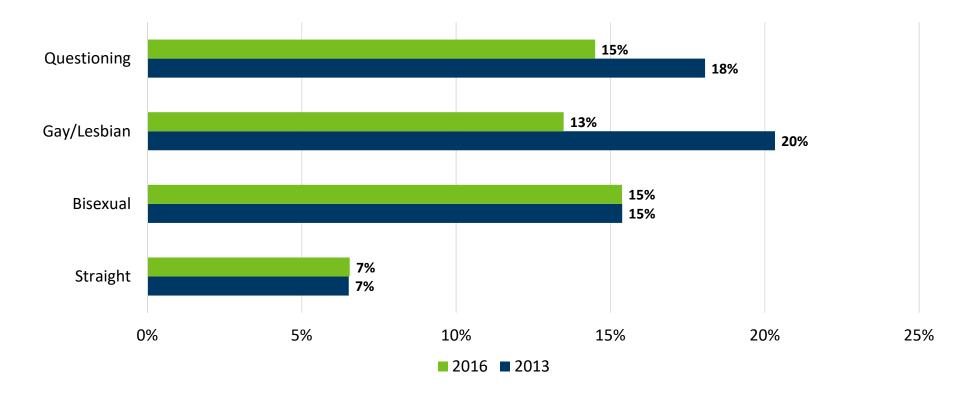
How much do you feel teachers/other adults at school care about you? (A little/Not at all)



7/26/2019

Opportunity Conference 2018 | health.state.mn.us/divs/chs

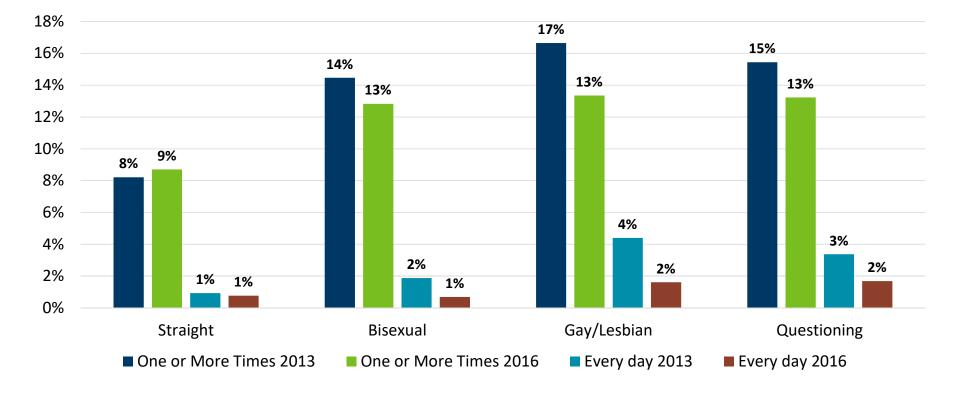
How much do you feel friends care about you? (A little/Not at all)



7/26/2019

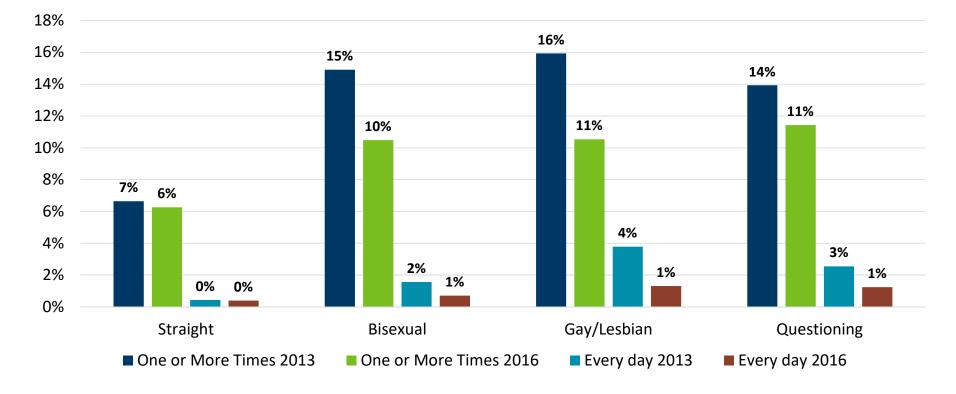
Opportunity Conference 2018 | health.state.mn.us/divs/chs

During the last 30 days, how often have other students harassed or bullied you for any of the following reasons: Your race, ethnicity or national origin?



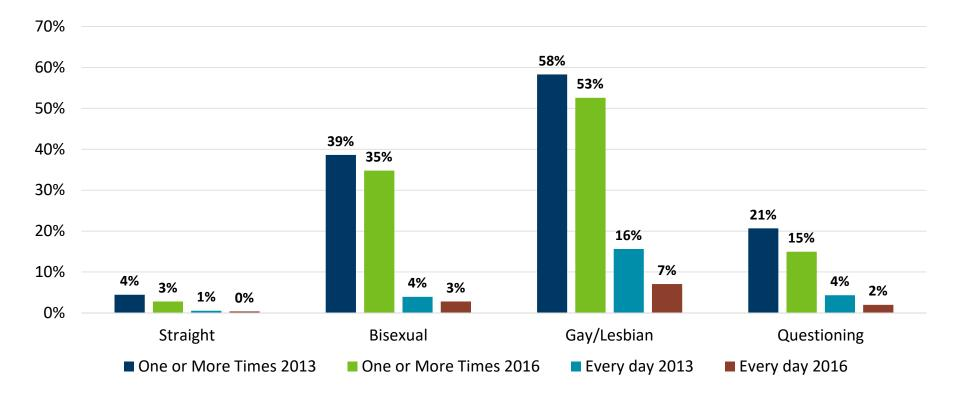
7/26/2019

During the last 30 days, how often have other students harassed or bullied you for any of the following reasons: Your religion? (One or more times)



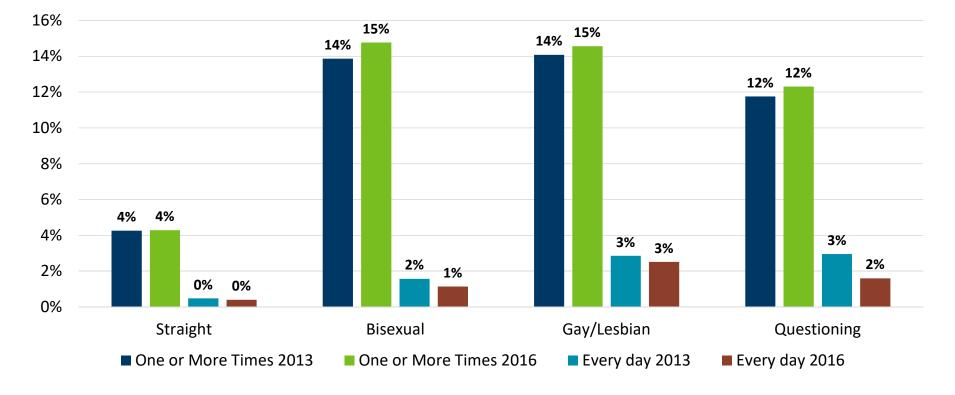
7/26/2019

During the last 30 days, how often have other students harassed or bullied you for any of the following reasons: Because you are gay, lesbian, or bisexual or because someone thought you were? (One or more times)



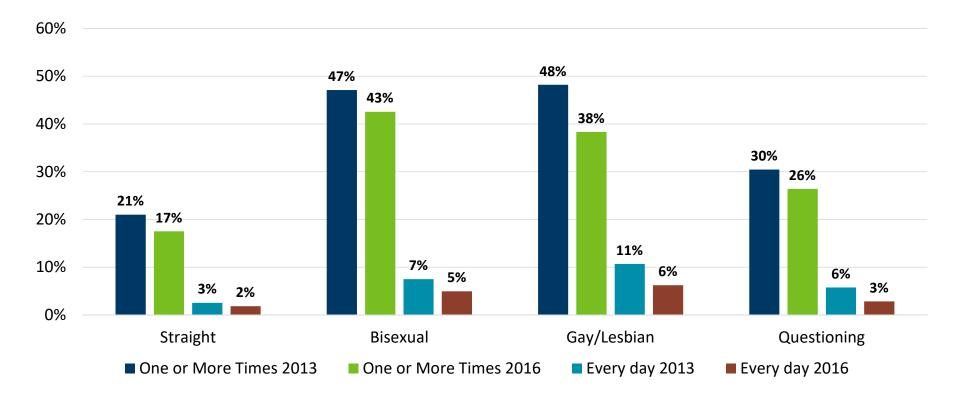
7/26/2019

During the last 30 days, how often have other students harassed or bullied you for any of the following reasons: A physical or mental disability? (One or more times)



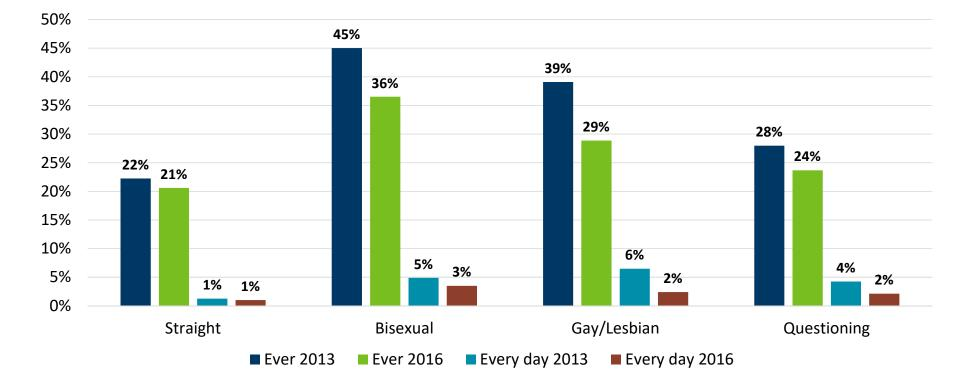
7/26/2019

During the last 30 days, how often have other students at school made sexual jokes, comments or gestures towards you? (One or more times)



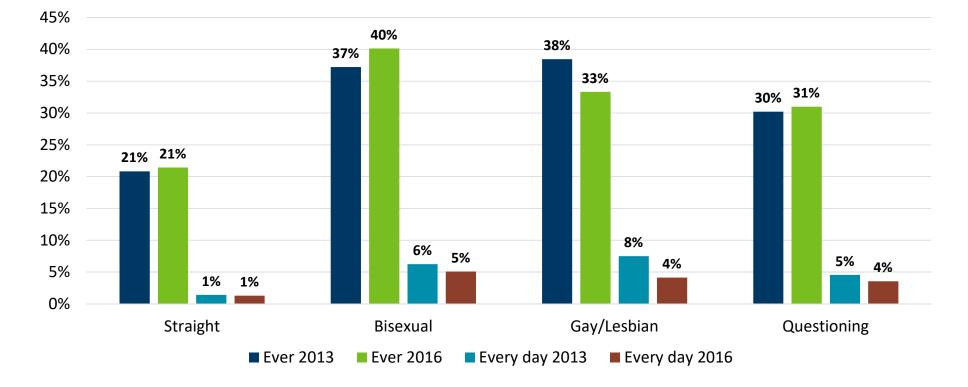
7/26/2019

During the last 30 days, how often have other students at school spread mean rumors or lies about you? (Ever)



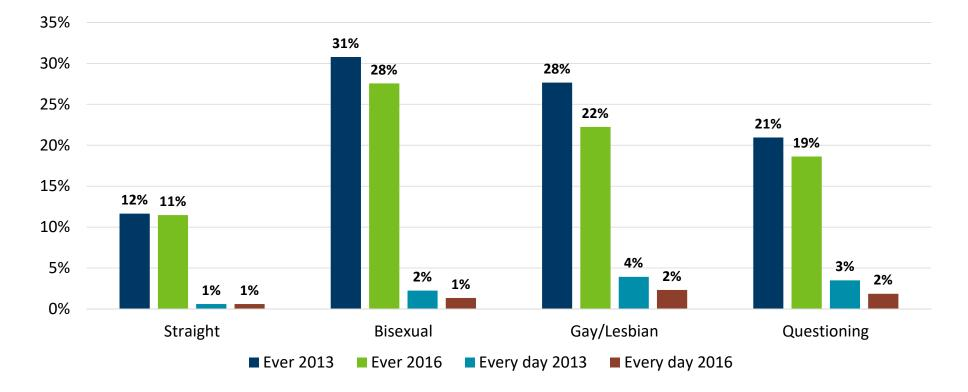
7/26/2019

During the last 30 days, how often have other students at school excluded you from friends, other students or activities? (Ever)



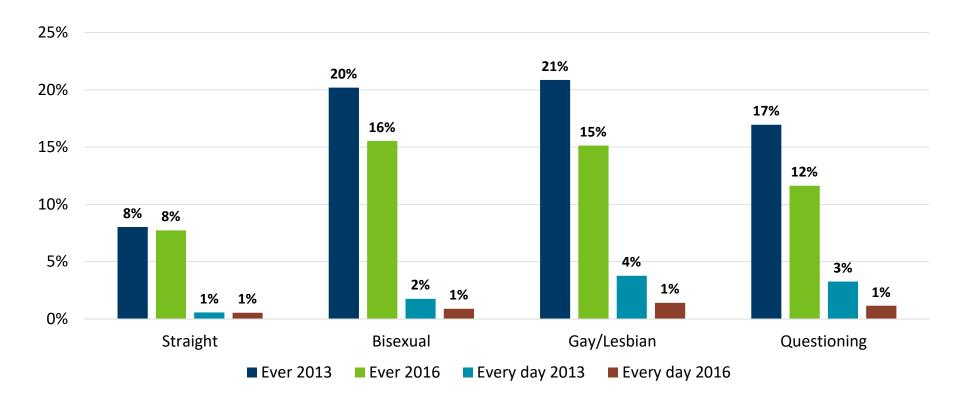
7/26/2019

During the last 30 days, how often have you been bullied through email, chat rooms, instant messaging, websites or texting? (Ever)



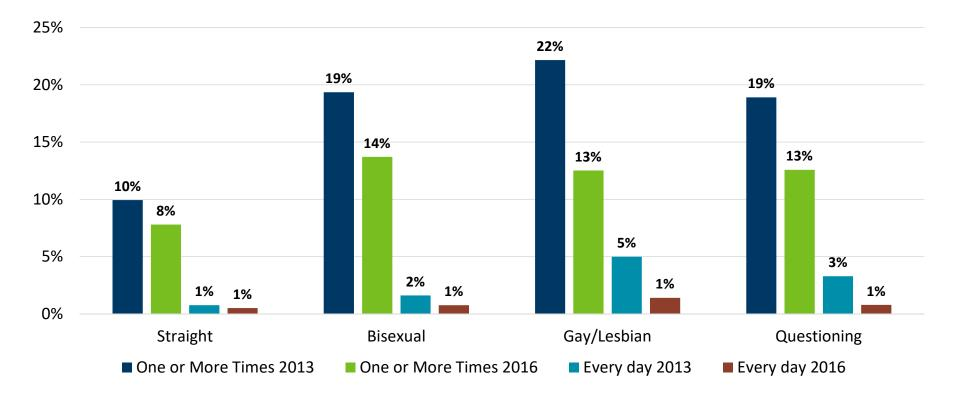
7/26/2019

During the last 30 days, how often have other students at school threatened to beat you up? (Ever)



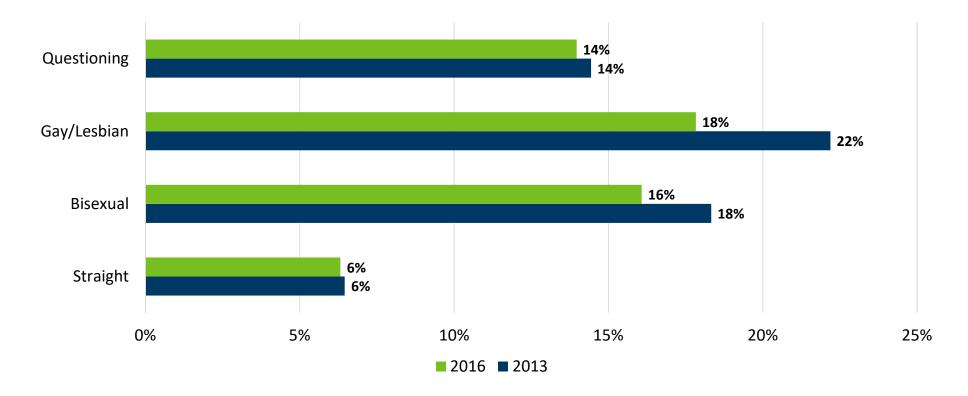
7/26/2019

During the last 30 days, how often have other students at school pushed, shoved, slapped, hit or kicked you when they weren't kidding around? (One or more times)



7/26/2019

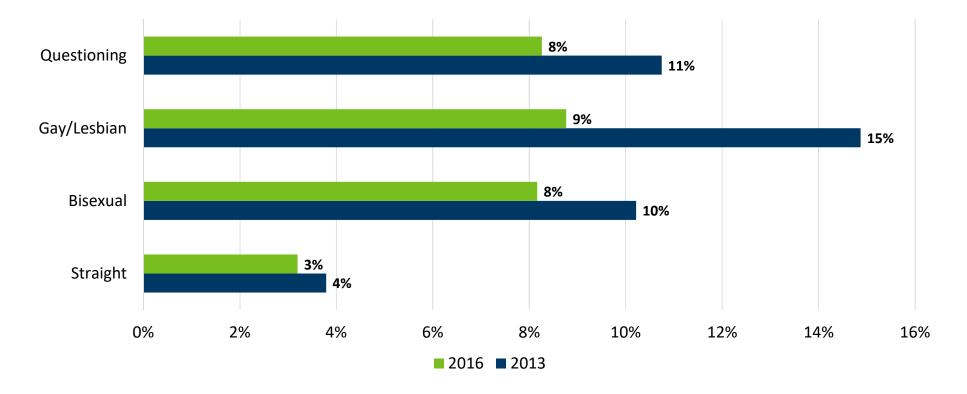
I feel safe at school. (Disagree/Strongly Disagree)



7/26/2019

Opportunity Conference 2018 | health.state.mn.us/divs/chs

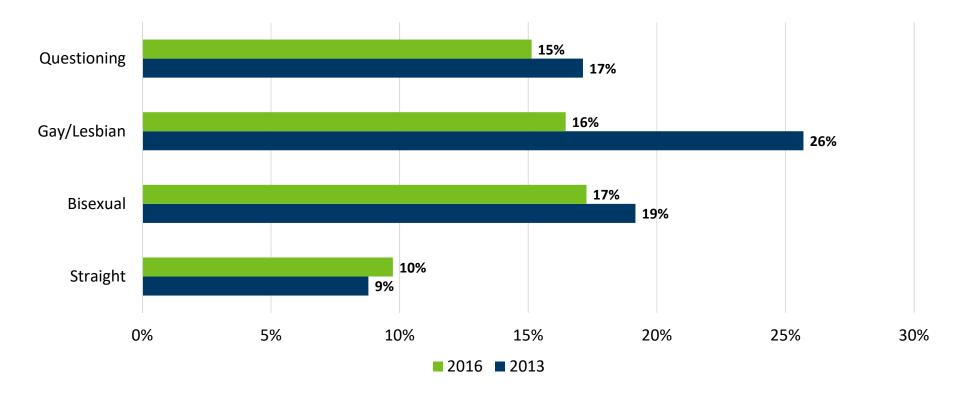
I feel safe going to and from school. (Disagree/Strongly Disagree)



7/26/2019

Opportunity Conference 2018 | health.state.mn.us/divs/chs

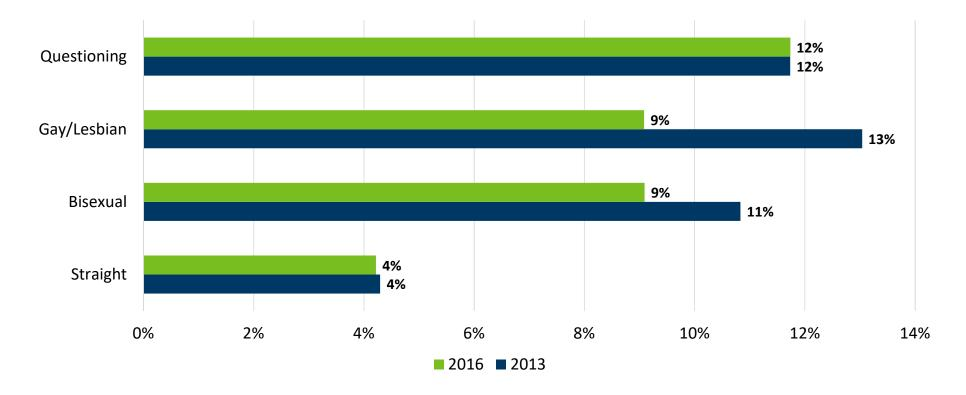
During the last 30 days, how many times have you skipped school or cut a FULL day of school or classes, without being excused? (One or more times)



7/26/2019

Opportunity Conference 2018 | health.state.mn.us/divs/chs

Since the beginning of this school year, how many times have you changed schools? (One or more times)



7/26/2019

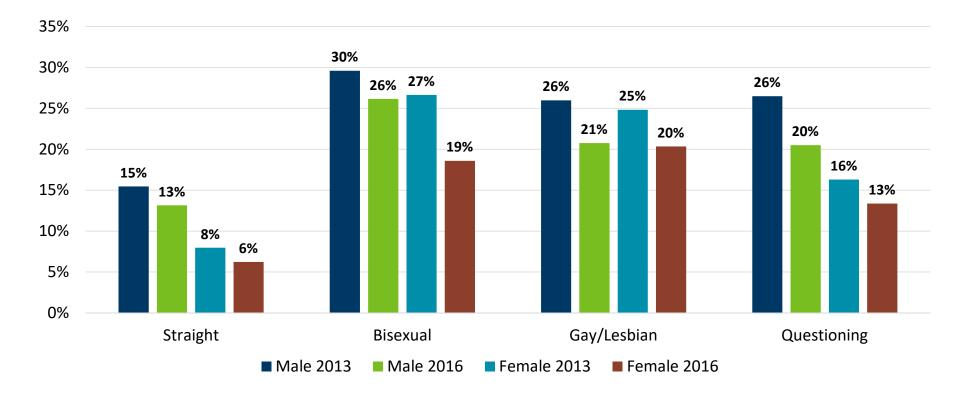
Opportunity Conference 2018 | health.state.mn.us/divs/chs





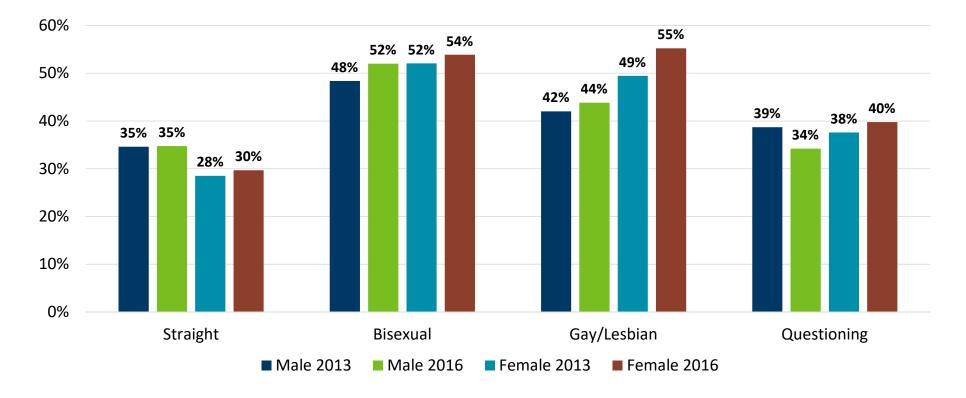
Education

How often do you care about doing well in school? (Some of the time/None of the time)



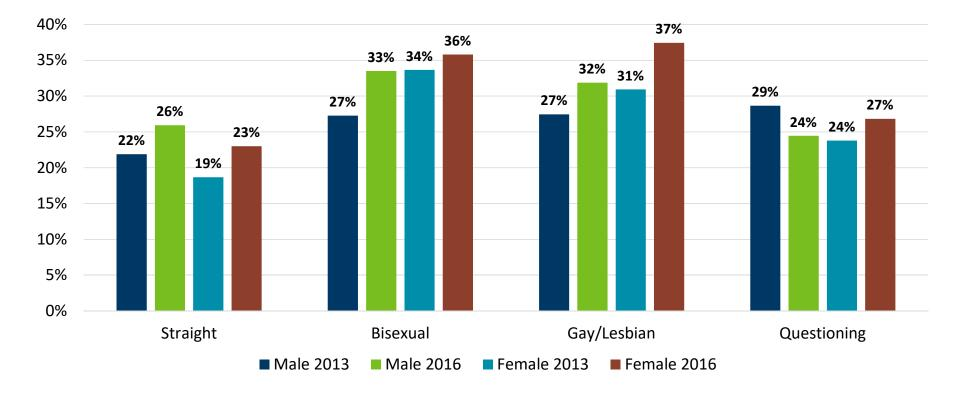
7/26/2019

Being a student is one of the most important parts of who I am. (Disagree/Strongly disagree)



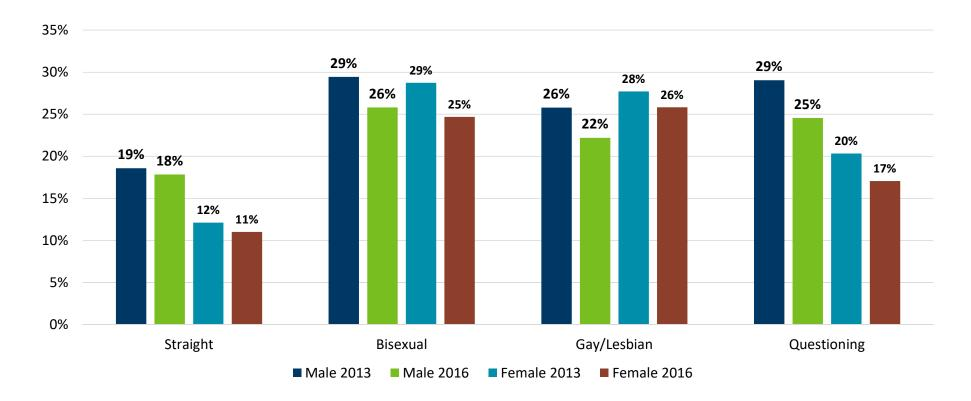
7/26/2019

I think things I learn in school are useful. (Disagree/Strongly disagree)



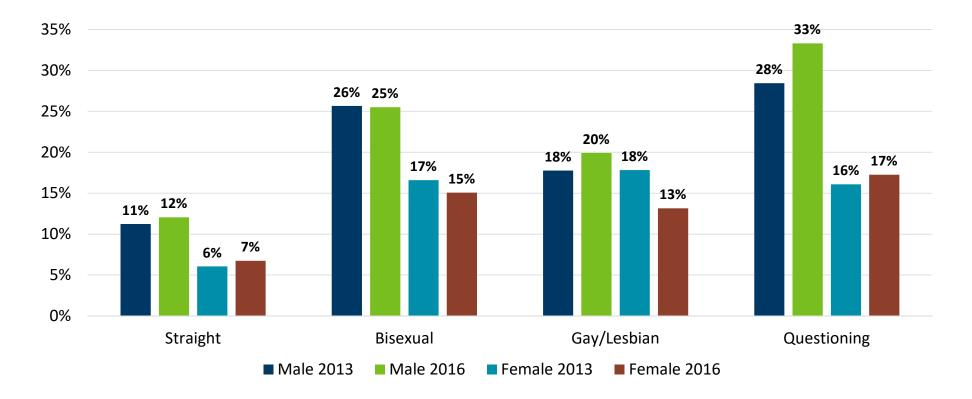
7/26/2019

How often do you pay attention in class? (Some of the time/None of the time)



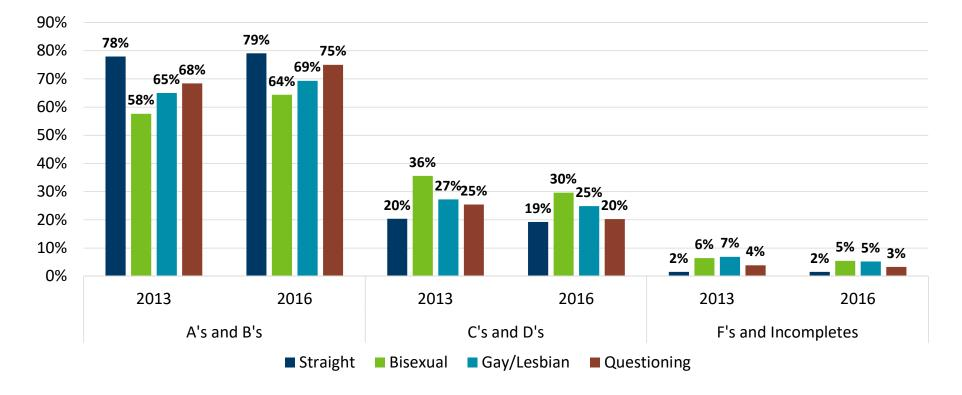
7/26/2019

Do you have an IEP or get special education services? (Yes)



7/26/2019

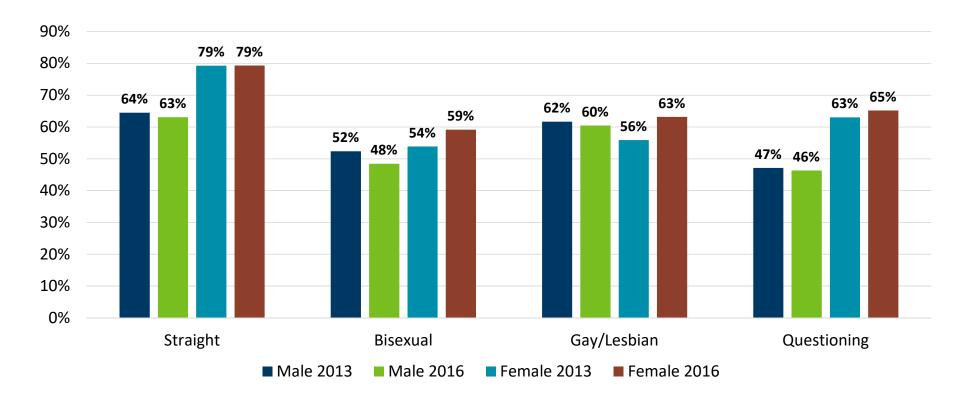
How would you describe your grades this school year?



7/26/2019

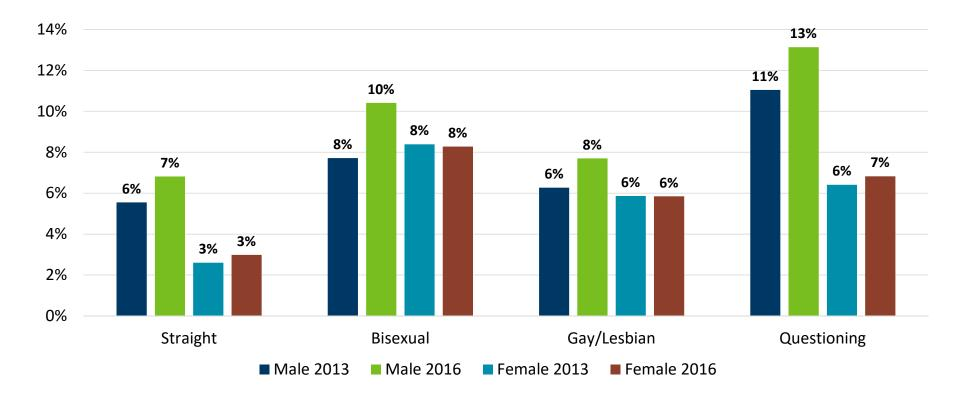
Opportunity Conference 2018 | health.state.mn.us/divs/chs

What is the MAIN thing you plan to do right AFTER high school? (Go to a four-year college or university)



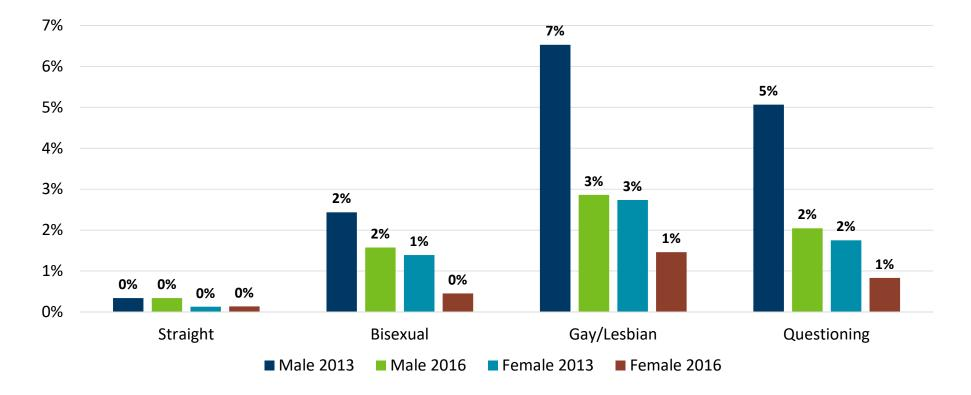
7/26/2019

What is the MAIN thing you plan to do right AFTER high school? (Work at a job)



7/26/2019

What is the MAIN thing you plan to do right AFTER high school? (I don't plan to graduate from high school)



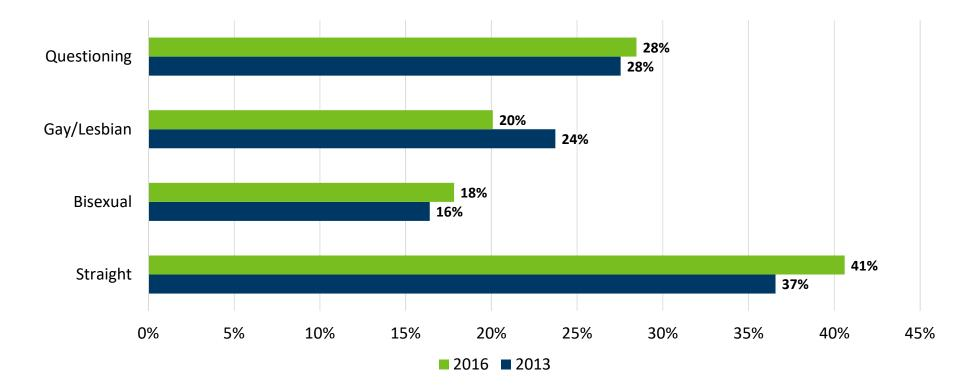
7/26/2019





Community Engagement/Out of School Activities

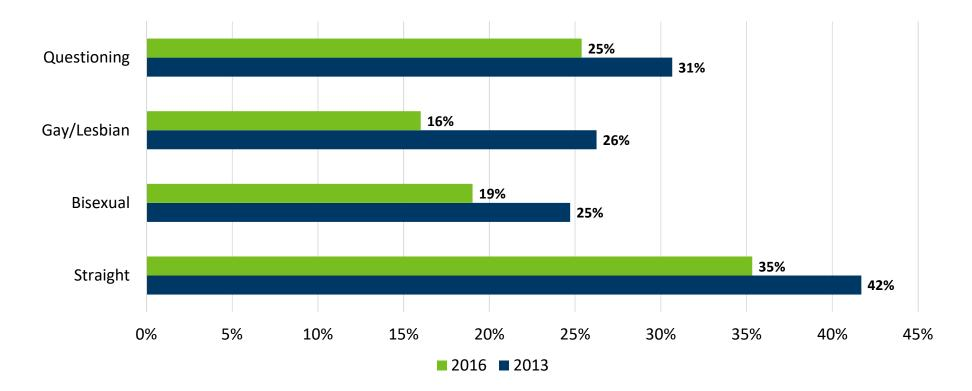
How much do you feel adults in your community care about you? (Quite a bit/Very much)



7/26/2019

Opportunity Conference 2018 | health.state.mn.us/divs/chs

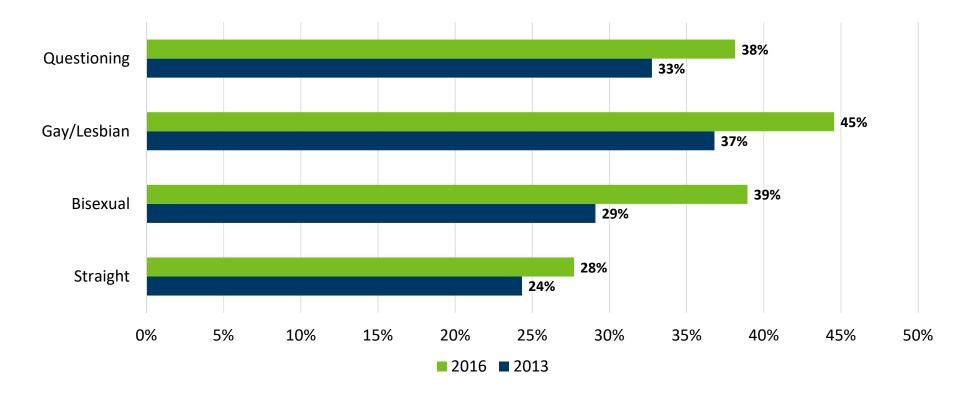
During a typical week, how often do you participate in each of the following activities outside of the regular school day: Religious activities such as religious services, education or youth groups? (One or more days)



7/26/2019

Opportunity Conference 2018 | health.state.mn.us/divs/chs

During a typical week, how often do you participate in each of the following activities outside of the regular school day: School sponsored activities or clubs that are not sports, such as drama, music, chess or science club? (One or more days)



7/26/2019

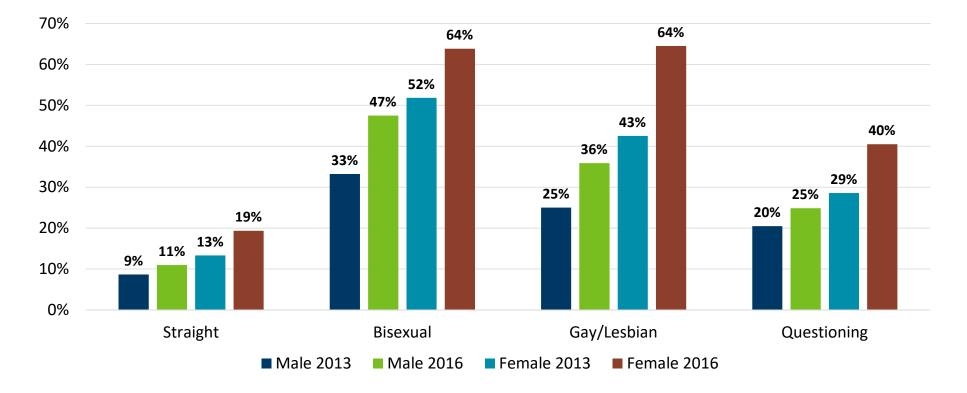
Opportunity Conference 2018 | health.state.mn.us/divs/chs





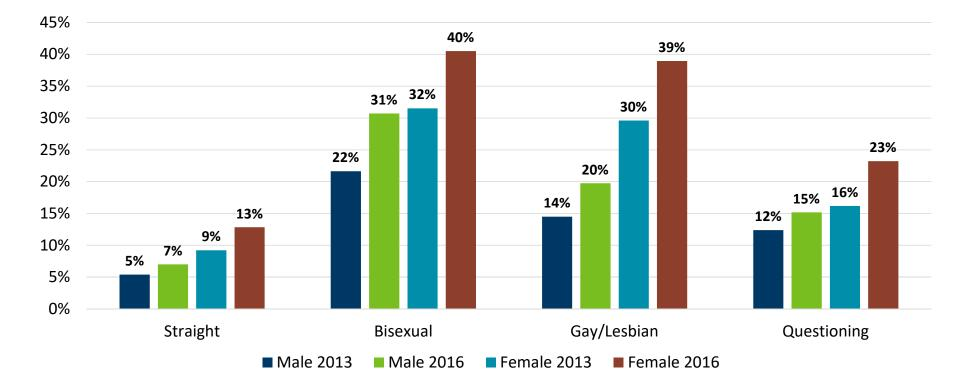
Mental Health

Do you have any long-term mental health, behavioral or emotional problems? Long-term means lasting 6 months or more. (Yes)



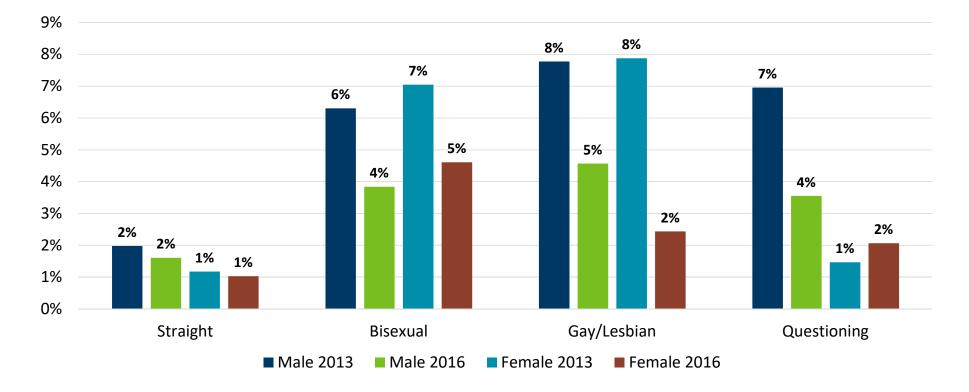
7/26/2019

Have you ever been treated for a mental health, emotional or behavioral problem? (Yes, during the last year)



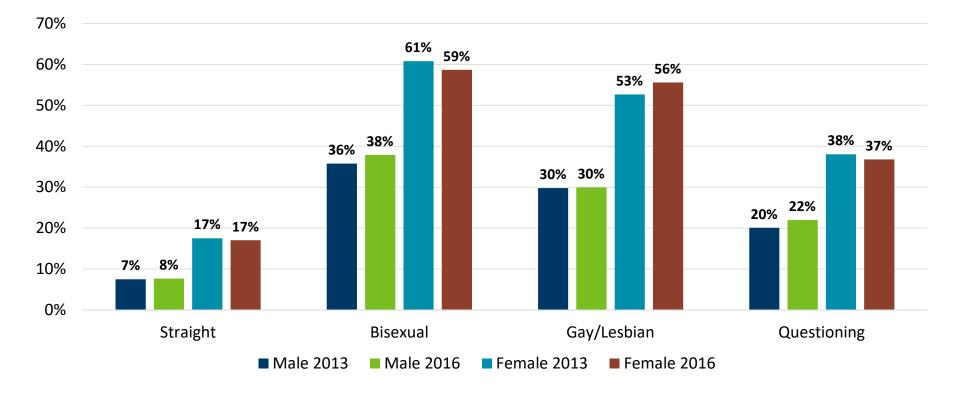
7/26/2019

Have you ever been treated for an alcohol or drug problem? (Yes, during the last year)



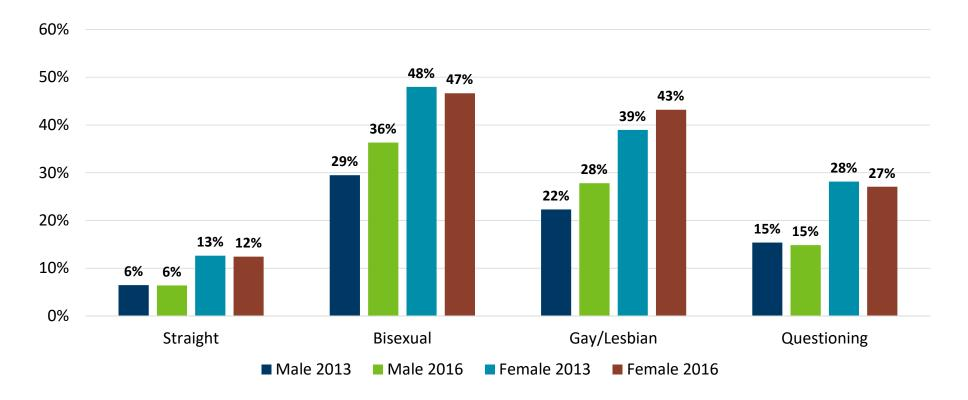
7/26/2019

During the last 12 months, how many times did you do something to purposely hurt or injure yourself without wanting to die, such as cutting, burning, or bruising yourself on purpose? (One of more times)



7/26/2019

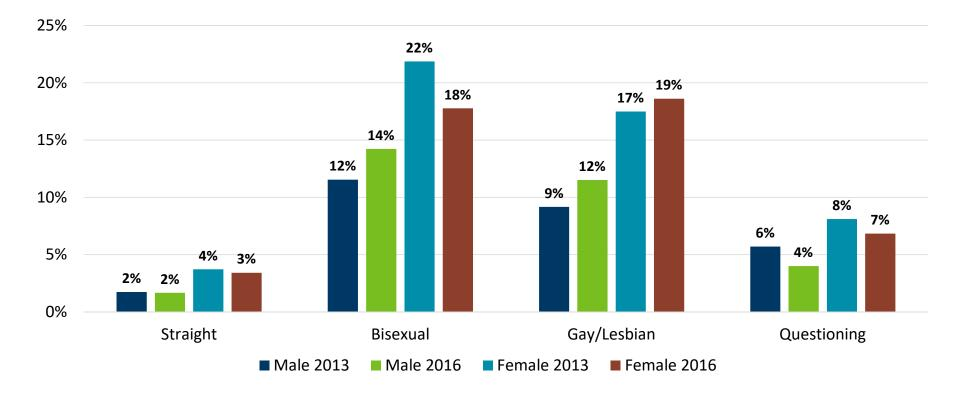
Have you ever seriously considered attempting suicide? (Yes, during the last year)



7/26/2019

Opportunity Conference 2018 | health.state.mn.us/divs/chs

Have you ever actually attempted suicide? (Yes, during the last year)



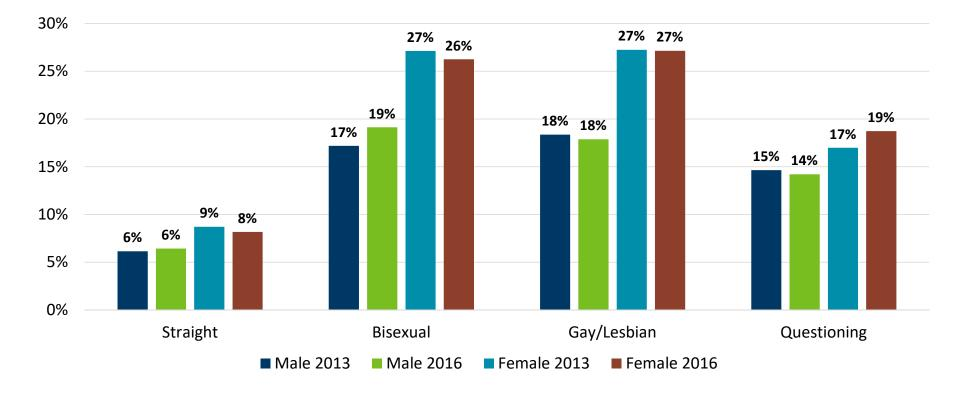
7/26/2019





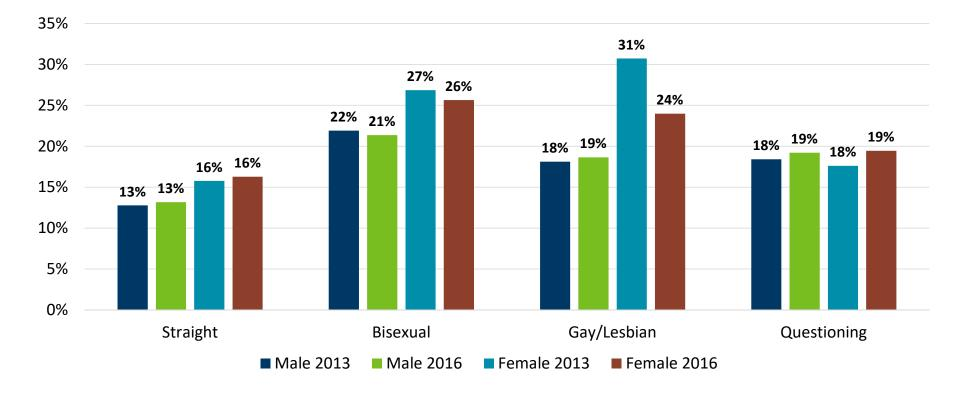
Physical Health

How would you describe your health in general? (Fair/poor)



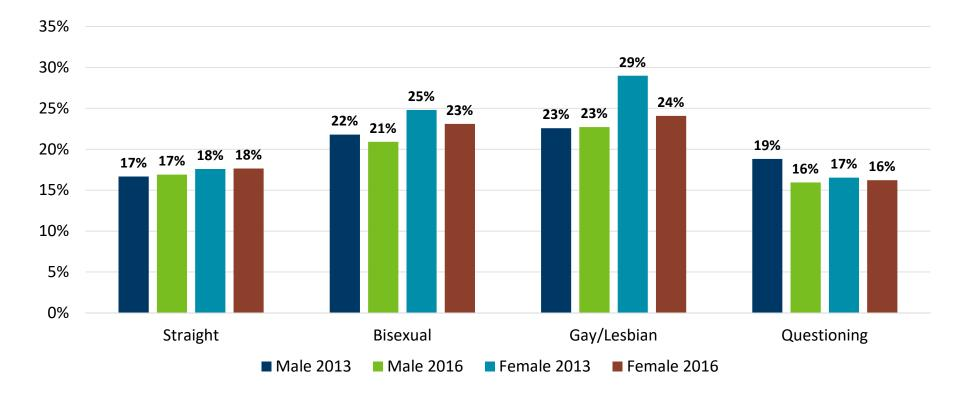
7/26/2019

Do you have any physical disabilities, or long-term health problems (such as asthma, cancer, diabetes, epilepsy or something else)? (Yes)



7/26/2019

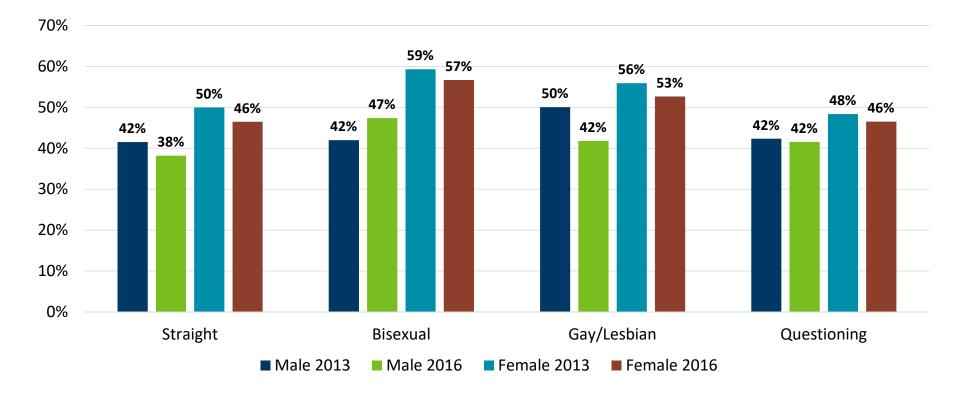
Has a doctor or nurse ever told you that you have asthma? (Yes)



7/26/2019

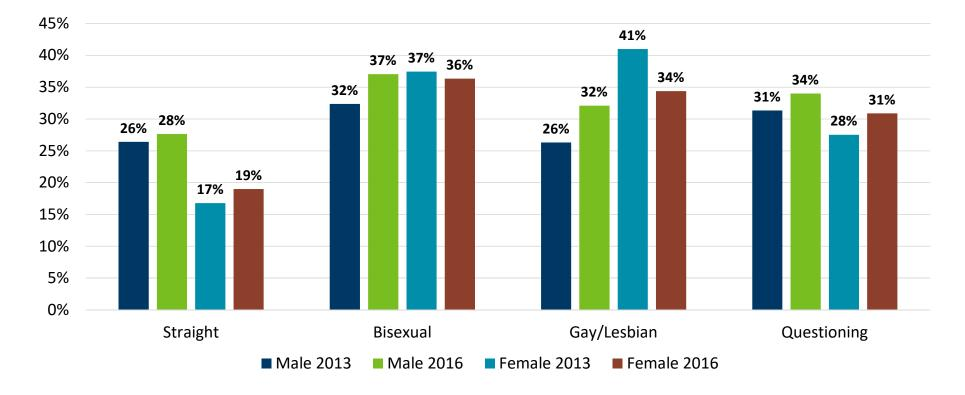
Opportunity Conference 2018 | health.state.mn.us/divs/chs

During the last 30 days, how many times have you stayed home because you were sick? (One or more times)



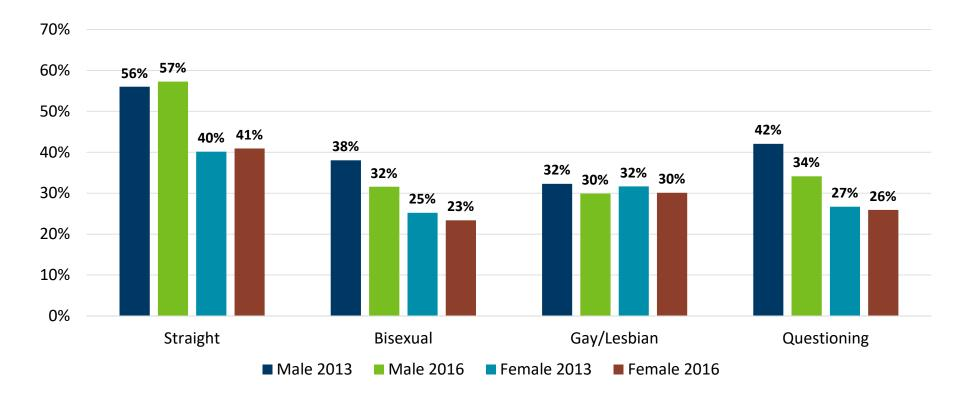
7/26/2019

Weight Status (Overweight/Obese)



7/26/2019

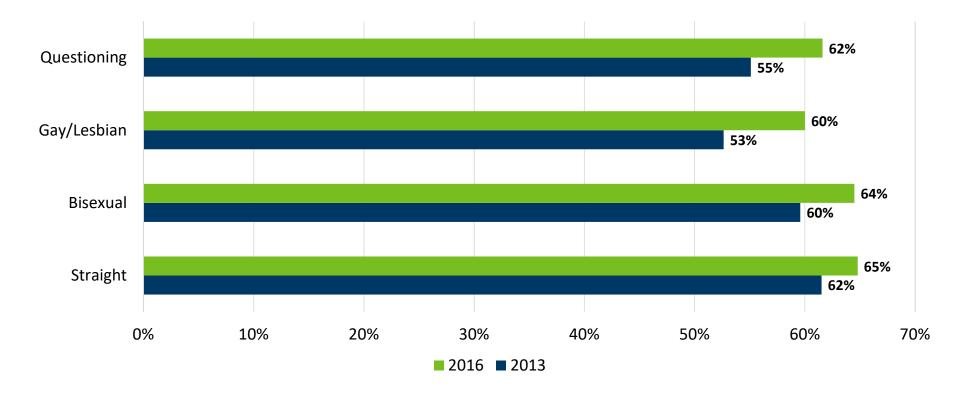
During the last 7 days, on how many days were you physically active for a total of AT LEAST 60 MINUTES PER DAY? (Active 5 or more days)



7/26/2019

Opportunity Conference 2018 | health.state.mn.us/divs/chs

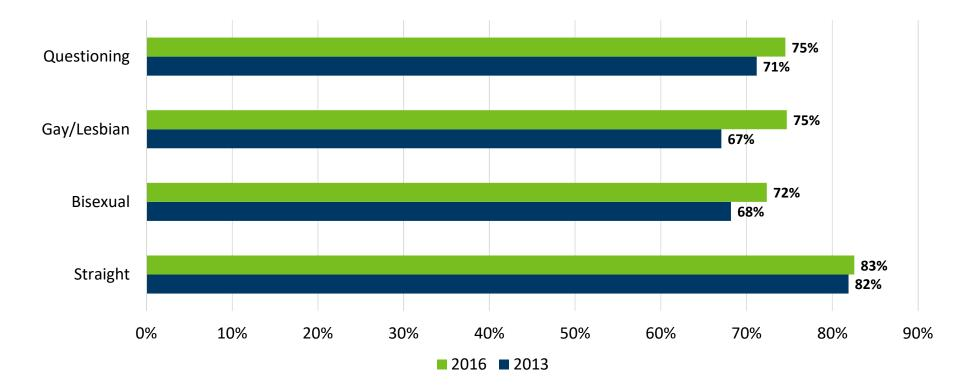
When was the last time you saw a doctor or nurse for a check-up or physical exam when you were not sick or injured? (In the last year)



7/26/2019

Opportunity Conference 2018 | health.state.mn.us/divs/chs

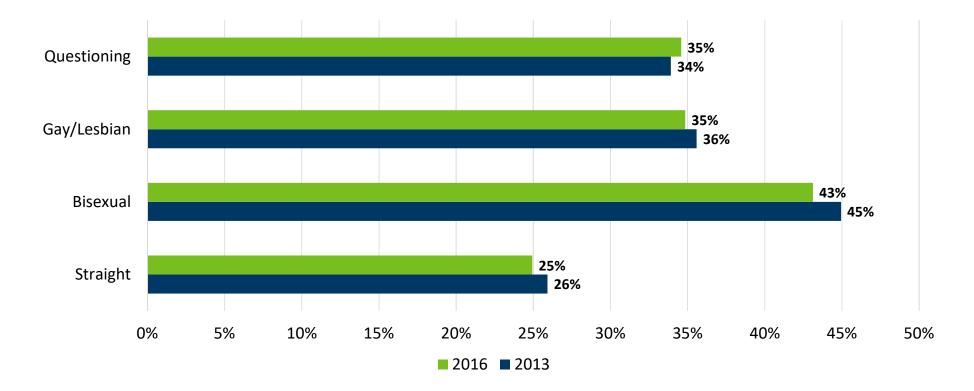
When was the last time you saw a dentist or dental hygienist for a regular check-up, exam or teeth cleaning or other dental work? (In the last year)



7/26/2019

Opportunity Conference 2018 | health.state.mn.us/divs/chs

During the last 30 days, how many times have you gone to the nurses office? (One or more times)



7/26/2019

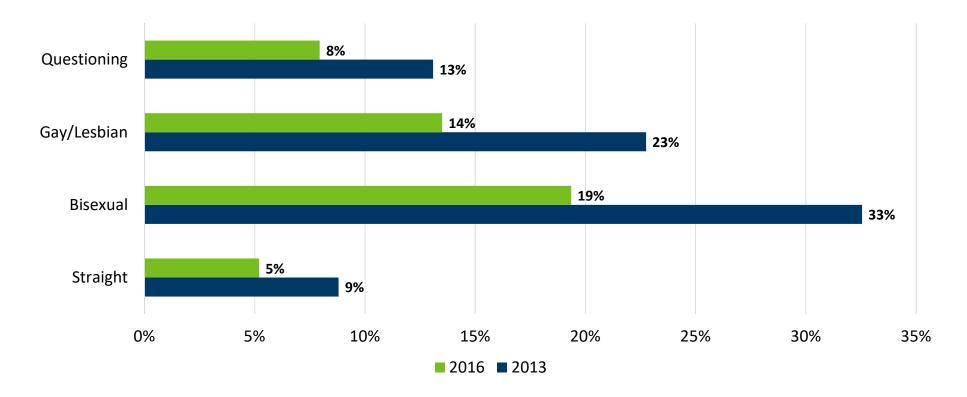
Opportunity Conference 2018 | health.state.mn.us/divs/chs





Behavior

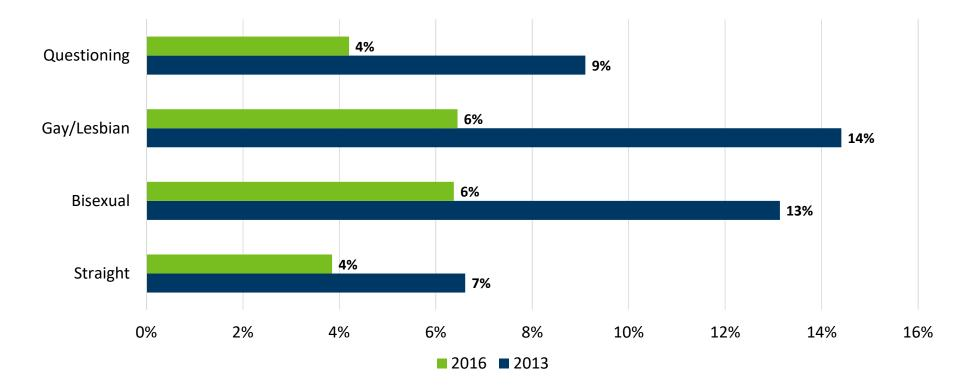
During the last 30 days, on how many days did you smoke a cigarette? (One or more days)



7/26/2019

Opportunity Conference 2018 | health.state.mn.us/divs/chs

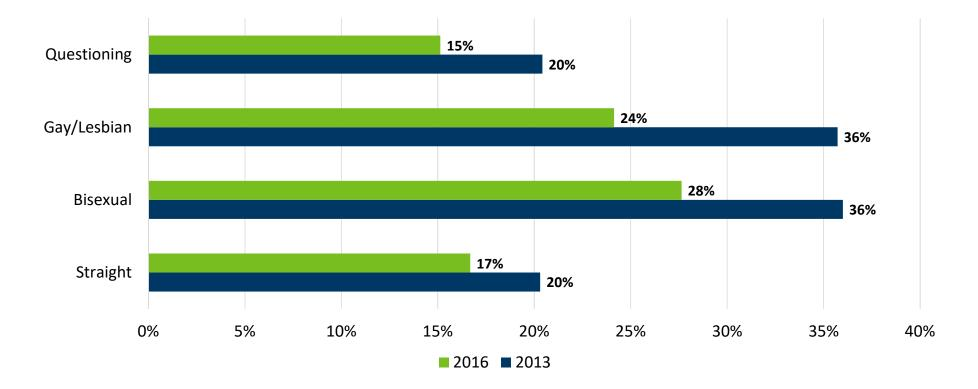
Q: During the last 30 days, on how many days did you smoke cigars, cigarillos or little cigars? (One or more days)



7/26/2019

Opportunity Conference 2018 | health.state.mn.us/divs/chs

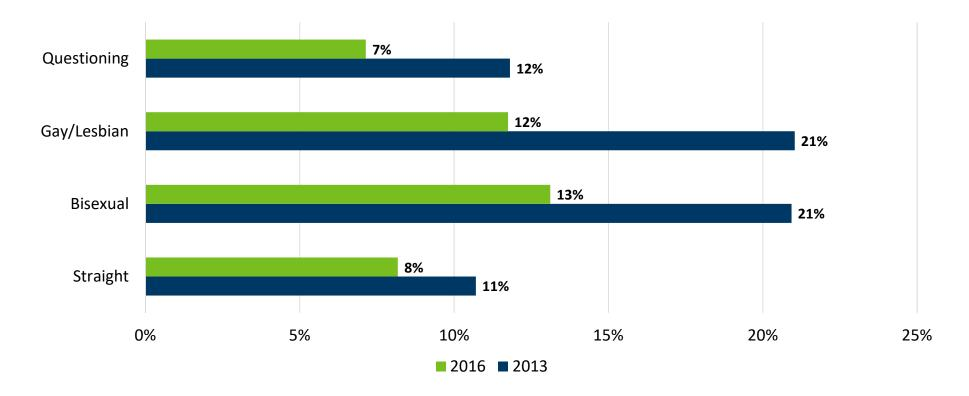
During the last 30 days, on how many days did you drink one or more drinks of an alcoholic beverage? (One or more days)



7/26/2019

Opportunity Conference 2018 | health.state.mn.us/divs/chs

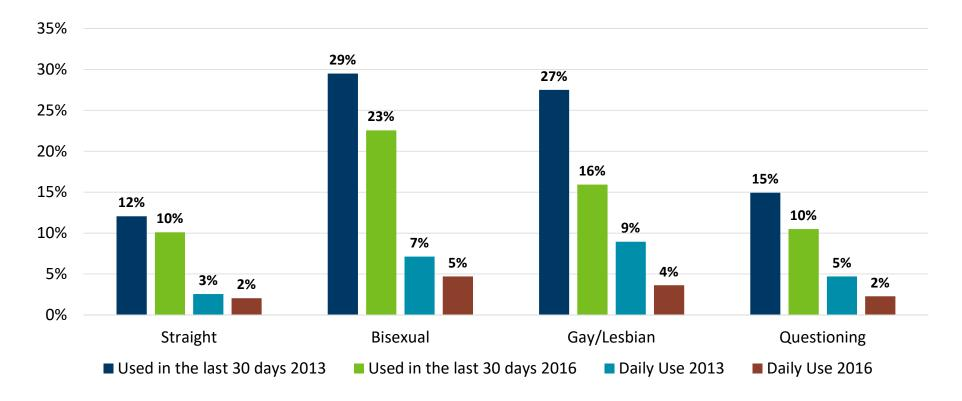
During the past 30 days, on how many days did you have 5 or more drinks in a row, that is, within a couple of hours? (One or more days)



7/26/2019

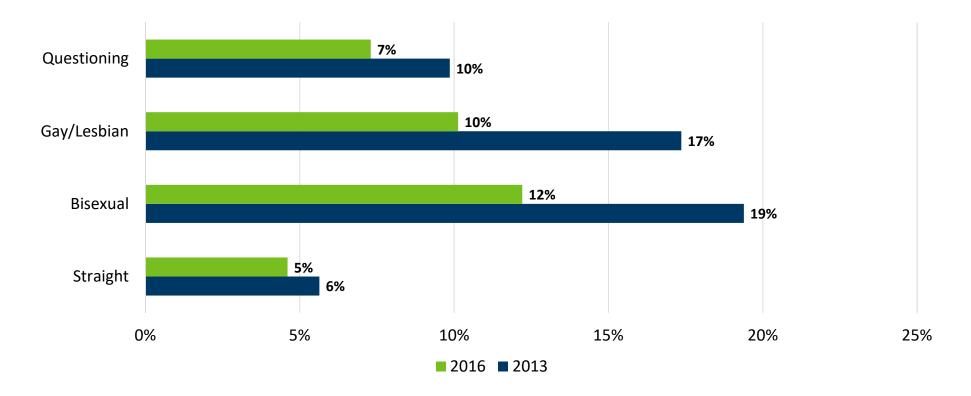
Opportunity Conference 2018 | health.state.mn.us/divs/chs

During the last 30 days, on how many days did you use marijuana or hashish? (One or more times)



7/26/2019

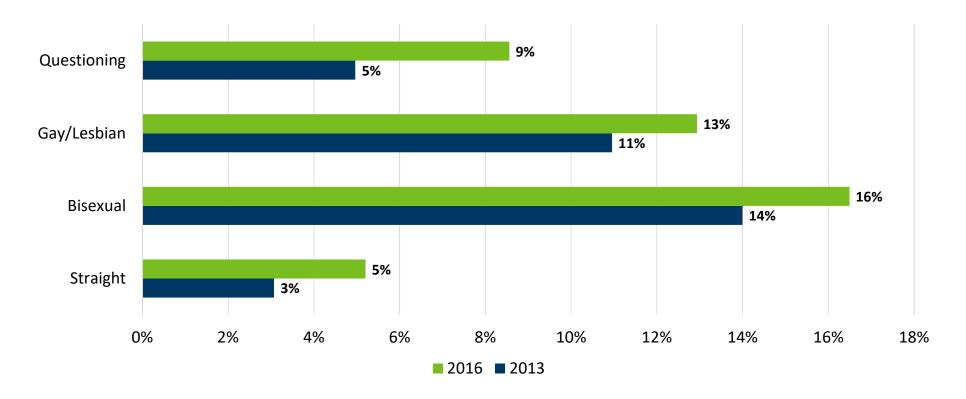
During the last 30 days, on how many days did you use prescription drugs not prescribed for you? (One or more days)



7/26/2019

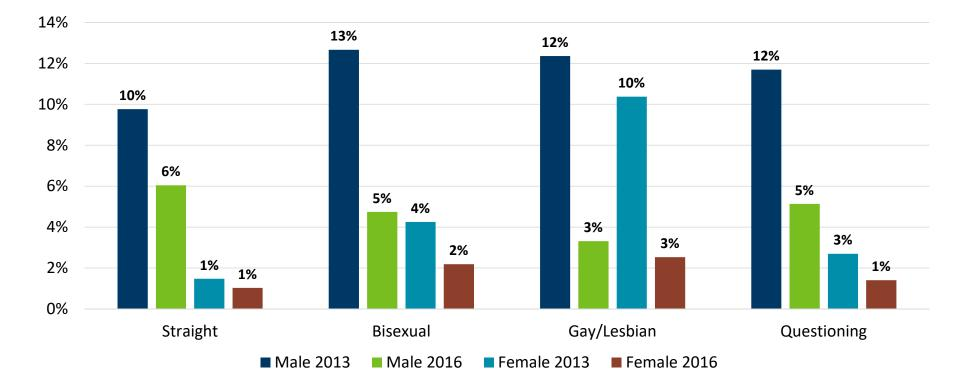
Opportunity Conference 2018 | health.state.mn.us/divs/chs

During the last 12 months, have you used any "other drugs" such as cocaine and crack, heroin, prescription drugs, stimulants, methamphetamine, MDMA (ecstasy), or LSD (acid)/ PCP, sniffing glue/breathing gases or contents of spray cans. (Yes)



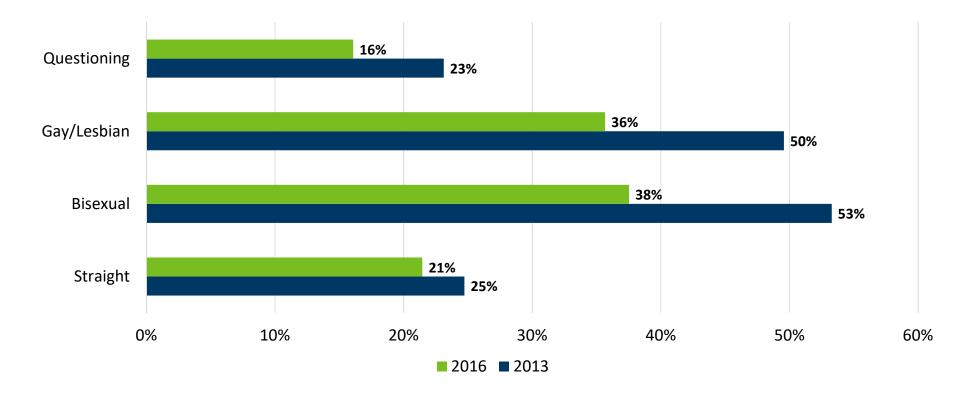
Opportunity Conference 2018 | health.state.mn.us/divs/chs

During the last 30 days, on how many days did you use chewing tobacco, snuff or dip? (One or more days)



7/26/2019

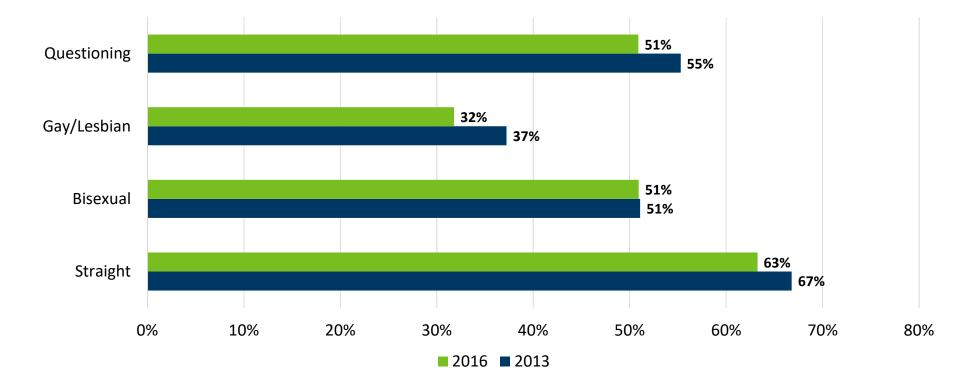
Have you ever had sexual intercourse ('had sex')? (Yes)



7/26/2019

Opportunity Conference 2018 | health.state.mn.us/divs/chs

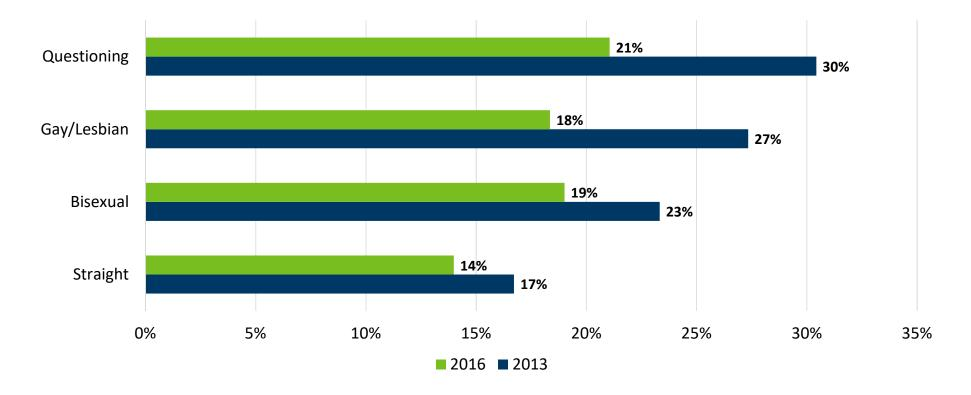
The LAST time you had sexual intercourse, did you or your partner use a condom? (Yes)



7/26/2019

Opportunity Conference 2018 | health.state.mn.us/divs/chs

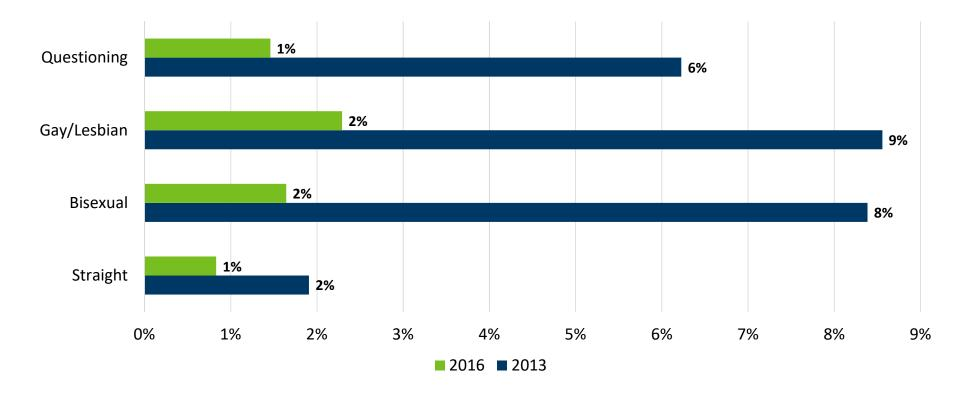
Did you drink alcohol or use drugs before you had sexual intercourse the LAST time? (Yes)



7/26/2019

Opportunity Conference 2018 | health.state.mn.us/divs/chs

How many times have you been pregnant or gotten someone pregnant? (One or more times/Not sure)



7/26/2019

Opportunity Conference 2018 | health.state.mn.us/divs/chs



- Mental Health
 - LGBQ youth continue to report high rates of mental health problems
 - Especially long-term mental health
 - Treatment for mental health and alcohol is a difficult measure to interpret
- Physical Health
 - LGBQ youth show minimal improvement but still report lower rates of physical wellness than straight students
- Behavior
 - Almost across the board, LGBQ youth exhibit declining rates of risky behavior

7/26/2019



- By many measures, the environmental conditions of LGBQ youth are "improving"
 - These conditions are not reflected in their mental and physical health
 - They still trail the environmental experiences of straight students
- Many of the same recommendations found in *Invisible Youth* still apply
- We can, and <u>WILL</u>, work together to make the future a better place for LGBTQ youth, and all youth, in Minnesota

"All young people, regardless of sexual orientation or identity, deserve a safe and supportive environment in which to achieve their full potential."

- Harvey Milk

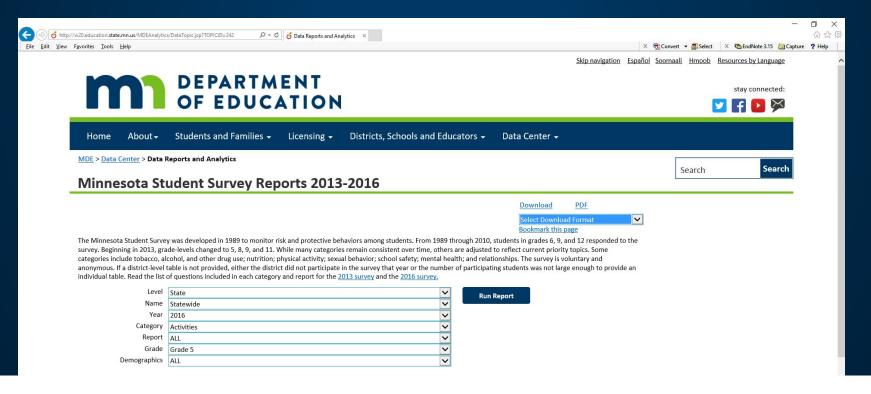
7/26/2019

Resources for more MSS information

- Department of Education
 - <u>www.education.state.mn.us</u>
- Department of Health
 - www.health.state.mn.us/divs/chs/mss/
- Department of Human Services
 - www.dhs.state.mn.us/mss
- Department of Public Safety
 - www.dps.mn.gov/divisions/ojp

Department of Education Data Analytics Page

- Allows for basic analysis by basic descriptors
- Provides results (only %'s) by one grade at a time



Questions & Discussion



Thank you!

Daniel Fernandez-Baca

dan.fernandez-baca@state.mn.us 651-201-5954 (office) | 651-335-1821 (mobile)

7/26/2019