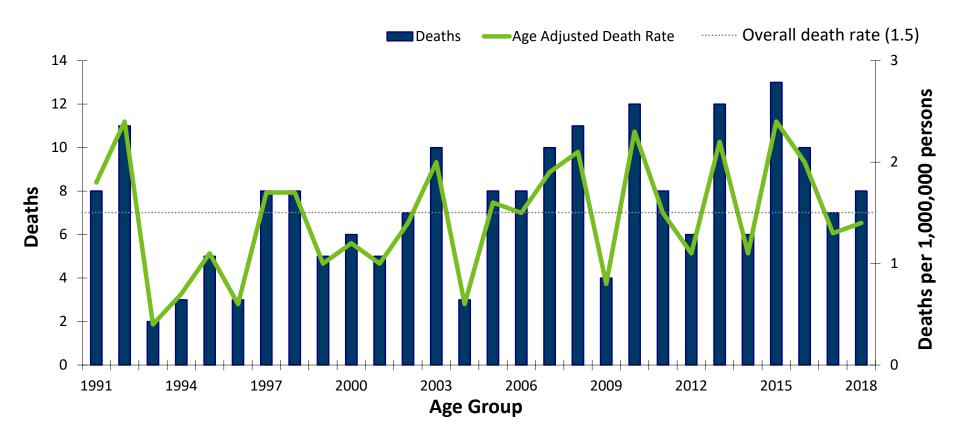


Creutzfeldt-Jakob Disease Deaths and Age-Adjusted Death Rate, Minnesota, 1991-2018*

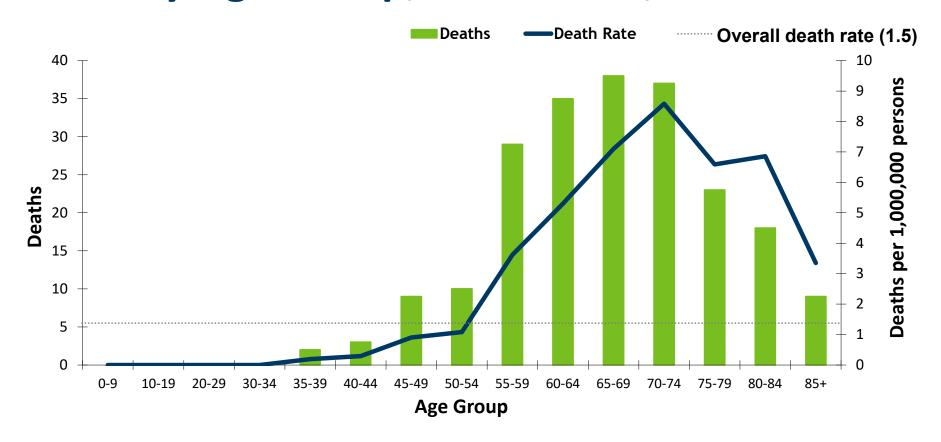


* Based on death certificate data, reports from National Prion Disease Pathology Surveillance Center and other healthcare providers; Minnesota population based on estimates made by the National Center for Health Statistics (NCHS)





Creutzfeldt-Jakob Disease Deaths and Death Rate by Age Group, Minnesota, 1996-2018*



* Based on death certificate data, reports from National Prion Disease Pathology Surveillance Center and other healthcare providers; Minnesota population based on estimates made by the National Center for Health Statistics (NCHS)





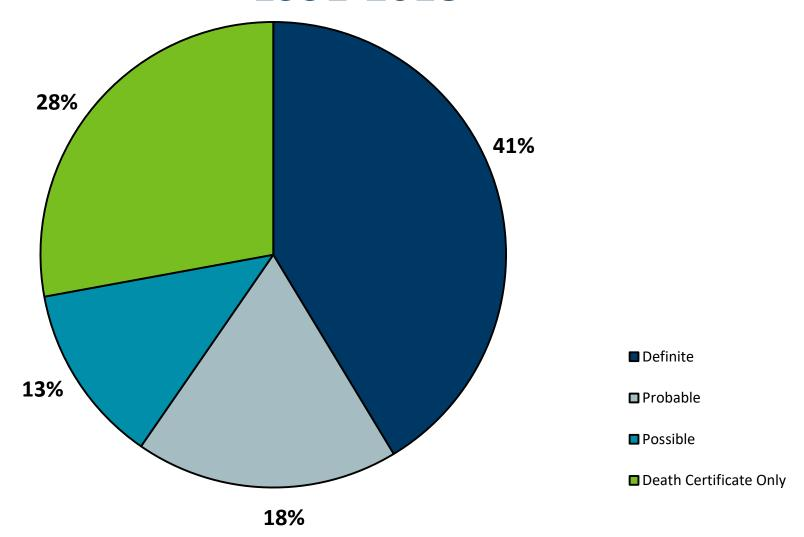
Creutzfeldt-Jakob Disease in Minnesota, 1991-2018

	Mean	Median	Range
Age at Onset (n=104) (years)	65	66	34-88
Age at Death (n=215) (years)	66	67	35-96
Survival Time (n=99) (mos.)	7	4	0-69





Classification of CJD Cases, Minnesota, 1991-2018







Types of Human Prion Diseases, Minnesota, 1996-2018

