STAY SAFE

Minnesota Department of Health WEEKLY COVID-19 REPORT 5/28/2020

Minnesota Department of Health | health.mn.gov

This MDH Weekly COVID-19 Report presents data in an easy to interpret way and enhances the information provided in the daily <u>Situation Update for COVID-19</u> web page with trends and situational insights as well as trends over time.

- Minnesota Situation Update for Coronavirus Disease 2019 (COVID-19) (https://www.health.state.mn.us/diseases/coronavirus/situation.html) Updated daily at 11 a.m.
- Coronavirus Disease 2019 (COVID-19) Cases in the U.S (https://www.cdc.gov/coronavirus/2019-ncov/cases-updates/cases-in-us.html)
- Neighboring states' COVID-19 information:
 - Wisconsin: <u>Outbreaks in Wisconsin (https://www.dhs.wisconsin.gov/outbreaks/index.htm)</u>
 - Iowa: Novel Coronavirus (COVID-19) (https://idph.iowa.gov/Emerging-Health-Issues/Novel-Coronavirus)
 - North Dakota: <u>Coronavirus Cases (https://www.health.nd.gov/diseases-conditions/coronavirus/north-dakota-coronavirus-cases)</u>
 - South Dakota: <u>Novel Coronavirus Updates and Information (https://doh.sd.gov/news/Coronavirus.aspx)</u>

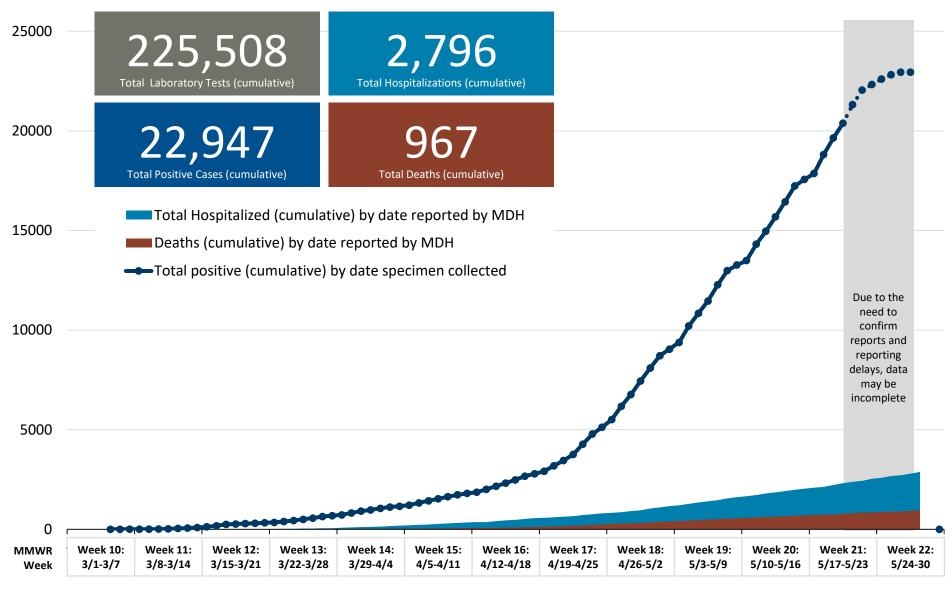
About Minnesota COVID-19 Data

- Many people with COVID-19 are not tested, so the laboratoryconfirmed cases in this report represent only a fraction of the total number of people in Minnesota who have had COVID-19. Data is for cases that were tested and returned positive.
- All data is preliminary and may change as cases are investigated.
 - Many data points are collected during case interviews. Data presented below is for all cases, regardless of interview status.
 Data for cases pending interview may be listed as "unknown/missing".
- Numbers listed as cumulative total are cumulative since Jan. 20, 2020.



Minnesota Department of Health | health.mn.gov

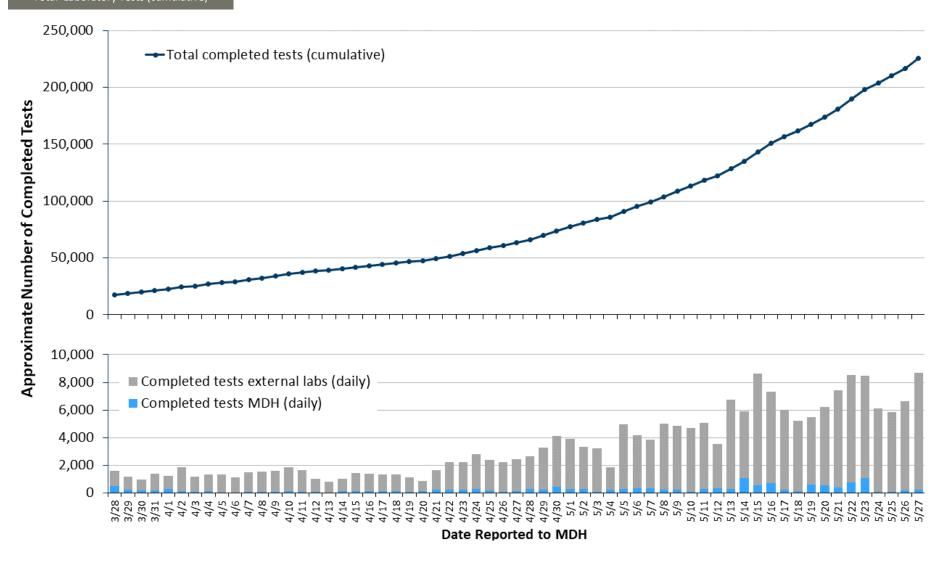
COVID-19 Overview Summary



Detailed data for this chart is outlined in the following pages. Tables of data are provided in the Minnesota Situation Update for Coronavirus Disease 2019 (COVID-19) (https://www.health.state.mn.us/diseases/coronavirus/situation.html)

Laboratory Tests for COVID-19

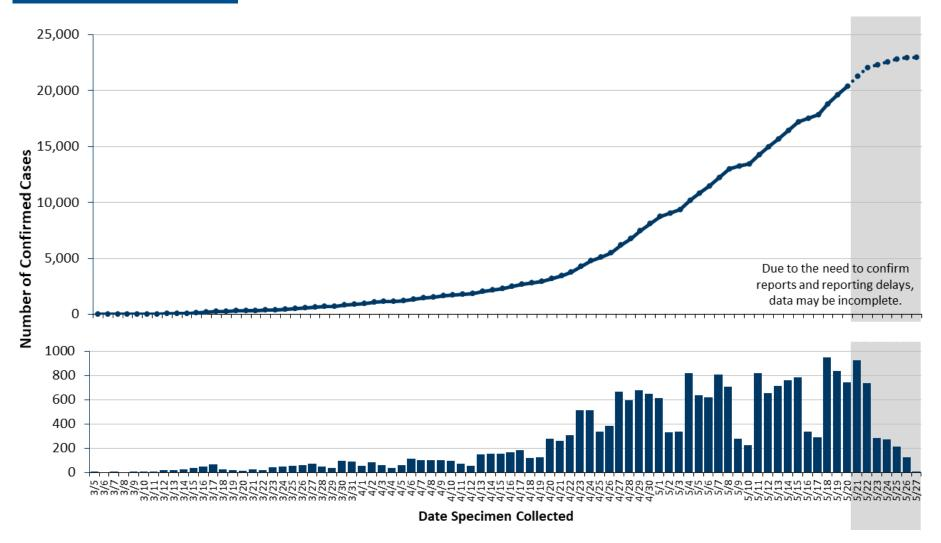
225,208 Total Laboratory Tests (cumulative)



Up to date data for this chart is provided in the Minnesota Situation Update for Coronavirus Disease 2019 (COVID-19) (https://www.health.state.mn.us/diseases/coronavirus/situation.html)

Positive COVID-19 Cases

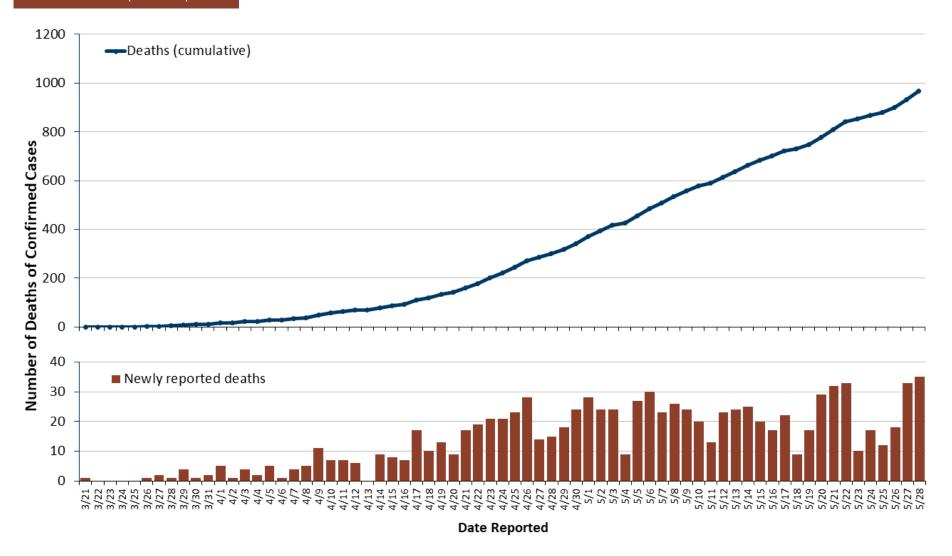




Up to date data for this chart is provided in the Minnesota Situation Update for Coronavirus Disease 2019 (COVID-19) (https://www.health.state.mn.us/diseases/coronavirus/situation.html)

COVID-19 Deaths

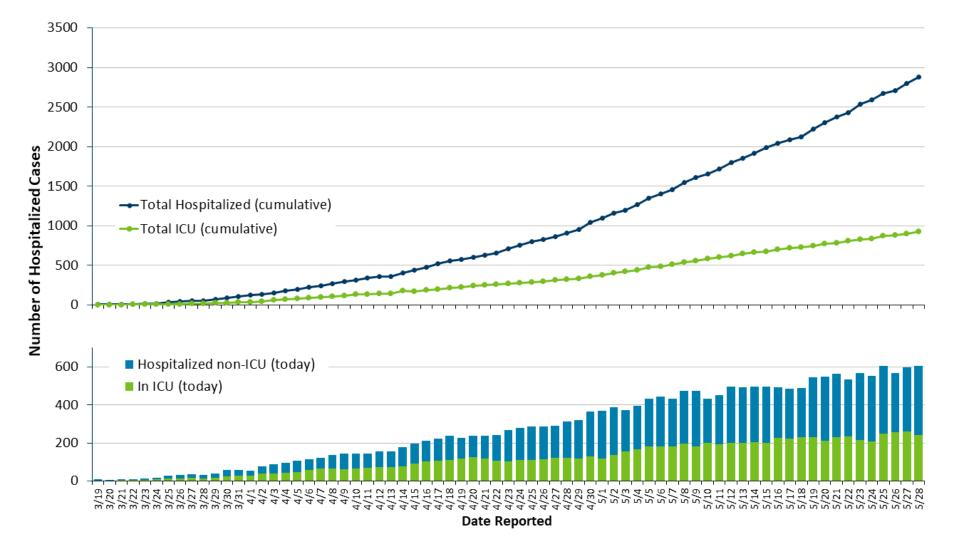
967 Total Deaths (cumulative)



Up to date data for this chart is provided in the Minnesota Situation Update for Coronavirus Disease 2019 (COVID-19) (https://www.health.state.mn.us/diseases/coronavirus/situation.html) Minnesota Department of Health Weekly COVID-19 Report: Updated 5/28/2020 with data current as of 4 p.m. the previous day.

Hospitalizations for COVID-19



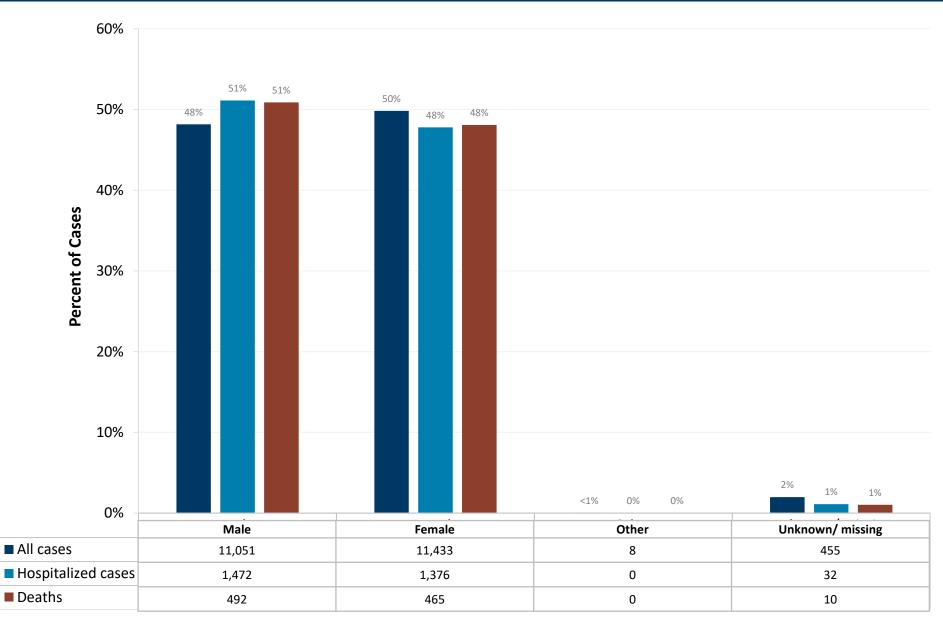


Up to date data for this chart is provided in the Minnesota Situation Update for Coronavirus Disease 2019 (COVID-19) (https://www.health.state.mn.us/diseases/coronavirus/situation.html) Minnesota Department of Health Weekly COVID-19 Report: Updated 5/28/2020 with data current as of 4 p.m. the previous day.

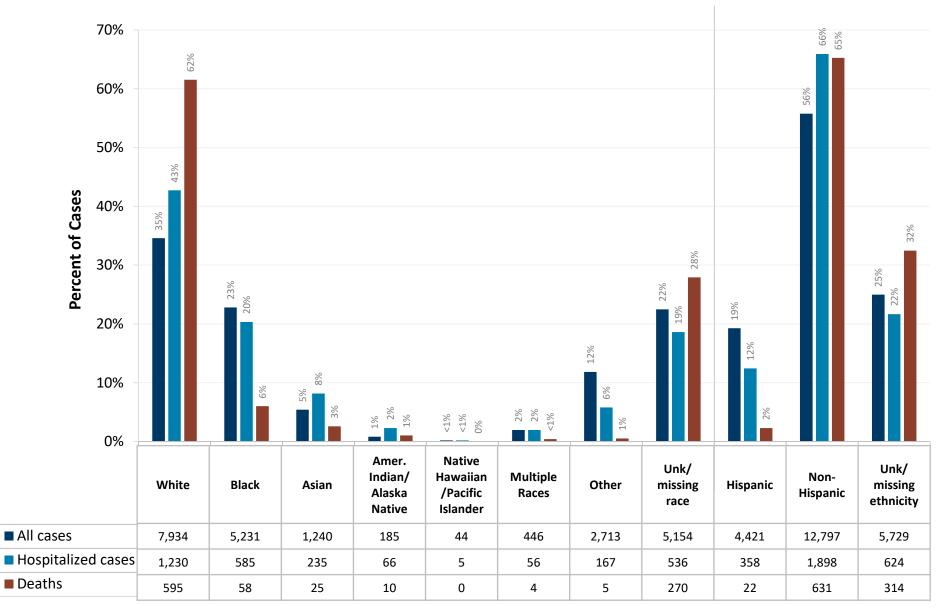
Demographics: Age



Demographics: Gender

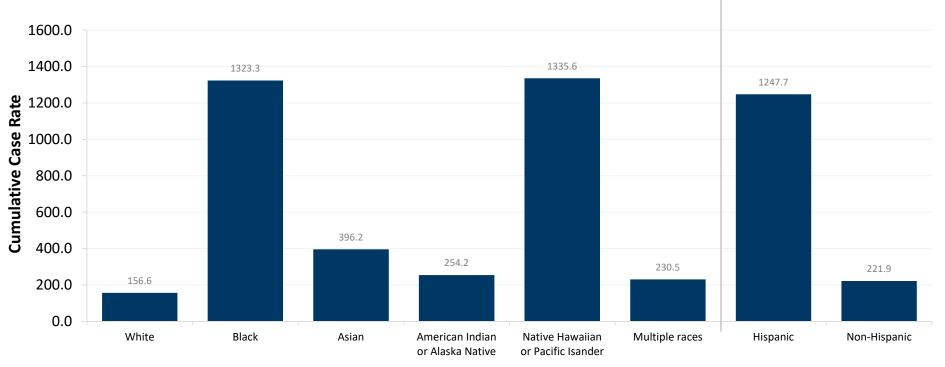


Demographics: Race & Ethnicity



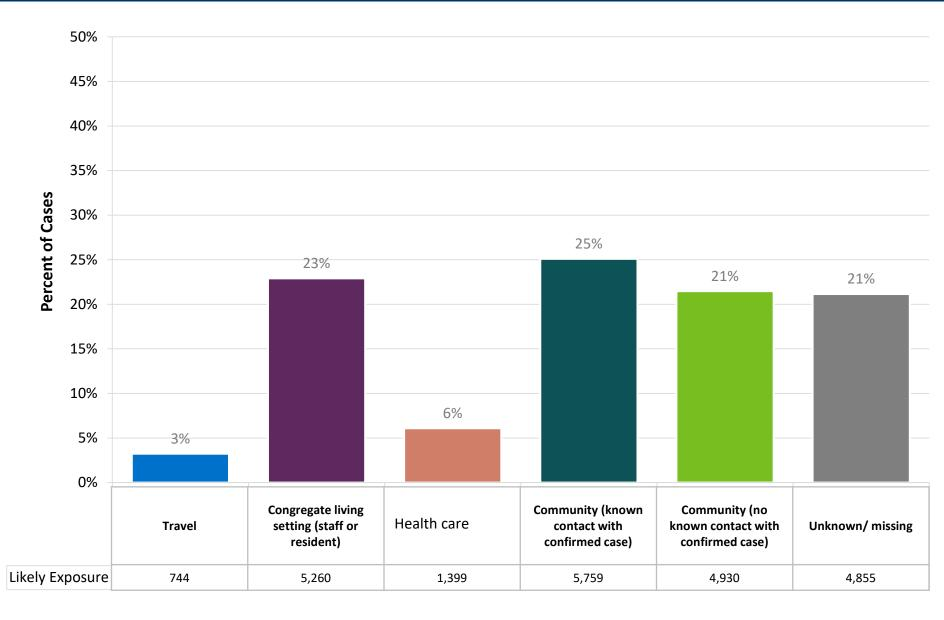
Race & Ethnicity by Population

Cumulative case rate is the number of cases by race or ethnicity per 100,000 people in Minnesota.

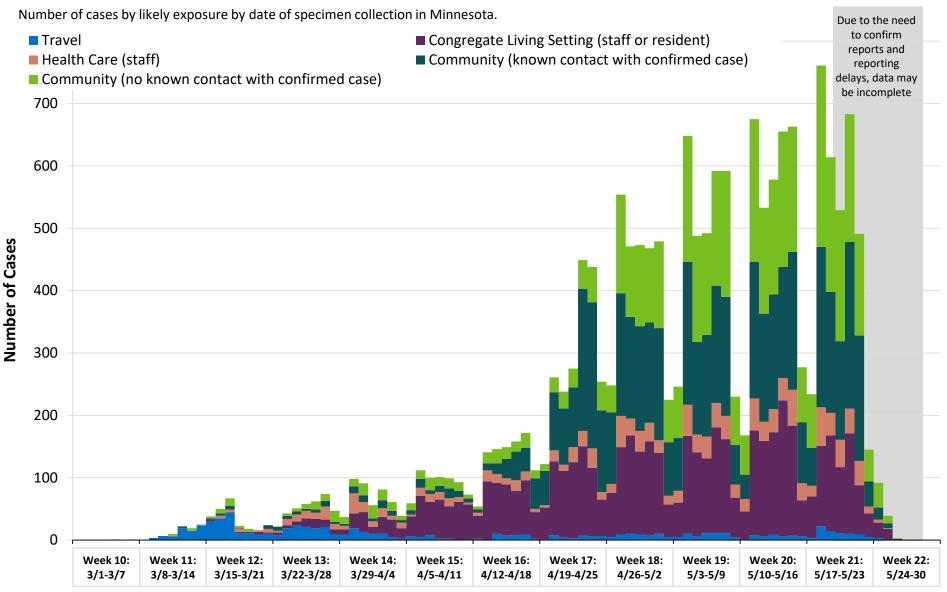


Race/Ethnicity	Minnesota Population (2018)	Percent of Population	Cumulative Case Rate
White	4,629,375	83%	156.6
Black	367,653	7%	1323.3
Asian	273,126	5%	396.2
American Indian or Alaska Native	60,983	1%	254.2
Native Hawaiian or Pacific Islander	2,396	<1%	1335.6
Multiple races	174,832	3%	230.5
Hispanic	308,013	5%	1247.7
Non-Hispanic	5,303,166	95%	221.9

Likely Exposure

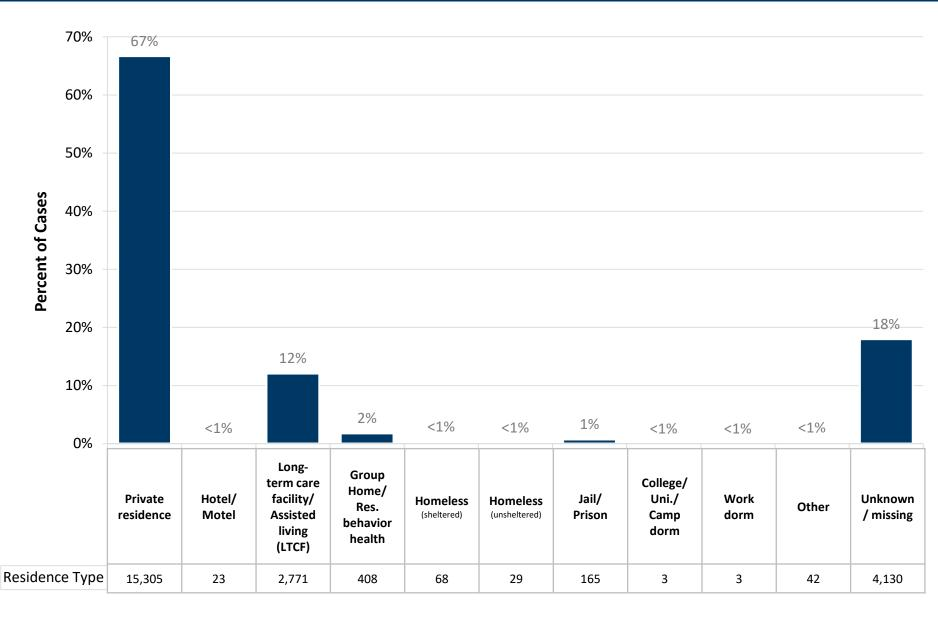


Number Cases by Likely Exposure and Date

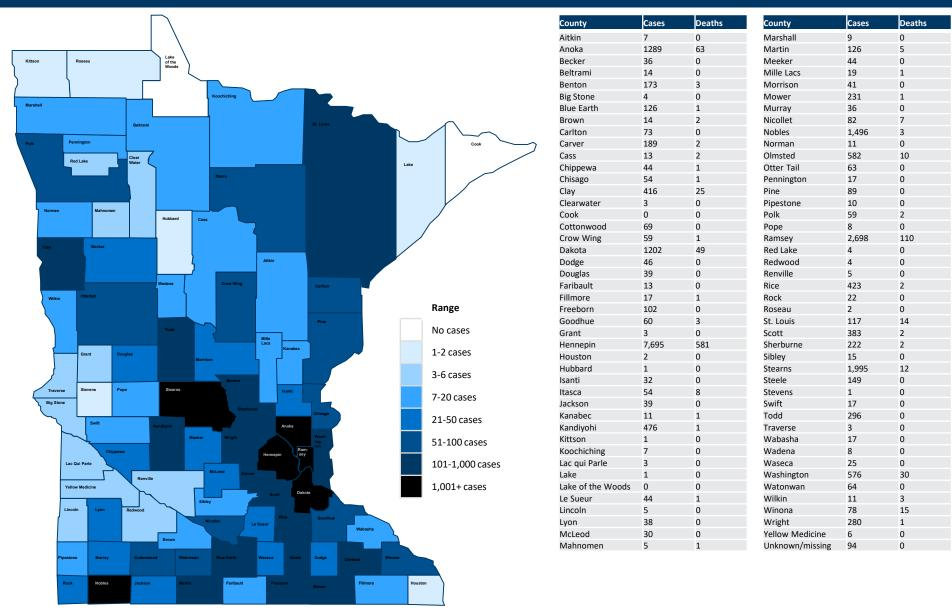


Date of Specimen Collection

Residence Type



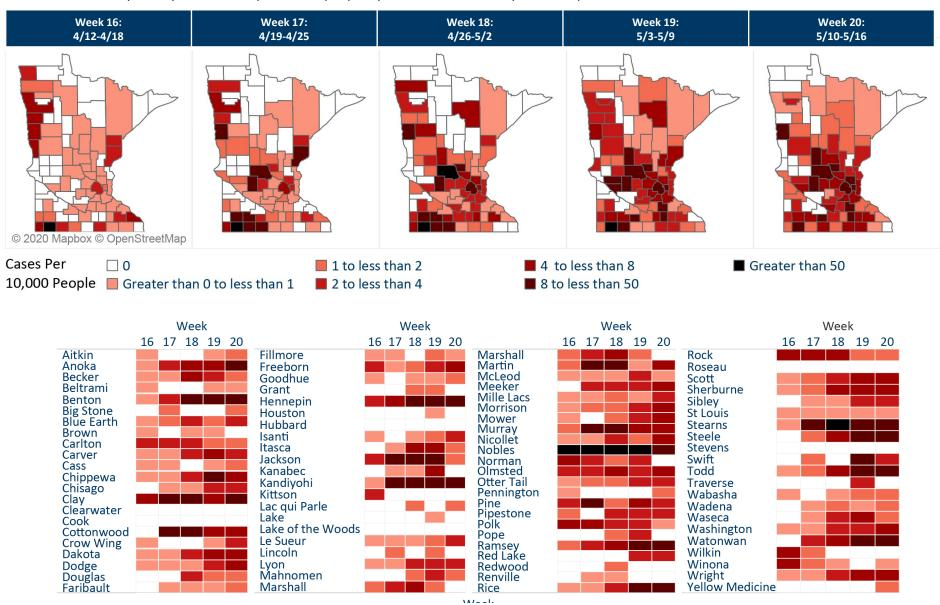
Cases by County of Residence



Up to date data for this chart is provided in the Minnesota Situation Update for Coronavirus Disease 2019 (COVID-19) (https://www.health.state.mn.us/diseases/coronavirus/situation.html) Minnesota Department of Health Weekly COVID-19 Report: Updated 5/28/2020 with data current as of 4 p.m. the previous day.

Number of Cases by County of Residence and Population

Number of cases by county of residence per 10,000 people by week in Minnesota by week of specimen collection.



Occupational Related Cases: Health Care

This data is for all cases with an occupation as health care staff. Not all health care workers have a likely exposure as health care staff.



