# Weekly Influenza & Respiratory Illness Activity Report

A summary of influenza surveillance indicators prepared by the Division of Infectious Disease Epidemiology Prevention & Control

### Summary of the 2016-17 Influenza Season

Summary of the 2016-17 Season

- 3,695 people were hospitalized with laboratory confirmed influenza
- 2 pediatric influenza-related deaths were confirmed
- 182 outbreaks of influenza in long-term care facilities were reported
- 391 outbreaks of ILI in schools were reported

Minnesota Influenza Surveillance Website: <u>http://www.health.state.mn.us/diseases/flu/stats/</u> Weekly U.S. Influenza Surveillance Report: <u>http://www.cdc.gov/flu/weekly/</u> Warld Health Organization (MUO) Surveillance:

World Health Organization (WHO) Surveillance:

http://www.who.int/influenza/surveillance\_monitoring/updates/en/

Neighboring states' influenza information:

 Iowa
 http://www.idph.state.ia.us/IdphArchive/Archive.aspx?channel=FluReports

 Wisconsin
 http://www.dhs.wisconsin.gov/communicable/influenza/surveillance.htm

North Dakota http://www.ndflu.com/default.aspx

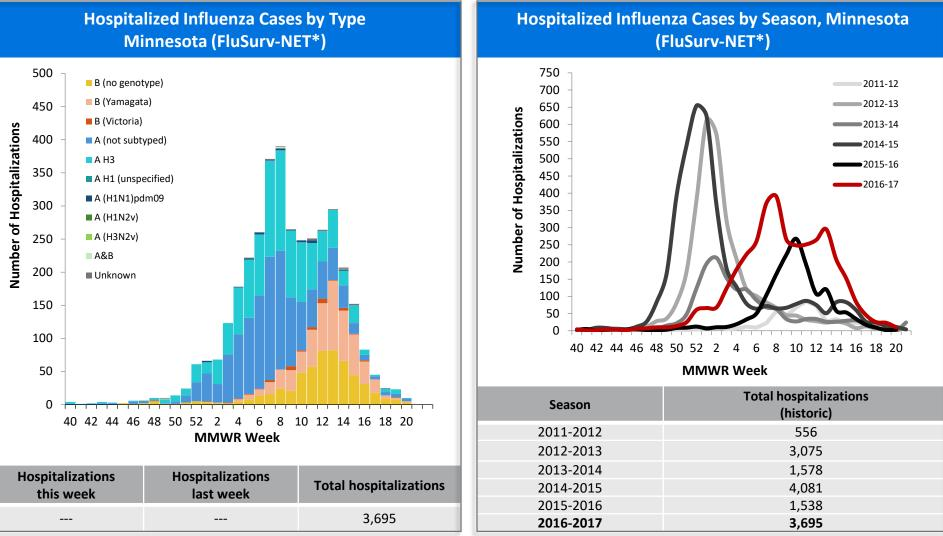
South Dakota http://doh.sd.gov/diseases/infectious/flu/

### MDH Minnesota Department *of* Health

Minnesota Department of Health 651-201-5414 or 1-877-676-5414 www.health.state.mn.us

## Hospitalized Influenza Surveillance

Hospitalized influenza cases are based on disease reports of laboratory-positive influenza (via DFA, IFA, viral culture, EIA, rapid test, paired serological tests or RT-PCR) and specimens from hospitalized patients with acute respiratory illness submitted to MDH-PHL by hospitals and laboratories.

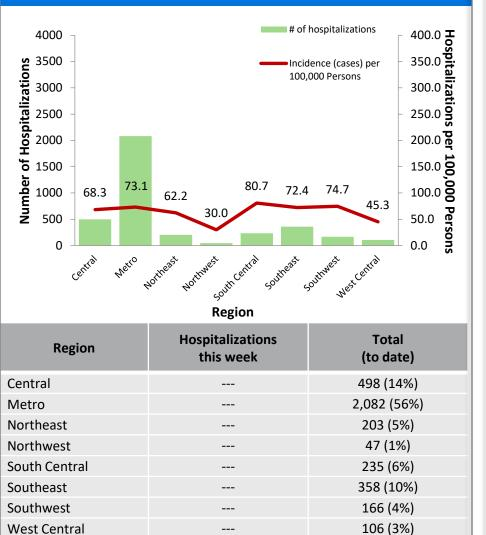


\*Influenza Surveillance Network

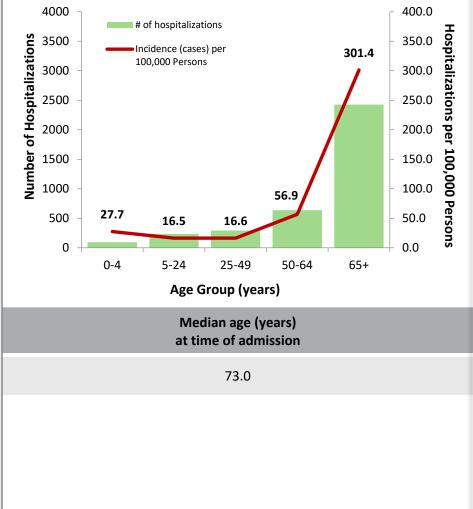
Minnesota Department of Health Weekly Influenza & Respiratory Summary Report of the 2016-17 Influenza Season

#### Hospitalized Influenza Surveillance (continued)

Number of Influenza Hospitalizations and Incidence by Region, Minnesota October 2, 2016 – May 20, 2017



#### Number of Influenza Hospitalizations and Incidence by Age, Minnesota October 2, 2016 – May 20, 2017



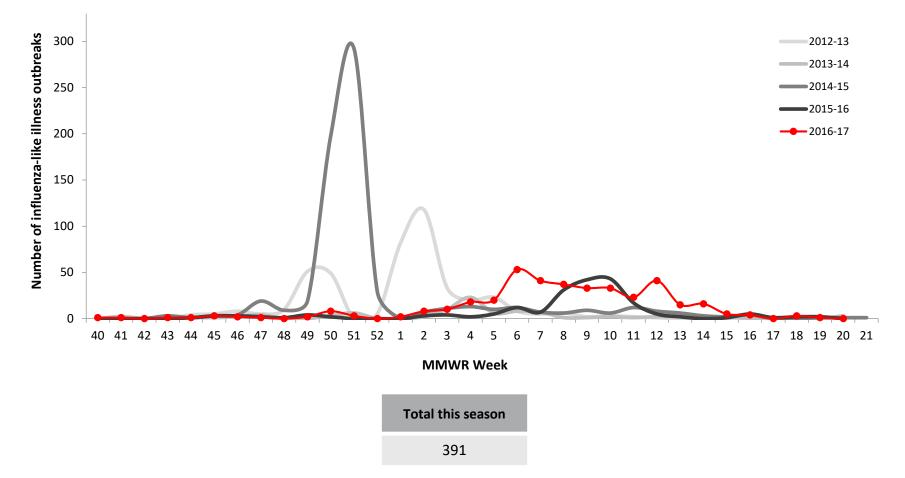
Minnesota Department of Health Weekly Influenza & Respiratory Summary Report of the 2016-17 Influenza Season

### Respiratory Disease Outbreak Surveillance

#### School Outbreaks

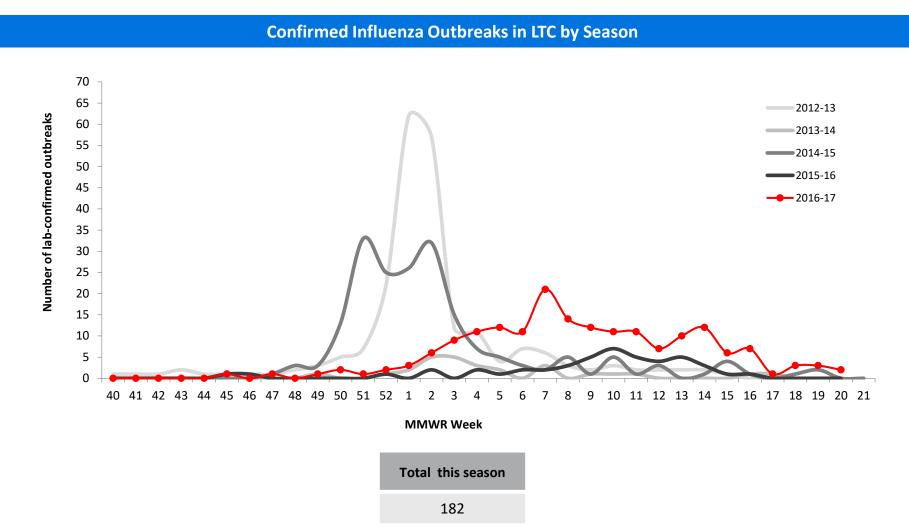
K-12 schools report an outbreak of influenza-like illness (ILI) when the number of students absent with ILI reaches 5% of total enrollment or three or more students with ILI are absent from the same elementary classroom.





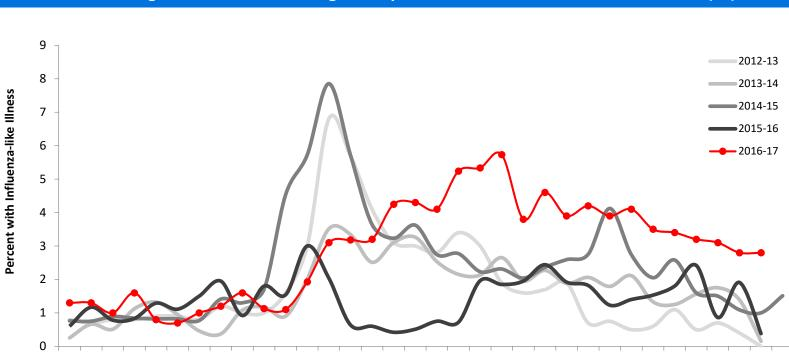
#### Long-Term Care (LTC) Outbreaks

LTC facilities report to MDH when they suspect an outbreak of influenza in their facility. Laboratory-confirmed outbreaks are reported here.



## Sentinel Provider Surveillance (Outpatients)

MDH collaborates with healthcare providers who report the total number of patients seen and the total number of those patients presenting to outpatient clinics with influenza-like illness.



Percentage of Persons Presenting to Outpatient Clinics with Influenza-Like Illness (ILI)

MMWR Week

9 10

Peak % of outpatients with ILI 5.73%

40 41

42 43

44 45 46 47 48 49 50 51 52

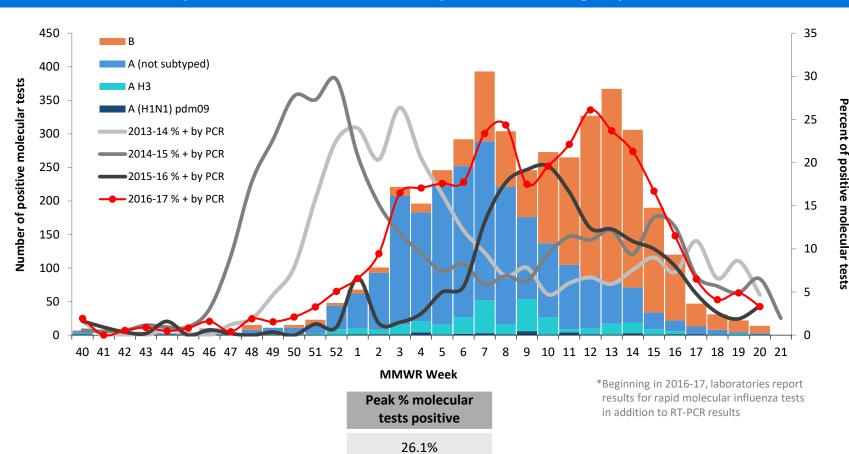
11 12 13 14 15 16 17 18 19 20 21

\*Indicates current week-data may be

delayed by 1 or more weeks

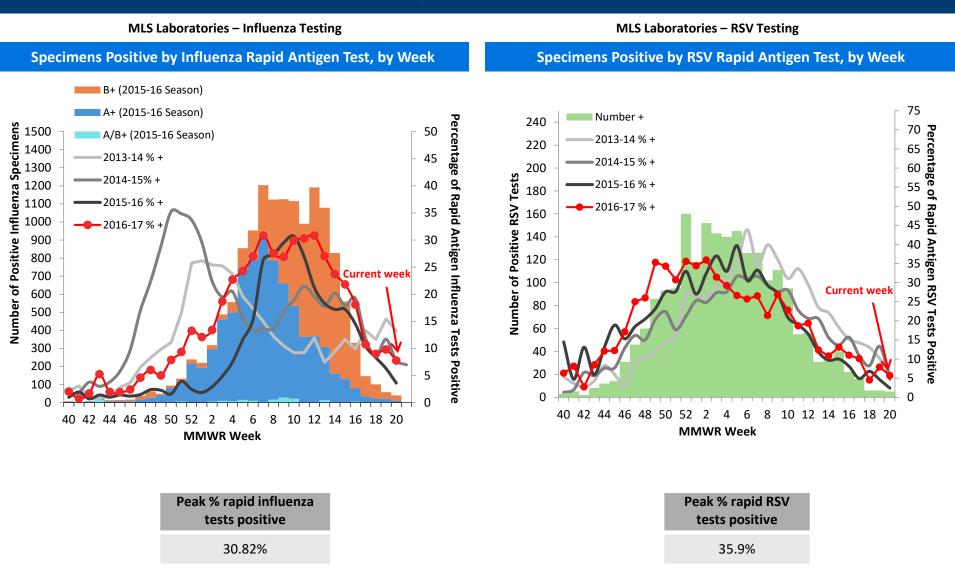
### Laboratory Surveillance

The MN Lab System (MLS) Laboratory Influenza Surveillance Program is made up of more than 310 clinic- and hospital-based laboratories, voluntarily submitting testing data weekly. These laboratories perform rapid testing for influenza and Respiratory Syncytial Virus (RSV). Significantly fewer labs perform PCR testing for influenza and three also perform PCR testing for other respiratory viruses. MDH-PHL provides further characterization of submitted influenza isolates to determine the hemagglutinin serotype to indicate vaccine coverage. Tracking the laboratory results assists healthcare providers with patient diagnosis of influenza-like illness and provides an indicator of the progression of the influenza season as well as prevalence of disease in the community.



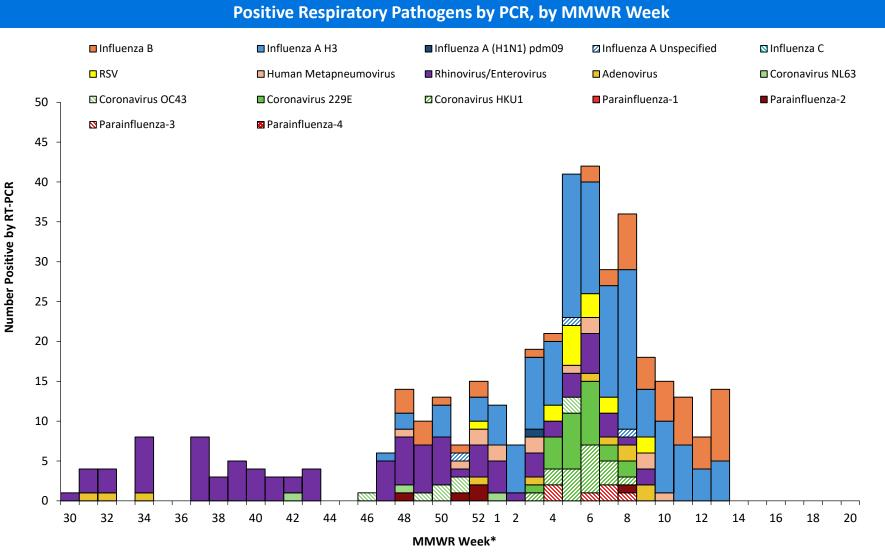


#### Laboratory Surveillance (continued)



#### Laboratory Surveillance (continued)

#### Minnesota Influenza Incidence Surveillance Project (MIISP)



\*Indicates current week-data may be delayed by 2 or more weeks

#### National Influenza Surveillance (CDC): <u>http://www.cdc.gov/flu/weekly/</u>

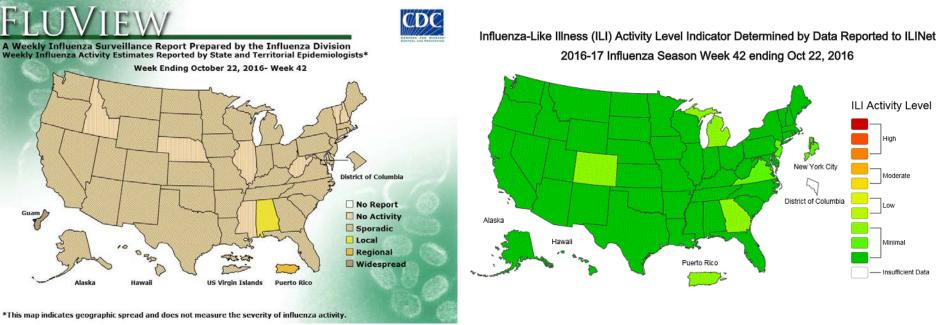
Viral Surveillance: The most frequently identified influenza virus type reported by public health laboratories during week 42 was influenza A. The percentage of respiratory specimens testing positive for influenza in clinical laboratories was low.

Pneumonia and Influenza Mortality: The proportion of deaths attributed to pneumonia and influenza (P&I) was below the system-specific epidemic threshold in the National Center for Health Statistics (NCHS) Mortality Surveillance System.

Influenza-associated Pediatric Deaths: No influenza-associated pediatric deaths were reported.

**Outpatient Illness Surveillance:** The proportion of outpatient visits for influenza-like illness (ILI) was 1.3%, which is below the national baseline of 2.2%. All 10 regions reported ILI below region-specific baseline levels. New York City, Puerto Rico, and all 50 states experienced minimal ILI activity and the District of Columbia had insufficient data.

Geographic Spread of Influenza: The geographic spread of influenza in Guam was reported as widespread; Puerto Rico reported regional activity; one state reported local activity; the District of Columbia, the U.S. Virgin Islands and 41 states reported sporadic activity; and eight states reported no activity.



Minnesota Department of Health Weekly Influenza & Respiratory Summary Report of the 2016-17 Influenza Season